

**NOTICE OF THE 2024 ANNUAL GENERAL MEETING AND PROXY STATEMENT** 









**REALISING VALUE FOR 30 YEARS** 

## Message from our Chairman

#### To My Fellow Shareholders,

On behalf of the Board of Directors and the Enstar team, thank you for your investment and the confidence you've shown in our Company.



In 2023, Enstar celebrated its 30-year anniversary and history of success. Our annual shareholder meeting is an opportunity to reflect on where we are today, and to look toward a future of innovation and sustainable growth with the valued input of our shareholders. We'll hold this year's meeting virtually on Thursday, June 6, 2024 at 9:00 a.m. Atlantic time, and as always, we hope you'll join us.

2023 was another solid year in which Enstar delivered strong growth, building shareholder value while further strengthening our position as the leading provider of innovative legacy solutions. We recorded full year net income of \$1.1 billion attributable to ordinary shareholders, delivered a return on equity of 24.2% and book value per share growth of 31.0%.

Enstar continued its positive momentum as a legacy partner of choice in 2023 through the completion of high-quality transactions that support our partners' strategic goals. These included a \$2 billion loss portfolio transfer with our longstanding partner and leading multinational insurer, QBE, and a bespoke transaction with American International Group (AIG) in November. We also continue to be good stewards of capital, returning \$532 million to investors through accretive share repurchases in 2023, while maintaining a strong capital and liquidity position to support future transactions. This was validated in March 2024 by the global rating agency, Standard & Poor's, with the issuance of an 'A' Insurer Financial Strength Rating to our primary reinsurance subsidiary, Cavello Bay.

The Board made several important executive changes in 2023. I'm pleased that Orla Gregory accepted her appointment as President of Enstar in March 2023, after serving for several years as our Group Chief Financial and Chief Operating Officer. Also in March 2023, Matthew Kirk was promoted from his role as Group Treasurer to Group Chief Financial Officer, and Paul Brockman, who has been with Enstar since 2012, was appointed Group Chief Operating Officer.

With every year, our environmental, social, and governance (ESG) principles become more integrated into our business, and the Board has been encouraged by the progress Enstar continues to make on this front. In 2023, we appointed a Head of ESG, took practical steps to reduce our operational CO2 emissions, adopted new ESG reporting standards, and worked with suppliers, including third-party investment managers, in alignment with our own ESG framework. Our Annual ESG Report presents in detail these and other ESG actions and plans.

During 2023 and early 2024, I was joined by Rick Becker, Chair of the Board's Human Resources and Compensation Committee, in dialogue with shareholders. We met with holders of approximately 23% of our institutionally held shares. We discussed the Board's composition and our oversight of the Company's progress of its ESG strategy. In response to the results of our 2023 "Say on Pay" vote, our dialogue also focused on Board and Committee oversight of Enstar's executive compensation practices and disclosures. The feedback we heard from shareholders during these conversations is described in greater detail in the section herein entitled "Results of Shareholder Vote on Compensation and Shareholder Engagement." I greatly appreciate the time taken by our investors to provide the Board with valuable insight on how they believe our Company can improve, and I look forward to our continued dialogue.

I'm inspired by what we've accomplished and excited about the promise of our future. I encourage you to vote as soon as possible, and I thank you for your continued support of Enstar.

Sincerely.

Robert J. Campbell Chairman of the Board

## Notice of 2024 Annual General Meeting of Shareholders

You are cordially invited to attend the Annual General Meeting of shareholders of Enstar Group Limited (the "Company"), on Thursday, June 6, 2024, at 9:00 a.m., Atlantic time (8:00 a.m. Eastern time). The annual general meeting of shareholders will be held as a virtual meeting only over live webcast, accessible at the following website address: www.virtualshareholdermeeting.com/ESGR2024.

So long as you were a holder of record of the Company's voting ordinary shares as of the close of business on April 8, 2024, you or your proxy holder can attend, submit your questions, and vote your shares electronically at the annual general meeting by visiting the meeting website address and using your control number included in the proxy materials. During the meeting, you will be able to ask questions and will have the opportunity to vote to the same extent as you would at an in-person meeting of shareholders.

To ensure that your vote is counted at the meeting, please vote as promptly as possible. Submitting your proxy now will not prevent you from voting your shares at the meeting if you desire to do so, as your vote by proxy is revocable at your option in the manner described in the proxy statement.

By Order of the Board of Directors,

**Audrey B. Taranto** 

General Counsel and Corporate Secretary

Hamilton, Bermuda April 26, 2024

Important Notice Regarding the Availability of Proxy Materials for the Annual General Meeting of Shareholders to be held on June 6, 2024. This notice of meeting, the proxy statement, the proxy card and the annual report to shareholders for the year ended December 31, 2023 are available electronically at www.proxyvote.com/ESGR.



#### **Time and Date**

9:00 a.m. Atlantic time (8:00 a.m. Eastern time), on Thursday, June 6, 2024



#### **Meeting Website Address**

www.virtualshareholdermeeting.com/ESGR2024



#### **Items of Business**

- To vote on a proposal to elect twelve directors nominated by our Board to hold office until 2025
- To hold an advisory vote to approve executive compensation
- To ratify the appointment of PricewaterhouseCoopers LLP as our independent registered public accounting firm for 2024 and to authorize the Board, acting through the Audit Committee, to approve the fees for the independent registered public accounting firm



#### **Record Date**

Only holders of record of the Company's voting ordinary shares at the close of business on April 8, 2024 are entitled to notice of and to vote at our Annual General Meeting of shareholders, or any adjournments or postponements thereof

## **Table of Contents**

Proxy Statement Summary	İ
Annual General Meeting of Shareholders Information	
2023 Business Highlights	i
Executive Compensation	ii
Key Compensation Decisions for 2023 Performance Year	iv
Our Board of Directors	١
Corporate Governance Highlights	٧
Voting Matters and Vote Recommendations	vi
Corporate Governance	1
Proposal No. 1 – Election of Directors	2
Board Composition and Refreshment	4
Our Director Nominees	7
Directorship Arrangements	16
Director Independence	16
Committees of the Board	17
Board and Committee Operations	25
Board Oversight of Risk Management	29
Environmental, Social and Governance Matters	32
Code of Conduct	33
Shareholder Engagement and Communications with our Board	33
Our Executive Officers	35
Director Compensation	38
Executive Compensation	41
Proposal No. 2 – Advisory Vote to Approve Executive Compensation	42
Compensation Discussion and Analysis	43
Executive Compensation Tables	75
Equity Compensation Plan Information	87
Pay Versus Performance	87
CEO Pay Ratio	92
Audit Matters	93
Proposal No. 3 – Ratification of Appointment of Independent Registered Public Accounting Firm	94
Report of the Audit Committee	95
Change of Independent Registered Public Accounting Firm	95
Audit and Non-Audit Fees	96
Certain Relationships and Related-Party Transactions	98
Beneficial Ownership of Certain Holders	99
Certain Relationships and Related Transactions	101
Other Matters	105
Questions and Answers	106
Appendix A - Non-GAAP Financial Measures	A-1

In this proxy statement, the terms "Enstar," "we," "our," and "Company" refer to Enstar Group Limited. Information presented in the proxy statement is based on calendar years. The proxy statement includes website addresses and references to additional materials found on those websites. These websites and materials are not incorporated into the proxy statement by reference.

These materials were first sent or made available to shareholders on April 26, 2024.

#### **Cautionary Statement Regarding Forward-Looking Statements**

This document contains certain forward-looking statements within the meaning of Section 27A of the Securities Act of 1933 and Section 21E of the Securities Exchange Act of 1934 with respect to our financial condition, results of operations, business strategies, ESG objectives, operating efficiencies, competitive positions, growth opportunities, plans and objectives of our management, as well as the markets for our securities and the insurance and reinsurance sectors in general. Statements that include words such as "estimate," "project," "plan," "intend," "expect," "anticipate," "believe," "would," "should," "could," "seek," "may" and similar statements of a future or forward-looking nature identify forward-looking statements for purposes of the federal securities laws or otherwise. Forward-looking statements may appear throughout this proxy statement, including in the Chairman's letter and the Annual Incentive Program section of Compensation Discussion & Analysis. These statements include statements regarding the intent, belief or current expectations of Enstar and its management team. Investors are cautioned that any such forward-looking statements speak only as of the date they are made, are not guarantees of future performance and involve risks and uncertainties, and that actual results may differ materially from those projected in the forward-looking statements as a result of various factors. Important risk factors regarding Enstar can be found under the heading "Risk Factors" in our Annual Report on Form 10-K for the year ended December 31, 2023. Furthermore, Enstar undertakes no obligation to update any written or oral forward-looking statements or publicly announce any updates or revisions to any of the forward-looking statements contained herein, to reflect any change in its expectations with regard thereto or any change in events, conditions, circumstances or assumptions underlying such statements, except as required by law.

# **Proxy Statement Summary**

Annual General Meeting of Shareholders Information	i
2023 Business Highlights	ii
Executive Compensation	iii
Key Compensation Decisions for 2023 Performance Year	iv
Our Board of Directors	٧
Corporate Governance Highlights	vi
Voting Matters and Vote Recommendations	vii

To assist you in reviewing our proxy statement, we have summarized several key topics below. The following description is only a summary and does not contain all of the information that you should consider before voting. For more complete information, you should carefully review the rest of our proxy statement, as well as our Annual Report to Shareholders for the year ended December 31, 2023.

#### ANNUAL GENERAL MEETING OF SHAREHOLDERS INFORMATION



#### **WHEN**

Thursday, June 6, 2024 at 9:00 a.m. Atlantic time (8:00 a.m. Eastern time)



#### WHERE

The Annual General Meeting can be accessed virtually via the Internet by visiting www.virtualshareholdermeeting.com/ESGR2024



**RECORD DATE** 

April 8, 2024



#### **VOTING**

Your vote is very important and we urge you to vote as soon as possible. See Question and Answer No. 11 for voting instructions

#### **2023 BUSINESS HIGHLIGHTS**

Enstar is a multi-faceted insurance group that offers innovative capital release solutions through its network of group companies in Bermuda, the United States, the United Kingdom, Continental Europe, Australia, and other international locations.

In 2023, the Company delivered net income attributable to ordinary shareholders of \$1.1 billion, return on equity of 24.2%, and growth in book value per share growth of 31.0%. This result was driven by total investment return of \$1.3 billion, net investment income of \$647 million, and favorable run-off liability earnings of \$131 million. The Company also achieved strategic and operational successes, completing several significant transactions, including a \$2 billion loss portfolio transfer with longstanding partner QBE and a bespoke transaction with AIG to provide protection on its retained exposure to adverse development on loss reserves following the sale of an operating subsidiary. We also successfully generated and managed excess capital, repurchasing a total \$532 million of shares in 2023 at prices that were value-accretive to shareholders. Select highlights of 2023 included:

\$1.1b

Net earnings attributable to ordinary shareholders for the year ended December 31, 2023, primarily driven by favorable total investment returns \$1.35b

Total investment return for the year ended December 31, 2023 \$131m

Run-off liability earnings for the year ended December 31, 2023

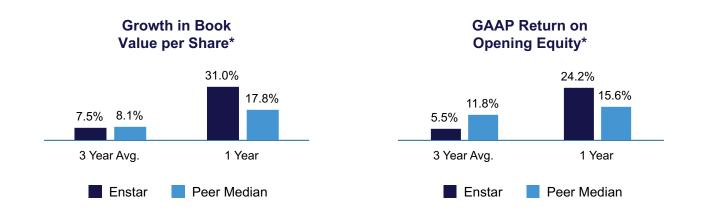
\$37.3b

From inception, Enstar Group has completed or announced transactions to acquire \$37.3b in loss reserves, future policy holder benefits, and defendant and asbestos and environmental liabilities, and has successfully run-off \$23.4b of those liabilities

\$5.5b

Total Enstar shareholders' equity as of December 31, 2023

#### 2023 Performance Versus Peers



<sup>\*</sup>Source: Publicly filed financial information for peer company data. Peer group includes the companies selected as our peers by our Human Resources and Compensation Committee, as described in "Compensation Discussion & Analysis - Peer Group."

#### **EXECUTIVE COMPENSATION**

#### **Our Executive Compensation Philosophy**

We are a growing company operating in an extremely competitive and changing industry. While we consider many factors in our pay decisions, we are guided by the following core principles:

1

#### Pay for Performance

Incentivize performance consistent with clearly defined corporate objectives. A majority of our exeutives' compensation is variable or at-risk and directly linked to Company, function, and individual performance.

3

#### **Competitive Pay Levels**

Competitively compensate our executives. Total compensation is sufficiently competitive with industry peers.

2

#### **Shareholder Alignment**

Align our executives' long-term interests with those of our shareholders. The financial interests of executives are aligned with the long-term interests of our shareholders through stock-based compensation and performance metrics that correlate with long-term shareholder value.

4

#### **Retain and Attract Talent**

Retain and attract qualified executives who are able to contribute to our long-term success. Our short- and long-term incentive awards are designed to attract and retain skilled executives.

#### Results of Say-on-Pay Vote



At last year's annual general meeting held on June 1, 2023, our shareholders approved the compensation of our executive officers with 63% of the total votes cast in favor of the proposal. The Human Resources and Compensation Committee strives for a higher level of shareholder approval, and we increased our engagement efforts to understand shareholder concerns and increase the dialogue between shareholders and committee members. A table outlining shareholder feedback and our responses is set forth in "Executive Compensation - Compensation Discussion & Analysis - Results of Shareholder Vote on Compensation and Shareholder Engagement" beginning on page 45.

#### **KEY COMPENSATION DECISIONS FOR 2023 PERFORMANCE YEAR**

Our Human Resources and Compensation Committee (the "Compensation Committee") made the following key compensation decisions:

#### **Annual Incentive Awards:**

#### Financial Component

- The financial component for all executive officers scored "Above Target" based on the level of achievement of Adjusted Return on Equity.
- Adjusted Return on Equity continues to be the sole financial metric used for annual incentive awards.

## Corporate Component

- The Compensation Committee evaluated the Company's performance against objectives designed to drive our medium to long-term strategic plan to determine an overall corporate component rating.
- The overall corporate component rating was achieved at a "target" level of opportunity.

## Individual Component

- The Compensation Committee evaluated each executive based on a robust set of individual objectives, which take into consideration the Company's goals and operational priorities for the year.
- Individual objectives were achieved largely between "threshold" and "target".

#### **Long-term Incentive Awards:**

#### **CEO**

 No new equity awards granted to our CEO after the terms of his Joint Share Ownership Plan award (the "JSOP Award") were extended in 2022 to ensure he remains incentivized throughout his remaining contract term into 2025.

#### **President**

Our President received a new long-term incentive ("LTI") award consisting of 75% performance share units ("PSUs") and 25% restricted share units ("RSUs") in 2023. This LTI award is intended to serve as the sole LTI award to our P resident for three years.

#### Other NEOs

- Our CFO, CSO, COO and CIO all received annual LTI awards consisting of 70% PSUs and 30% RSUs.
- The CSO, COO and CIO also each received a special cliff-vesting RSU award during 2023 in recognition of their achievements and in exchange for, in the case of our CSO and COO, an extension of the vesting term to an outstanding RSU award.

#### **OUR BOARD OF DIRECTORS**

The following describes our current Board composition and current committee assignments of each of our directors with ages, tenures and other public company directorships calculated as of April 26, 2024.

		Director		Other Public		Committee Membership					
Name	Primary Occupation	Since	Age		Independent	AC	нс	NC	RC	IC	EC
Non-Management Director	s										
B. Frederick Becker	Co-founder and Former Chair, Clarity Group, Inc.	2015	77	0	Yes	•E	С	С			
Sharon A. Beesley	Managing Partner, BeesMont Law Limited, and CEO, BeesMont Consultancy Limited	2021	67	0	Yes			•			
Robert J. Campbell (Chair)	Partner, Beck Mack & Oliver	2007	75	0 <sup>(1)</sup>	Yes	CE	•	•		С	С
James D. Carey	Co-CEO, Stone Point Capital	2013	57	1 <sup>(2)</sup>	No					•	
Susan L. Cross	Former EVP and Global Chief Actuary, XL Group (now AXA XL)	2020	64	1	Yes	•E			•		
Hans-Peter Gerhardt	Former CEO of Asia Capital Re, PARIS RE and AXA Re	2015	68	0	Yes		•		•		•
Myron Hendry	Former EVP and Chief Platform Officer, XL Group (now AXA XL)	2019	75	0	Yes			•	•		
Paul J. O'Shea	Former President, Enstar Group Limited	2001	66	0	No						•
Hitesh Patel	Non-Executive Director	2015	63	0	Yes	•E		•	С		
Poul A. Winslow	Former Senior Managing Director, Canada Pension Plan Investment Board	2015	58	0	Yes		•			•	•
Management Directors											
Orla Gregory	President, Enstar Group Limited	2022	50	0	No						
Dominic Silvester	CEO, Enstar Group Limited	2001	63	0	No					•	

<sup>• =</sup> Committee Member

≤60 Years

61-70 Years

From July 2018 to October 2023, Mr. Carey also served as a director of Focus Financial Partners, a publicly traded company that invests in independent fiduciary wealth management firms.



NC = Nominating and Governance Committee

**EC** = Executive Committee

<sup>(1)</sup> Mr. Campbell is a director of AgroFresh Solutions, Inc. (formerly Boulevard Acquisition Corp.), a global agricultural technologies company, which was publicly traded until March 2023.

#### **CORPORATE GOVERNANCE HIGHLIGHTS**

We are committed to good corporate governance, which is a critical factor to help promote the long-term interests of our shareholders, strengthen our Board and management accountability, and build trust in the Company. Our governance highlights are summarized below. Our key governance documents, including our Corporate Governance Guidelines, are available at <a href="https://www.enstargroup.com/corporate-governance">https://www.enstargroup.com/corporate-governance</a>.

## Board Composition and Processes

- · Eight of our twelve director nominees are independent
- Independent Audit, Human Resources and Compensation, Nominating and Governance Committee, and Risk Committees
- · Independent Board Chair with robust duties
- Each of our Board Committees are led by independent directors
- Opportunity for executive session of independent directors (without management present) at every quarterly Board meeting
- Annual evaluations of the Board and each Committee, along with individual director self-assessments
- Robust share ownership guidelines, including at least 5x the annual Board cash retainer for non-employee directors
- No director may serve on more than three public company boards (including the Enstar Board), without specific approval from our Board Chair
- Established multi-faceted orientation, continuing education and training programs for directors, overseen by our Nominating and Governance Committee
- Stringent Clawback Policy applicable to directors and executives and prohibition against hedging of Enstar shares
- Board oversight of executive succession planning and human capital management, including culture and DE&I

#### Shareholder Rights

- · Annual election of directors, with majority voting in uncontested elections
- 10% threshold (of paid up share capital of the Company having the right vote at general meetings) for shareholders to call a special meeting
- Annual shareholder engagement program that solicits feedback from shareholders and proxy advisory firms on various matters such as corporate governance, our compensation programs, and sustainability
- No shareholder rights plan, commonly known as a "poison pill"
- · Annual advisory vote on executive compensation
- Shareholder communication process for communicating with the Board

#### **VOTING MATTERS AND VOTE RECOMMENDATIONS**

#### **Proposals**

## Board Recommendation and Page Reference

#### Election of twelve directors nominated by our Board to hold office until 2025

The Board recommends a vote FOR each director nominee

1

- Our Board is made up of directors with diverse skills, qualities, attributes, and experiences to effectively address the Company's evolving needs and represent the best interests of the Company's shareholders.
- Eight of our twelve nominees are independent, and four of our twelve nominees identify as women and/or racially/ethnically diverse.

Further information beginning on page  $\underline{2}$ 

#### Advisory vote to approve executive compensation

The Board recommends a vote FOR this proposal

2

- Our executive compensation program is designed to align pay with performance, taking into account shareholder feedback and interests.
- The compensation paid to our named executive officers in 2023 reflected our financial results and share price performance.

Further information beginning on page <u>42</u>

Ratification of the appointment of PricewaterhouseCoopers LLP as our independent registered public accounting firm for 2024 and authorization for the Board, acting through the Audit Committee, to approve the fees for the independent registered public accounting firm

The Board recommends a vote FOR this proposal

3

- PricewaterhouseCoopers LLP is an independent registered public accounting firm with the required knowledge and experience to effectively audit the Company's financial statements.
- Audit and non-audit services are pre-approved by the Audit Committee, which
  is composed entirely of independent directors, each of which qualify as audit
  committee financial experts.

Further information beginning on page <u>94</u>

## **Corporate Governance**

Proposal No. 1 – Election of Directors	2
Board Composition and Refreshment	4
Our Director Nominees	7
Directorship Arrangements	16
Director Independence	16
Committees of the Board	17
Board and Committee Operations	25
Board Oversight of Risk Management	29
Environmental, Social and Governance Matters	32
Code of Conduct	33
Shareholder Engagement and Communications with our Board	33
Our Executive Officers	35
Director Compensation	38

Proxy Statement Corporate Executive Audit Matters Summary Governance Compensation Audit Matters Related Party Transactions Other Matters

#### **Proposal 1:**

#### **Election of Directors**

#### WHAT AM I VOTING ON?

The Board of Directors, upon the recommendation of the Nominating and Governance Committee, has nominated the following twelve individuals for election to the Board for a one-year term. If elected, each Director nominee will hold office until the 2025 Annual General Meeting of Shareholders or, if earlier, until his or her resignation or removal.

- Robert J. Campbell
- B. Frederick Becker
- Sharon A. Beesley
- James D. Carey
- Susan L. Cross
- Hans-Peter Gerhardt
- Orla Gregory
- Myron Hendry

- Paul J. O'Shea
- Hitesh Patel
- Dominic Silvester
- Poul A. Winslow

#### RECOMMENDATION



The Board recommends a vote FOR each nominee to serve as a director

#### **ADDITIONAL INFORMATION**

All of the nominees are currently serving as directors, and their biographies are presented below under "Biographies of Director Nominees." Included in each nominee's biography is an assessment of his or her specific qualifications, attributes, skills, and experience. The nominees were selected following the recommendation by our Nominating and Governance Committee, a committee comprised entirely of independent directors. Each nominee has consented to serve if elected. We do not expect that any nominee will become unavailable for election as a director, but if a nominee should become unavailable prior to the meeting, the proxies to vote for such nominee will instead either be voted for a substitute nominee recommended by our Board, or not voted, if the Board determines in its discretion that the position should remain vacant.

All of our directors are elected to one-year terms. If elected at the 2024 Annual General Meeting, each director will hold office until the Company's 2025 annual general meeting or, if earlier, until his or her resignation or removal.

#### **2024 DIRECTOR NOMINEES**



**B. Frederick Becker**, 77 Director Since: 2015 | Independent

Co-founder and Former Chair, Clarity Group, Inc.

Other Public Company Boards: 0 Committee Memberships: Audit | Human Resources and Compensation (Chair) | Nominating and Governance (Chair)



**Sharon A. Beesley**, 67 Director Since: 2021 | Independent

Managing Partner, BeesMont Law Limited, and CEO, BeesMont Consultancy Limited

Other Public Company Boards: 0 Committee Memberships: Nominating and Governance



Robert J. Campbell (Chair), 75 Director Since: 2007 | Independent

Partner, Beck Mack & Oliver

Other Public Company Boards: 0 Committee Memberships: Audit (Chair) | Human Resources and Compensation | Nominating and Governance | Investment (Chair) | Executive (Chair)



**James D. Carey**, 57 Director Since: 2013 | Non-Employee

Co-CEO, Stone Point Capital

Other Public Company Boards: 1 Committee Memberships: Investment



Susan L. Cross, 64 Director Since: 2020 | Independent

Former EVP and Global Chief Actuary, XL Group (now AXA XL)

Other Public Company Boards: 1
Committee Memberships: Audit | Risk



Hans-Peter Gerhardt, 68 Director Since: 2015 | Independent

Former CEO of Asia Capital Re, PARIS RE and AXA Re

Other Public Company Boards: 0 Committee Memberships: Human Resources and Compensation | Risk | Executive



**Orla Gregory**, 50 Director Since: 2022 | Executive

President, Enstar Group Limited

Other Public Company Boards: 0 Committee Memberships: N/A



Myron Hendry, 75

Director Since: 2019 | Independent

Former EVP and Chief Platform Officer, XL Group (now AXA XL)

Other Public Company Boards: 0 Committee Memberships: Nominating and Governance | Risk



Paul J. O'Shea, 66 Director Since: 2001 | Non-Employee

Former President, Enstar Group Limited

Other Public Company Boards: 0 Committee Memberships: Executive



Hitesh Patel, 63

Director Since: 2015 | Independent

Non-Executive Director

Other Public Company Boards: 0 Committee Memberships: Audit | Nominating and Governance | Risk (Chair)



**Dominic Silvester**, 63 Director Since: 2001 | Executive

CEO, Enstar Group Limited

Other Public Company Boards: 0
Committee Memberships: Investment |
Executive



Poul A. Winslow, 58

Director Since: 2015 | Independent

Former Senior Managing Director, Canada Pension Plan Investment Board

Other Public Company Boards: 0 Committee Memberships: Human Resources and Compensation | Investment | Executive

#### **BOARD COMPOSITION AND REFRESHMENT**

Our Board is made up of a diverse group of leaders with substantial experience in their respective fields. Our Board believes that the combination of the various skills, qualifications and experiences of its directors contributes to an effective and well-functioning Board and that, individually and as a whole, its directors possess the necessary qualifications to provide effective oversight and insightful strategic guidance.

We continually review our Board's composition to identify the skills needed for our Company both in the near term and into the future. Board succession planning and annual reviews of Board composition by the Nominating and Governance Committee assure that the Board continues to maintain an appropriate mix of objectivity, skills and experiences to provide fresh perspectives and effective oversight and guidance to management, while leveraging the institutional knowledge and historical perspective of our longer-tenured directors. The most recent addition to the Board was Orla M. Gregory, who was appointed in February 2022. Ms. Gregory is also our President, and she brings extensive industry experience and a deep knowledge of the Company's operations to our Board.

The Board believes that refreshment is important to help ensure that Board composition is aligned with the needs of the Company and the Board as our business evolves over time, and that fresh viewpoints and perspectives are regularly considered. The Board also believes that over time directors develop an understanding of the Company and an ability to work effectively as a group.

Directors are elected each year, at the annual general meeting of shareholders, to hold office until the next annual general meeting of shareholders or, if earlier, until their resignation or removal. Because term limits could cause the loss of experience or expertise important to the optimal operation of the Board, there are no limits on the number of terms that a director may serve, but the Nominating and Governance Committee and the Board consider the tenure of directors as one of several factors in nomination decisions. To promote refreshment, the Board established a retirement age of eighty for non-employee directors in 2022 following a comprehensive director succession planning exercise conducted by our Nominating and Governance Committee.

#### **Board Membership Criteria**

The Board and the Nominating and Governance Committee believe that there are general qualifications that all directors must exhibit and other key qualifications and experiences that should be represented on the Board as a whole but not necessarily by each individual director. Given the complex nature of our business and the insurance and reinsurance industry, we seek directors whose experiences, although varying and diverse, are also complementary to and demonstrate a familiarity with the substantive matters necessary to lead the Company and navigate our business.

#### **Qualifications Required of All Directors**

The Board and the Nominating and Governance Committee require that each director possess high personal and professional integrity and character, strong business judgement, the ability to represent the interests of the Company's shareholders, knowledge regarding insurance, reinsurance and investment matters, as well as other factors discussed below.

#### Key Qualifications and Experiences to be Represented on the Board

The Board has identified key qualifications and experiences that are important to be represented on the Board as a whole, in light of the Company's business strategy and expected future business needs. The Board reviews these categories from time to time, alongside its consideration of whether there are new areas that would benefit it in executing its oversight duties. The table set out on page 8 summarizes these key qualifications and how they are linked to our Company's business.

#### **Consideration of Board Diversity**

We seek to identify candidates who represent a mix of backgrounds and experiences that will improve the Board's ability, as a whole, to serve our needs and the interests of our shareholders. In February 2019, the Board adopted a formal diversity policy applicable to the selection of directors. The Board considers diversity to include self-identified gender, self-identified ethnicity, nationality, age, self-identified sexual orientation, geographic background, and other personal characteristics whether self-identified or otherwise. Our Board Diversity Policy requires the Nominating and Governance Committee to actively consider diversity in its regular assessments of board composition and in its efforts to identify potential director candidates, including specifically requiring that one or more female, underrepresented minority or LGBTQ+ candidates be included in formal searches for new directors.

The Board assesses the effectiveness of its diversity policy every year through our Board and committee evaluation process and annual composition review. Where potential improvements are identified, the Nominating and Governance Committee may propose changes to the policy to enhance its effectiveness. Board diversity has also been a key topic in our annual shareholder engagement discussions. In response to shareholder feedback and upon recommendation from the Nominating and Governance Committee, the Board amended its diversity policy in 2021 to strengthen its commitment to improving diversity amongst its members by imposing aspirational diversity targets.

As provided in the revised policy, the Board endeavors to maintain diversity amongst its members such that at least 30% of the Board will comprise persons who self-identify as female or as an underrepresented minority or LGBTQ+. On gender diversity specifically, the Board is committed to maintaining at least three female Board members and over time will aim to reach and maintain a minimum of at least 30% female representation on the Board. For purposes of these targets, an underrepresented minority is a person who self-identifies within one or more of the following categories that have been established by the U.S. Equal Employment Opportunity Commission: Black or African American, Hispanic or Latinx, Asian, Native American or Alaska Native, Native Hawaiian or Other Pacific Islander or two or more races or ethnicities.

Currently, 33% of our Board comprises persons who self-identify as female or as an underrepresented minority, and three directors, comprising 25% of our Board, self-identify as female. The Board intends to continue to improve its overall diversity over time without further increases to its size, unless otherwise determined appropriate by our Board.

In support of its aim to improve diversity, and to reach or continue to meet its aspirational diversity targets over time without further increases to its size, the Board, upon recommendation by the Nominating and Governance Committee, agreed to continue increasing its understanding of all aspects of DE&I through appropriate training and development opportunities. The Board amended its formal diversity policy in 2023 to include this commitment in connection with its annual review of the policy's effectiveness. Additionally, in response to feedback received regarding board diversity during the Company's most recent shareholder engagement meetings, the Nominating and Governance Committee agreed to maintain a portfolio of potential director candidates in anticipation of future vacancies, which may arise for any reason, including the retirement of sitting directors pursuant to the Board's recently adopted retirement policy. The director candidate portfolio will include, on a non-exclusive basis, female and underrepresented minority candidates.

#### **Evaluation and Nomination of Director Candidates**

Primary responsibility for identifying and evaluating director candidates and for recommending the re-nomination of incumbent directors resides with the Nominating and Governance Committee, which consists entirely of independent directors under applicable SEC rules and Nasdaq listing standards. Our Board Chair also shares some responsibility for new director recruitment, including the responsibility of working with our CEO, Nominating and Governance Committee and the full Board to help identify and prioritize the specific skill sets, experience, and knowledge that director candidates must possess. The Nominating and Governance Committee, with input from our Board Chair, then establishes the criteria for director nominees based on these inputs, which are outlined under the subheadings, "Qualifications Required of All Directors" and "Key Qualifications and Experiences to be Represented on the Board" above.

#### **Nomination of New Candidates**

Potential director candidates meeting the criteria established by the Nominating and Governance Committee and adopted by the full Board have primarily been identified through the periodic solicitation of recommendations from members of the Board and individuals known to the Board, the use of third-party search firms retained by the Nominating and Governance Committee, and shareholders. The Nominating and Governance Committee is authorized, at the Company's expense, to retain search firms to identify potential director candidates, as well as other external advisors, including for purposes of performing background reviews of potential candidates. Search firms retained by the Nominating and Governance Committee are provided guidance as to the particular experience, skills, or other characteristics that the Board is then seeking. The Nominating and Governance Committee may delegate responsibility for day-to-day management and oversight of a search firm engagement to its Chair, any one or more of its members, the Board's Chair, and/or appropriate members of management with the Nominating and Governance Committee's oversight.

The evaluation of new director candidates involves several steps performed on a rolling basis and not always taken in order. The Nominating and Governance Committee reviews and verifies the candidate's qualifications and background information and evaluates the candidate's attributes relative to the identified needs of the Board. If the Nominating and Governance Committee wishes to pursue a candidate further, it arranges candidate interviews with committee members and other members of the Board and certain executive officers to ensure that candidates not only possess the requisite skills and characteristics, but also the personality, leadership traits, work ethic, and independence of thought to contribute effectively as a member of the Board. After assessing the feedback, the Nominating and Governance Committee presents each selected candidate to the Board for consideration. The Board then nominates successful candidates for election to the Board at the Annual General Meeting. Director candidates are principally identified and evaluated in anticipation of upcoming director elections and other potential or expected Board vacancies. From time to time, the Board may create and fill vacancies in its membership which arise between annual meetings of shareholders using the process described above.

#### **Re-nomination of Incumbents**

To ensure that the Board continues to evolve in a manner that serves the changing business and strategic needs of the Company, before recommending for re-nomination a slate of incumbent directors for an additional term, the Nominating and Governance Committee also evaluates each incumbent director's overall service to the Company during the director's term including the director's level of participation and quality of performance, and whether the incumbent directors possess the requisite skills and perspective, both individually and collectively. This evaluation is based primarily on the results of the annual review it performs with the Board of the requisite skills and characteristics of Board members, the composition of the Board as a whole, and the results of the Board's annual self-evaluation and individual director evaluations. The Nominating and Governance Committee considered and nominated the candidates proposed for election as directors at the Annual General Meeting, with the Board unanimously agreeing on the nominees.

#### **Shareholder Recommendations**

In accordance with its charter, the Nominating and Governance Committee will consider director candidates submitted by shareholders. Shareholders may recommend candidates to serve as directors by submitting a written notice to the Nominating and Governance Committee at Enstar Group Limited, P.O. Box HM 2267, A.S. Cooper Building, 4th Floor, 26 Reid Street, Hamilton, HM 11, Bermuda. Shareholder recommendations must be accompanied by sufficient information to assess the candidate's qualifications and contain the candidate's consent to serve as a director if elected. Shareholder nominees will be evaluated by the Nominating and Governance Committee in the same manner as nominees it selects itself.

Proxy Statement Corporate Executive Audit Matters Summary Governance Compensation Audit Matters Relationships and Related Party Transactions Other Matters

#### **OUR DIRECTOR NOMINEES**

Each of our nominees are currently serving as directors. The Board believes that all of its directors have demonstrated professional integrity, ability and judgment, as well as strategic management and oversight abilities, and have each performed well in their respective time served as directors and contributed to the overall effectiveness of our Board.

The following matrix highlights the mix of key skills, qualities, attributes, and experiences of the nominees that, among other factors, led the Board and the Nominating and Governance Committee to recommend these nominees for election to the Board. The matrix is intended to depict notable qualifications and skills for each director in which they specifically declare expertise or leading experience in, and not having a mark does not mean that a particular director does not possess that qualification or skill. Nominees have developed competencies in these skills through education, direct experience, and oversight responsibilities. The demographic information presented below is based on voluntary self-identification by each nominee. Additional details on each nominee's experiences, qualifications, skills, and attributes are set forth in their biographies beginning on page 8. The categories listed under the "Skills and Experience" column in the matrix below are those key qualifications and experiences our Board believes should be represented on the Board and are summarized in the table immediately following the matrix together with how they are linked to our business. Further details regarding the independence of our directors including determinations of independence for each are set out fully under the section heading, "Independence of Directors" below.

#### **Director Skills and Demographic Matrix**

Skills and Experience	Becker	Beesley	Campbell	Carey	Cross	Gerhardt	Gregory	Hendry	O'Shea	Patel	Silvester	Winslow
Extensive Insurance Industry Experience	•			•	•	•	•	•	•	•	•	
Risk Management	•	•			•	•		•		•		•
Finance and Accounting	•		•	•	•		•		•	•	•	•
Investment			•	•						•	•	•
Strategy	•		•	•		•	•		•		•	
Corporate Governance	•	•	•		•		•			•		•
Regulatory and Government		•			•	•	•		•	•		
Business Operations and Technology					•	•	•	•				
Human Capital Management	•						•					•
Tenure and Independence												
Tenure (years)	9	3	17	10	4	9	2	5	22	9	22	9
Independence	•	•	•		•	•		•		•		•
Demographics												
Age (years)	77	67	75	57	64	68	50	75	66	63	63	58
Gender Identity	M	F	M	M	F	M	F	M	M	M	М	M
African American or Black												
Alaskan Native or American Indian												
Asian										•		
Hispanic or Latinx												
Native Hawaiian or Pacific Islander												
White	•	•	•	•	•	•	•	•	•		•	•
Two or More Races or Ethnicities												
LGBTQ+												

#### **Extensive Insurance Industry Experience**

Extensive experience within the insurance industry including in executive, director or other leadership roles at major insurance institutions. Our Board believes representation of this experience is important as our business is a specialized global enterprise operating within a complex and highly regulated industry.

#### **Risk Management**

Experience related to establishing risk appetite levels and risk management processes for operations, acquisitions, underwriting, and investment portfolios. Our Board believes representation of this skill is important as the Board is responsible for overseeing the various risks facing the Company and ensuring that appropriate policies and procedures are in place to effectively manage risk.

#### **Finance and Accounting**

Experience related to developing and understanding finance and capital management needs in line with corporate strategies, as well as financial reporting, audit and actuarial-related expertise. Our Board believes representation of this skill is important as the Company's business is multifaceted and involves complex financial and insurance transactions in many countries subject to various regulatory prudential standards.

#### Investment

Expertise related to assessing large and complex investment portfolios and determining investment strategies in line with delineated risk appetites. Our Board believes representation of this skill is important as the Company's investment portfolio continues to grow in size and complexity, with investable assets totaling \$18.5 billion as of December 31, 2023.

#### Strategy

Experience challenging management on setting and/or adjusting business strategies, including acquisitions, divestitures, operations, and investments. Our Board believes representation of this skill is important as the Company's long-term success is dependent on setting and executing a responsible corporate strategy and the continuous review of strategic transactions.

#### **Corporate Governance**

A practical understanding of developing and championing governance procedures and protections that drive Board and management accountability and protection of shareholder interests, including ESG knowledge and advocacy. Our Board believes representation of this skill is important as the size, nature and complexity of the Company's business presents both opportunities and challenges to advancing our sustainability initiatives, and requires an appropriately designed corporate governance framework to protect the interests of the Company's stakeholders.

#### **Regulatory and Government**

A deep understanding of the highly regulated environment in which we operate, and the ever-changing regulations and requirements that govern our operations and shape our future strategies. Our Board believes representation of this skill is important as the Company's business requires compliance with a variety of regulatory requirements across a number of countries and the ability to maintain relationships with various governmental entities and regulators.

#### **Business Operations and Technology**

A practical understanding of developing, implementing, and assessing business operations, processes, information systems, technology and associated risks, including information security and cybersecurity. Our Board believes representation of this skill is important as the Company's scale and complexity requires aligning many areas of our operations, including integration of new businesses, technology, and human resources, while remaining innovative and adaptable in an increasingly digital society.

#### **Human Capital Management**

**Experience managing a large and/or global workforce and recruiting and retaining talent.** Our Board believes representation of this skill is important as the Company's global workforce represents one of our key resources.

#### **Biographies of Director Nominees**

Below is biographical information about our director nominees describing each director nominee's qualifications and relevant experience. The biographies include key qualifications, skills, and attributes most relevant to the decision to nominate candidates to serve on the Board. This information is current as of the date of this proxy statement and has been confirmed by each of the director nominees for inclusion in this proxy statement.



**Director Since**: 2015

Age: 77

#### **Enstar Committees:**

Audit | Human Resources and Compensation (Chair) | Nominating and Governance (Chair)

Residency and Citizenship: US resident | US citizen

#### B. Frederick Becker Independent

#### **Biographical Information**

B. Frederick Becker has over 45 years of experience in the insurance and healthcare industries. He served as Chairman of Clarity Group, Inc., a company he co-founded more than 18 years ago that specialized as a healthcare professional liability and risk management service provider until it was sold in early 2020. Prior to co-founding Clarity Group, Inc., he served as Chairman and Chief Executive Officer of MMI Companies, Inc. from 1985 until its sale to The St. Paul Companies in 2000. Mr. Becker has previously served as President and CEO of Ideal Mutual and McDonough Caperton Employee Benefits, Inc., and also served as State Compensation Commissioner for the State of West Virginia. He began his career as a practicing attorney.

#### **Skills and Qualifications**

Compensation, governance, and risk management experience; industry knowledge.

Mr. Becker has over 45 years of experience within the insurance and healthcare industries. The Board also values Mr. Becker's corporate governance experience, which he has gained from serving on many other boards over the years. In addition, his previous work on compensation matters makes him well-suited to serve as Chairman of our Human Resources and Compensation Committee. He has an extensive background in risk management, which enhances our risk oversight and monitoring capabilities.



**Director Since: 2021** 

**Age:** 67

**Enstar Committees:**Nominating and Governance

Residency and Citizenship:
Bermuda resident | British,
Canadian and Irish citizen

#### Sharon A. Beesley Independent

#### **Biographical Information**

Sharon A. Beesley currently serves as the Managing Partner of BeesMont Law Limited, a Bermuda-based commercial law firm, which she established in 2008. She also serves as Chief Executive Officer of BeesMont Consultancy Limited, a Bermuda-based consultancy business, a position she has held since 2000, and as Chair of Aester Limited, a Bermuda regulated corporate services provider. Ms. Beesley previously served as a Director on the Board of the Bermuda Monetary Authority from 2016 to 2021. Prior to 2000, Ms. Beesley was engaged in private legal practice in Bermuda and other international jurisdictions.

#### **Skills and Qualifications**

Legal expertise; regulatory and government experience; corporate governance

Ms. Beesley brings to our Board her multi-jurisdictional legal expertise, strategic and risk management perspectives, gained from over 40 years of experience in the legal and financial services industry advising on all areas of corporate law, investment funds, structured finance, joint venture structures, and mergers and acquisitions as a Solicitor in England and Wales, Hong Kong, and as a practicing Barrister and Attorney of the Bermuda Bar. In addition, Ms. Beesley's experience as a former director of our insurance group supervisor, the Bermuda Monetary Authority, is particularly valuable to our Board as we manage increasingly complex compliance, regulatory and governance matters.



**Director Since: 2007** 

Age: 75

Enstar Committees:
Audit (Chair) | Human
Resources and
Compensation | Nominating
and Governance | Investment
(Chair) | Executive (Chair)

Residency and Citizenship: US resident | US citizen

#### Robert J. Campbell Chairman, Independent

#### **Biographical Information**

Corporate

Governance

Robert J. Campbell was appointed as the independent Chairman of the Board in November 2011. Mr. Campbell has been a Partner with the investment advisory firm of Beck, Mack & Oliver, LLC since 1990.

#### **Certain Other Directorships**

Mr. Campbell is a director and chairman of the audit committee of AgroFresh Solutions, Inc. (formerly Boulevard Acquisition Corp.), a global agricultural technologies company, which was publicly traded until March 2023. From 2015 through 2017, he was also a director of Boulevard Acquisition Corp. II, a blank check company that completed its initial public offering in September 2015. He previously served as a director of Camden National Corporation, a publicly traded company, from 1999 to 2014.

#### **Skills and Qualifications**

Financial, accounting, and investment expertise; leadership skills

Mr. Campbell brings to the Board his extensive understanding of finance and accounting, which he obtained through over 40 years of analyzing financial services companies and which is very valuable in his role as chairman of our Audit Committee. In addition, Mr. Campbell's investment management expertise makes him a key member of our Investment Committee, of which he serves as chairman. Mr. Campbell continues to spend considerable time and energy in his role, which is significant to the leadership and function of our Board.



**Director Since: 2013** 

Age: 57

Enstar Committees: Investment

Residency and Citizenship: US resident | US citizen

#### James D. Carey Non-Employee

#### **Biographical Information**

James D. Carey is Co-Chief Executive Officer of Stone Point Capital LLC, a private equity firm based in Greenwich, Connecticut. He previously served as President of Stone Point Capital from April 2023 through March 2024, as Managing Director from 2021 to 2023, and prior to that as Senior Principal. Stone Point Capital serves as the manager of the Trident Funds, which invest exclusively in the global financial services industry. Mr. Carey has been with Stone Point Capital and its predecessor entities since 1997. He previously served as a director of the Company from its formation in 2001 until the Company became publicly traded in 2007. Mr. Carey rejoined the Board in 2013.

#### **Certain Other Directorships**

Mr. Carey is a director of HireRight Holdings Corporation, a publicly traded company that provides technology-driven workforce risk management and compliance solutions. From July 2018 to October 2023, he served as a director of Focus Financial Partners, a publicly traded company that invests in independent fiduciary wealth management firms. Mr. Carey also currently serves on the boards of certain privately held portfolio companies of the Trident Funds. He previously served as non-executive chairman of PARIS RE Holdings Limited and as a director of Alterra Capital Holdings Limited, Cunningham Lindsay Group Limited, Lockton International Holdings Limited, and Privilege Underwriters, Inc.

#### **Skills and Qualifications**

Investment expertise; industry knowledge; significant acquisition experience

Having worked in the private equity and financial services industries for more than 30 years, Mr. Carey brings an extensive background and expertise in the insurance and financial services industries. His in-depth knowledge of investments and investment strategies is significant in his role on our Investment Committee. We also value his contributions as an experienced director in the insurance industry, as well as his extensive knowledge of the Company.

Corporate

Governance



**Director Since**: 2020

Age: 64

**Enstar Committees:** 

Audit | Risk

Residency and Citizenship: US resident | US citizen

#### Susan L. Cross Independent

#### **Biographical Information**

Susan L. Cross has served as a director since October 2020. She served as Executive Vice President and Global Chief Actuary at XL Group (now AXA XL), from 2008 to 2018, and prior to that served as Senior Vice President and Chief Actuary of various operating segments since 1999.

#### **Certain Other Directorships**

Ms. Cross currently serves as a non-executive director at Unum Group, a Fortune 500 publicly held insurance company and leading provider of financial protection benefits, where she sits on the Audit Committee and Risk and Finance Committee. Previously, she has served on the boards of IFG Companies, American Strategic Insurance and several XL subsidiaries, including Mid Ocean Limited and XL Life Ltd.

#### **Skills and Qualifications**

Actuarial expertise; risk management, regulatory and governance skills; industry experience Ms. Cross brings significant actuarial expertise to our Board, obtained from over 20 years of senior management experience as an actuary with XL Group. Her industry experience is particularly valuable to our Audit Committee and our Risk Committee given the complex nature of our run-off business. As a director of a Fortune 500 company, Ms. Cross also has knowledge of corporate governance matters and practices, which is valuable to our Board.



**Director Since: 2015** 

Age: 68

Enstar Committees: Human Resources and Compensation | Risk | Executive

Residency and Citizenship: Swiss resident | German citizen

#### Hans-Peter Gerhardt Independent

#### **Biographical Information**

Hans-Peter Gerhardt served as the Chief Executive Officer of Asia Capital Reinsurance Group from October 2015 through June 2017. He has served continuously in the reinsurance industry since 1981. He is the former Chief Executive Officer of PARIS RE Holdings Limited, serving in that position from the company's initial formation in 2006 through the completion of its merger into Partner Re Ltd. in June 2010. He previously served as the Chief Executive Officer of AXA Re from 2003 to 2006, also serving as Chairman of AXA Liabilities Managers, the AXA Group's runoff operation, during that time.

#### **Certain Other Directorships**

Mr. Gerhardt served as a non-executive director of StarStone Holdings Ltd. and of African Risk Capacity (all privately held). He previously served as a non-executive director of Tokio Millenium Re and Tokio Marine Kiln as well as Asia Capital Reinsurance Group (until May 2017) and as an independent director of Brit Insurance Holdings PLC until the company's acquisition by Fairfax Financial Holdings in 2015.

#### **Skills and Qualifications**

Underwriting expertise; proven industry veteran

Mr. Gerhardt brings decades of underwriting expertise to our Board. He is a proven industry veteran, with significant leadership experience, including several successful tenures in CEO roles.

Corporate

Governance



**Director Since: 2022** 

Age: 50

**Enstar Officer Title:** 

President

Residency and Citizenship: Bermuda resident | Irish

citizen

#### Orla Gregory President, Director

#### **Biographical Information**

Orla Gregory was appointed President of the Company in March 2023. She previously served as our Chief Operating Officer from July 2016 to March 2023 and concurrently as our Chief Financial Officer from September 2021 to March 2023. Since joining us in 2003, Ms. Gregory has held increasingly senior roles, including Chief Integration Officer from 2015 to 2016, Executive Vice President of Mergers and Acquisitions of our subsidiary, Enstar Limited, from 2014 to 2015, Senior Vice President of Mergers and Acquisitions from 2009 to 2014, and Financial Controller from 2003 to 2009. Ms. Gregory previously served as a Financial Controller of Irish European Reinsurance Company Ltd. in Ireland, an Investment Accountant with Ernst & Young Bermuda, and as a Financial Accountant for QBE Insurance & Reinsurance (Europe) Limited.

**Audit Matters** 

#### **Skills and Qualifications**

Company leader; finance & accounting; operations and technology; human capital management; industry expertise

Ms. Gregory is a qualified chartered accountant and experienced company executive who has spent more than 27 years in the insurance and reinsurance industry, including 20 years with our Company. As Company President, Ms. Gregory brings to our Board intimate knowledge and expertise regarding the Company and our industry. Her experience developing and managing the Company's operations and global workforce is particularly valuable to our Board in light of the Company's strategic focus on human capital management.



**Director Since**: 2019

Age: 75

**Enstar Committees:**Nominating and Governance

Risk

Residency and Citizenship: US resident | US citizen

#### Myron Hendry Independent

#### **Biographical Information**

Myron Hendry most recently served as an executive advisor to AXA on integration matters. He previously served as the Executive Vice President and Chief Platform Officer for XL Catlin from 2009-2018, where he was responsible, on a Global basis, for Technology, Operations, Real Estate, Procurement, Continuous Improvement Programs and XL Catlin's Service Centers in India and Poland. He also served as Director on the XL India Business Services Private Limited Board, and he was the Chairman of the XL Catlin Corporate Crisis Committee responsible for Disaster Recovery and Business Continuity. Mr. Hendry was the founder of the XL Catlin's Leadership Listening Program. Throughout his career, he also held technology, operational and claims leadership roles at Bank of America's Balboa Insurance Group, Safeco Insurance and CNA Insurance.

#### **Skills and Qualifications**

Operations and Technology

Mr. Hendry brings to our Board expertise in insurance industry-specific information technology and operations management. His extensive experience as an executive engaging on technology matters at the board level is valuable to our Board and Risk Committee.



**Director Since: 2001** 

Age: 66

**Enstar Committees:** 

Executive

Residency and Citizenship: Bermuda resident | Bermuda

and Irish citizen

#### Paul J. O'Shea Non-Employee

#### **Biographical Information**

Paul J. O'Shea retired as President of the Company in March 2023, a position he held since December 2016. He previously served as Executive Vice President and Joint Chief Operating Officer of the Company since our formation in 2001 and has also been a director throughout this time. He has led our mergers and acquisitions operations, including overseeing our transaction sourcing, due diligence, and negotiations processes. In 1994, Mr. O'Shea joined Dominic Silvester in his run-off business venture in Bermuda, and he served as a director and Executive Vice President of Enstar Limited, which is now a subsidiary of the Company, from 1995 until 2001. Prior to co-founding the Company, he served as the Executive Vice President, Chief Operating Officer and a director of Belvedere Group/Caliban Group from 1985 until 1994.

#### **Certain Other Directorships**

Mr. O'Shea serves as the Company's director representative on the board of directors of Core Specialty Holdings, a privately held property casualty insurer.

#### **Skills and Qualifications**

Company leader; long track record of successful acquisitions; industry expertise

Mr. O'Shea is a qualified chartered accountant who has spent more than 30 years in the insurance and reinsurance industry, including many years in senior management roles. As a cofounder of the Company, Mr. O'Shea has intimate knowledge and expertise regarding the Company and our industry. As an executive, he was instrumental in sourcing, negotiating and completing numerous significant transactions since our formation.



**Director Since: 2015** 

**Age:** 63

Enstar Committees:
Audit | Nominating and
Governance | Risk (Chair)

Residency and Citizenship: UK resident | UK citizen

#### Hitesh Patel Independent

#### **Biographical Information**

Hitesh Patel is an Independent Non-Executive director who serves on boards of a number of financial services companies as detailed in "Certain Other Directorships" below. Mr. Patel has over 30 years of experience working in the insurance industry, having served in the United Kingdom as KPMG LLP's Lead Partner on Insurance Accounting and Regulatory Services from 2000 to 2007. He served as Chief Executive Officer of Lucida, plc, a UK life insurance company, and prior to that as its Finance Director and Chief Investment Officer. He originally joined KPMG in 1982 and trained as an auditor.

#### **Certain Other Directorships**

Mr. Patel is the Independent Non-Executive Chairman of Capital Home Loans Limited (appointed October 2015), a privately held buy-to-let mortgage provider, and of Augusta Ventures Holdings Limited (appointed December 2020), a privately held litigation finance provider. He is also a non-executive director of Landmark Mortgages Limited (appointed May 2016), a privately held master servicer and legal title holder providing oversight of mortgage loans secured on residential properties and unsecured loans. Until December 2019, Mr. Patel served as a non-executive director at Aviva Life Holdings UK Ltd and Aviva Insurance Limited (subsidiaries of Aviva plc) and as Chairman of its Audit Committee and member of the Risk and Investment Committees.

#### **Skills and Qualifications**

Accounting expertise; regulatory and governance skills; industry experience

Mr. Patel brings significant accounting expertise to our Board, obtained from over two decades of auditing and advising insurance companies on accounting and regulatory issues, which is highly valuable to our Audit Committee. As a former industry CEO, he also has significant knowledge of risk management best practices, corporate governance matters, and the insurance regulatory environment, which are valuable to our Board, the Risk Committee, and the Nominating and Governance Committee.



**Director Since: 2001** 

Age: 63

Enstar Committees:
Investment | Executive

Residency and Citizenship: Bermuda resident | UK

citizen

#### **Dominic Silvester** Chief Executive Officer, Director

#### **Biographical Information**

Dominic Silvester has served as a director and the Chief Executive Officer of the Company since its formation in 2001. In 1993, Mr. Silvester began a business venture in Bermuda to provide runoff services to the insurance and reinsurance industry. In 1995, the business was assumed by Enstar Limited, which is now a subsidiary of the Company, and for which Mr. Silvester has since then served as Chief Executive Officer. Prior to co-founding the Company, Mr. Silvester served as the Chief Financial Officer of Anchor Underwriting Managers Limited from 1988 until 1993.

#### **Skills and Qualifications**

Company leader; industry expertise; corporate strategy

As a co-founder and CEO of the Company, Mr. Silvester contributes to the Board his intimate knowledge of the Company and the run-off industry. He is well known in the industry and is primarily responsible for identifying and developing our business strategies and acquisition opportunities on a worldwide basis. Mr. Silvester has served as our CEO since the Company's inception, demonstrating his proven ability to manage and grow the business.



**Director Since: 2015** 

Age: 58

Enstar Committees: Human Resources and Compensation | Investment | Executive

Residency and Citizenship: Canadian resident | Canadian and Danish citizen

#### Poul A. Winslow Independent

#### **Biographical Information**

Poul A. Winslow is President of Leaf Creek Advisors Inc., a privately held strategic consultancy for investment management firms, a role he has held since May 2022. Mr. Winslow previously served as Senior Managing Director & Global Head of Capital Markets and Factor Investing of the Canada Pension Plan Investment Board ("CPP Investments"), from 2018 until his retirement in May 2022. Previously Mr. Winslow served as Head of External Portfolio Management and Head of Thematic Investing for CPP Investments. Prior to joining CPP Investments in 2009, Mr. Winslow had several senior management and investment roles at Nordea Investment Management in Denmark, Sweden and the United States. He also served as the Chief Investment Officer of Andra AP-Fonden (AP2) in Sweden.

#### **Certain Other Directorships**

Mr. Winslow is a director of the International Centre of Pension Management (ICPM), a global independent non-profit network of pension organizations that focuses on fostering long-term investing, strengthening governance of pension investments, and improving design and governance of pension schemes. He is also a director of Exowave ApS, a privately held Danish wave energy startup. Mr. Winslow served as a director for the Standards Board for Alternative Investments, an international standard-setting body for the alternative investment industry, from September 2015 to June 2022. He also previously served as a director of Viking Cruises Ltd., a private company, from 2016 to 2018.

#### **Skills and Qualifications**

Investment expertise; compensation and governance experience

Mr. Winslow brings significant investment expertise to our Board gained from his years in senior investment roles, which is highly valuable to our Investment Committee as it oversees our investment strategies and portfolios. His experiences at CPP Investments, including exposure to compensation and governance policies, are valuable in his role on our Compensation Committee.

#### **DIRECTORSHIP ARRANGEMENTS**

On June 3, 2015, CPP Investments purchased 1,501,211 shares of Enstar from fund partnerships that had acquired shares as consideration in one of our acquisitions. In connection with the 2015 transaction: (i) the selling shareholders' rights terminated; and (ii) we and CPP Investments entered into a new Shareholder Rights Agreement granting CPP Investments contractual shareholder rights that were substantially similar to those rights previously held by the selling shareholders, including the right to designate one representative to our Board. CPP Investments designated Poul Winslow as a director of the Company, and he was appointed in September 2015. On May 2, 2022, Mr. Winslow retired from CPP Investments, but he continued to serve as CPP Investments' designated director representative while its designation right remained in force.

Following the repurchase by the Company of all of its non-voting shares held by CPP Investments on March 28, 2023, a subsequent repurchase by the Company of 791,735 of its voting ordinary shares from CPP Investments and another related party on November 14, 2023, and a private sale of 803,500 of the Company's voting ordinary shares by CPP Investments to Elk Evergreen Investments, LLC and Elk Cypress Investments LLC (collectively, the "Sixth Street Shareholders") on November 14, 2023 (the "Sixth Street-CPP Transaction"), CPP Investments held 4.3% of the Company's outstanding voting ordinary shares, and its contractual entitlement to appoint a director representative on the Company's Board terminated at such time. Mr. Winslow ceased to serve as CPP Investments' director representative on November 14, 2023, and he continues to serve as an independent director of the Board unaffiliated with CPP Investments.

In connection with the Sixth Street-CPP Transaction, the Company and the Sixth Street Shareholders entered into a Shareholder Rights Agreement (the "Shareholder Rights Agreement") on November 8, 2023. The Shareholder Rights Agreement grants the Sixth Street Shareholders certain contractual shareholder rights, including the right to designate one observer to attend meetings of the Company's Board of Directors. This designation right terminates if the Sixth Street Shareholders cease to beneficially own at least 75% of the total number of Shares acquired by the Sixth Street Shareholders at the closing of the Sixth Street-CPP Transaction.

#### **DIRECTOR INDEPENDENCE**

Our Board currently consists of twelve directors, of which ten are non-employee directors, and eight are independent. The Company's Corporate Governance Guidelines provide, and our Board believes, that a majority of its members should be independent directors who meet the criteria for independence required by the Nasdaq listing standards, as determined by the Board. The Charters of our Audit Committee, Human Resources and Compensation Committee, and Nominating and Governance Committee also require that every member of such committees meet the criteria for independence required by the Nasdaq listing standards, as determined by the Board, and in certain instances, enhanced independence standards within the meaning of SEC rules. These requirements are included in the Corporate Governance Guidelines and the committee charters, which are available at <a href="https://www.enstargroup.com">www.enstargroup.com</a> under "Investor Relations" — "Corporate Governance."

#### **Independence Assessment**

To assess independence, the Nominating and Governance Committee and the Board review the independence of each director at the time of their appointment and no less than annually thereafter. For a director to be considered independent, the Board must determine that the director meets the definition of independence included in Nasdaq Marketplace Rule 5605(a)(2). This requires a determination that the director does not have any direct or indirect material relationship with us, which in the opinion of the Board, would interfere with the exercise of independent judgment in carrying out the responsibilities of a director. In making such determination, the Nominating and Governance Committee and the Board consider all known relevant facts and circumstances, including but not limited to the director's commercial, industrial, banking, consulting, legal, accounting, investment, charitable and

**Other Matters** 

familial relationships known or reported to us in connection with the preparation of this proxy statement or otherwise.

In making their independence determination, the Nominating and Governance Committee and the Board specifically considered the following transaction during 2023 and concluded it did not impair any director's independence:

• Upon the recommendation of an independent broker, one of our subsidiaries leased a corporate apartment in a building in Bermuda that is owned by a company in which Ms. Cross and her spouse hold a 40% interest, and in which Ms. Cross's spouse serves as President. The lease ended in March 2023. Ms. Cross was not involved in the sourcing or negotiations of the transaction. This transaction involved dollar amounts below the amounts that would preclude a finding of independence under Nasdaq listing standards or qualify it as a related party transaction.

Consistent with these considerations and based on the report and recommendation of the Nominating and Governance Committee, the Board affirmatively determined that:

- Messrs. Campbell, Becker, Gerhardt, Hendry, Patel, and Winslow and Mmes. Beesley, and Cross qualify as non-employee directors within the meaning of Rule 16b-3 under the Securities Exchange Act of 1934, as amended (the "Exchange Act"), and are independent within the meaning of Nasdaq Marketplace Rule 5605(a)(2);
- Messrs. Campbell, Becker, and Patel and Ms. Cross meet the enhanced independence standards defined in Nasdaq Marketplace Rule 5605(c)(2) and Rule 10A-3(b) of the Exchange Act, with respect to members of the Audit Committee;
- Messrs. Campbell, Becker, Gerhardt, and Winslow meet the enhanced independence standards defined in Nasdaq Marketplace Rule 5605(d)(2)(A) and Rule 10C-1(b)(1)(ii)(A) and (B) of the Exchange Act, with respect to members of the Human Resources and Compensation Committee;
- Mr. Carey is a non-employee director within the meaning of Rule 16b-3 under the Exchange Act, but is not independent within the meaning of Nasdaq Marketplace Rule 5605(a)(2) due to matters described under "Certain Relationships and Related Transactions" beginning on page 101 of this proxy statement;
- Mr. O'Shea is a non-employee director within the meaning of Rule 16b-3 under the Exchange Act, but is not
  independent within the meaning of Nasdaq Marketplace Rule 5605(a)(2) due to his recent service with us
  as an executive officer; and
- Mr. Silvester and Ms. Gregory are management directors and are not independent due to their service with us as executive officers.

For details about certain relationships and transactions among us and our executive officers and directors, see "Certain Relationships and Related Transactions."

#### **COMMITTEES OF THE BOARD**

Our Board has six standing committees: the Audit Committee, the Human Resources and Compensation Committee, the Nominating and Governance Committee, the Risk Committee, the Investment Committee, and the Executive Committee. Details of the composition and primary responsibilities of each of the Board's standing committees are summarized in the sections titled "Committee Membership" and "Information about our Committees" below.

#### **Committee Membership**

The Board appoints members of its committees annually, with the Nominating and Governance Committee reviewing and recommending committee membership. Interim changes to committee membership may be made by the Board, upon recommendation from the Nominating and Governance Committee, following director appointments, resignations, or periodic reviews considering the changing needs of our business or Board. When determining committee composition and leadership, both the Nominating and Governance Committee and the Board may consider a variety of factors including: committee composition requirements set out in each committee's

charter, individual director experience and qualifications, director independence, time commitments and constraints, the results of previous Board or committee evaluations, director tenure, succession planning and refreshment needs, diversity, and such other factors as thought appropriate from time to time.

#### **Information About Our Committees**

Our committees operate under written charters that have been approved by the Board, and each Committee reviews its charter annually and recommends any proposed changes to the Board. Current copies of the charters for all of our committees are available on our website at <a href="http://www.enstargroup.com/corporate-governance">http://www.enstargroup.com/corporate-governance</a>. In addition, any shareholder may receive copies of these documents in print, without charge, by contacting the Corporate Secretary at Enstar Group Limited, P.O. Box HM 2267, A.S. Cooper Building, 4th Floor, 26 Reid Street, Hamilton, HM 11, Bermuda. The primary responsibilities of each of our committees are described below.

#### **Audit Committee**

#### **CHAIR**

#### **MEMBERS**



Robert J. Campbell



B. Frederick Becker



Susan L. Cross



Hitesh Patel

## MEETINGS HELD IN 2023:

7

**INDEPENDENCE** 

**4** out of 4

#### **Additional Information**

The Audit Committee's Report is set forth beginning on page <u>95</u> of this proxy statement.

#### **Primary Responsibilities**

- Overseeing our accounting and financial reporting process, including our internal controls over financial reporting.
- Overseeing the quality and integrity of our consolidated financial statements.
- Engaging and overseeing the Company's independent registered public accounting firm (taking into account the vote on shareholder ratification) and considering the independence, qualifications and performance of our independent auditors.
- Pre-approving compensation, fees and services of our independent auditors and reviewing the scope and results of their audit.
- Reviewing the performance of our internal audit function.
- Reviewing, and where appropriate approving, our internal audit function's audit plan, staffing, budget, responsibilities and performance.
- Reviewing all related party transactions.
- Periodically reviewing our risk exposures and the adequacy of our controls over such exposures in coordination with our Risk Committee.
- Periodically reviewing the adequacy and effectiveness of the controls and procedures (including the level of assurance) applicable to our key ESG disclosures.

#### 2023 Highlights

- Oversaw the recruitment and appointment of a new Chief Audit Executive.
- Oversaw and approved a change in accounting principle related to deferred charge assets in order to better reflect the economics of our run-off transactions, which was effected in the consolidated financial statements included in the Company's 2022 Annual Report on Form 10-K.
- Reviewed continued enhancements to investor disclosures, including our earnings podcasts, investor presentations, and ESG Reports, supporting the further development and execution of our investor relations strategy.
- Confirmed arms' length pricing of significant block share repurchases with CPP Investments and Stone Point, supporting the return of capital to investors.
- Conducted the annual review of the independent auditor relationship and fees, and recommended the retention of PricewaterhouseCoopers LLP as our independent registered public accounting firm for 2024.

#### Independence

- Each member of the Committee is independent as defined in Exchange Act Rule 10A-3, adopted pursuant to the Sarbanes-Oxley Act of 2002, and in accordance with the listing rules of The Nasdaq Stock Market.
- The Board determined that each member of the Committee satisfies the criteria adopted by the SEC to serve as "audit committee financial experts" and each also meets the "financial sophistication" standard of The Nasdaq Stock Market.

#### **Human Resources and Compensation Committee**

#### **CHAIR**



B. Frederick Becker

#### **MEMBERS**



Robert J. Campbell



Hans-Peter Gerhardt



Poul A. Winslow

MEETINGS HELD IN 2023:

6

**INDEPENDENCE** 

**4** out of 4

#### **Additional Information**

Additional information on the Human Resources and Compensation Committee and the role of management in setting compensation is provided below in "Executive Compensation - Compensation Discussion and Analysis."

#### **Primary Responsibilities**

- Overseeing policies and strategies relating to talent, leadership and culture, including diversity, equity, and inclusion.
- Overseeing our management development and succession plans and processes.
- Determining the compensation of our executive officers.
- Establishing our compensation philosophy.
- Overseeing the development and implementation of our compensation programs, including our incentive plans and equity plans.
- Overseeing the risks associated with the design and operation of our compensation programs, policies and practices.
- Periodically reviewing the compensation of our directors and making recommendations to our Board with respect to the adequacy and structure of compensation.
- Maintaining sole authority to retain, terminate and approve fees and other terms of engagement of its compensation consultant and to obtain advice and assistance from internal or external legal, accounting or other advisors.

#### 2023 Highlights

- Reviewed and recommended compensation for executive officers.
- Oversaw long-term incentive plan awards, including reviewing and establishing robust performance metrics.
- Reviewed quarterly updates on executive, and functional progress on individual, corporate scorecard and functional objectives.
- Reviewed Company-wide base salary budget.
- Continued to oversee the Company's human capital and resources strategy, development and monitoring, including quarterly meetings with the CPO.
- Considered shareholder and proxy advisor feedback from engagement sessions, the 2023 Annual Meeting of Shareholders, and publicly available sources focusing on shareholder responsiveness to the 2023 "Say on Pay" vote. Approved enhanced executive compensation disclosures for inclusion in the Company's 2024 Proxy Statement.
- Reviewed director compensation benchmarking against peers.
- Reviewed and recommended changes to the Company's Share Ownership Guidelines, increasing the shareholding requirement for non-executive directors to five times their annual Board cash retainer and disallowing PSUs from counting towards minimum ownership requirements.
- Reviewed succession and development plans for members of senior management.

#### Independence

 The Board determined that each member of the Committee is independent and meets the additional eligibility requirements for Compensation Committee Members set forth in the listing rules of The Nasdaq Stock Market.

#### **Nominating and Governance Committee**

#### **CHAIR**



B. Frederick Becker

#### **MEMBERS**



Sharon A. Beesley



Robert J. Campbell



Myron Hendry



Hitesh Patel

MEETINGS HELD IN 2023:

3

**INDEPENDENCE** 

**5** out of 5

#### **Additional Information**

Additional information regarding the Nominating and Governance Committee and the Company's corporate governance structure and practices is provided above under the Section titled "Corporate Governance" beginning on page 1.

#### **Primary Responsibilities**

- Establishing and overseeing the group's organizational, governance and communication structures and confirming the operating effectiveness of each.
- Establishing director qualification criteria; identifying individuals qualified to become directors; and reviewing any candidates proposed by directors, management or shareholders for appointment or reappointment to the Board.
- Overseeing our Board succession planning process, and recommending annual director nominees to the Board and the Company's shareholders.
- Reviewing the composition and function of the Board and its committees;
   recommending changes thereto; and recommending committee and leadership appointments to the Board.
- Overseeing the annual evaluation of the performance and effectiveness of the Board and its committees, and making any recommendations for improvement.
- Reviewing the composition and effectiveness of the group's material subsidiary boards, and overseeing their adherence to the group's established governance and communication frameworks.
- Advising the Board with respect to corporate governance-related matters.

#### 2023 Highlights

- Reviewed and recommended changes to the Company's Corporate Governance Framework including the adoption of a new Subsidiary Accountability Framework setting minimum and enhanced corporate governance and intragroup communication standards for the Company's subsidiaries.
- Reviewed the composition of the Board and its committees, including progress against aspirational diversity targets and the operating effectiveness of the Board's Diversity Policy, recommending periodic DE&I training and development opportunities for directors.
- Oversaw progress and completion of Board and committee effectiveness enhancement plans resulting from the 2022 annual Board and committee evaluation process.
- Considered shareholder and proxy advisor feedback from engagement sessions, the 2023 Annual Meeting of Shareholders, and publicly available sources.
- Reviewed the Company's director candidate sourcing process against the current and future needs of the Company, its near- and long-term strategy, and industry and competitive landscape.
- Reviewed the ongoing appropriateness of the Company's Bye-laws.

#### Independence

 Each member of the Committee is independent, as required by the listing rules of The Nasdaq Stock Market. Proxy Statement Summary

#### **Risk Committee**

#### **CHAIR**



Hitesh Patel

#### **MEMBERS**



Susan L. Cross



Hans-Peter Gerhardt



Myron Hendry

### MEETINGS HELD IN 2023:

4

#### **INDEPENDENCE**

**4** out of 4

#### **Additional Information**

Additional information regarding the Risk Committee and the Board's oversight of risk is provided below under the Section titled "Board Oversight of Risk" beginning on page 29.

#### **Primary Responsibilities**

- Assisting the Board in overseeing the integrity and effectiveness of the Company's Enterprise Risk Management framework.
- Reviewing and evaluating the risks to which we are exposed, as well as
  monitoring and overseeing the guidelines and policies that govern the
  processes by which we identify, assess, and manage our exposure to risk.
- Reviewing and monitoring our overall risk strategy and Board-approved risk appetite and overseeing any significant mitigating actions required.
- Reviewing the Company's forward-looking risk and solvency assessment and capital management.
- Periodically reviewing and approving the level of risk assumed in underwriting, investment and operational activities.
- Reviewing and monitoring the potential impact of emerging risks.
- Overseeing the Company's ESG risks, strategies, policies, programs and practices.

#### 2023 Highlights

- Monitored progress and achievement of the Company's ESG goals.
- Oversaw the release of the Company's inaugural DE&I Report and the adoption of a weighted average emission intensity limit on the Company's fixed income investment portfolio.
- Oversaw in-depth risk reviews on key topics such as cybersecurity, TPA risk, business continuity, people risk, counterparty credit, reserve concentration, liquidity, and certain insurance supervision priorities.
- Oversaw the ongoing enhancement of our Risk Appetite Framework including investment and ESG risks.
- Oversaw the adoption of a Model Risk Management Policy to supplement our ERM Framework.
- Discussed information security topics and received regular cybersecurity reports and updates on cyber incidents.
- Regularly monitored the solvency and capital position of the Company and select subsidiaries, including capital forecasting.
- Reviewed and discussed emerging risks including risks relating to artificial intelligence, geopolitical tensions, climate change, proposed insurance regulations, and the U.S. debt ceiling.

#### **Investment Committee**

#### **CHAIR**



Robert J. Campbell

#### **MEMBERS**



James D. Carey



Dominic Silvester



Poul A. Winslow

MEETINGS HELD IN 2023:

4

**INDEPENDENCE** 

**2** out of 4

#### **Additional Information**

For additional information regarding how the Investment Committee assists the Board in its oversight of risk, please refer to the summary of our risk oversight structure below under the Section titled "Board Oversight of Risk" beginning on page 29.

#### **Primary Responsibilities**

- Determining our investment strategy.
- Developing and reviewing our investment policies and guidelines and overseeing compliance with these guidelines and various regulatory requirements.
- Overseeing our investments, including approval of investment transactions.
- Reviewing and monitoring the Company's investment performance quarterly and annually against plan and external benchmarks agreed from time to time.
- Overseeing the selection, retention and evaluation of outside investment managers.
- Overseeing investment-related risks, including those related to the Company's cash and investment portfolios and investment strategies.
- Overseeing our internal investment management function.
- Coordinating with other committees of the Board to assist with the implementation of the Company's ESG strategy.
- Reviewing and approving the Company's use of derivatives.

#### 2023 Highlights

- Reviewed and approved the Company's long-term strategic asset allocation and assessed the portfolio's positioning in light of macro uncertainty over the next 12-18 months.
- Reviewed and assessed the results of a survey of 43 managers that manage approximately \$13 billion of the Company's assets for their ESG and DE&I adoption in support of the Company's ESG strategy.
- Reviewed and assessed peer benchmarking study evaluating the Company's 2022 investment returns against those of select peers using publicly available information.
- Approved a private asset backed finance mandate, given the attractiveness of the asset class in the current market environment.
- Received an update on the Investment Department's target operating model, noting the growth in the team's capabilities in correlation to the evolution of the Company's investment portfolio.

#### **Executive Committee**

#### **CHAIR**



Robert J. Campbell

#### **MEMBERS**



Hans-Peter Gerhardt



Paul J. O'Shea<sup>(1)</sup>



Dominic Silvester



Poul A. Winslow

### MEETINGS HELD IN 2023:

0

#### **INDEPENDENCE**

3 out of 5

#### **Additional Information**

For additional information regarding the Executive Committee and its role, please refer to the Committee's charter available on our website at http://www.enstargroup.com/corporate-governance

#### **Primary Responsibilities**

- To exercise the power and authority of the Board when the entire Board is not available to meet, except that the Executive Committee may not authorize the following:
  - the issuance of equity securities of the Company;
  - the merger, amalgamation, or other change in control transaction of the company;
  - the sale of all or substantially all of the assets of the Company;
  - the liquidation or dissolution of the Company;
  - any transaction that, in the aggregate, exceeds 10% of the Company's total assets;
  - any action that requires approval of the entire Board by the Company's Memorandum of Association or the Company's Bye-laws; or
  - any action prescribed by applicable law, rule or regulation, including but not limited to those prescribed by listing rules or SEC regulations (such as those powers granted to the Compensation, Audit, and Nominating and Governance Committees and requiring independent director decisions).

#### 2023 Highlights

- Because our full Board was able to meet throughout the year as needed, the Committee was not required to convene any meetings in 2023.
- Our Board reviewed the Committee's charter in 2023, and determined that the Committee's purpose and composition remain appropriate for the effective functioning of the Board.

#### **BOARD AND COMMITTEE OPERATIONS**

#### **Board Leadership Structure**

Our Board is supportive of objective, independent leadership for itself and each of its committees. Our Board views the active, objective, independent oversight of management as central to effective Board governance, to serving the best interests of our Company and our shareholders, and to executing our strategic objectives and creating long-term value. This support is exemplified in our Board's track record of: maintaining separate roles of Board Chair and Chief Executive Officer since 2011, having an independent director serve as our Board's Chair for more than a decade, and appointing independent directors to serve as chairs of each of the Board's committees for the last seven years.

#### **Independent Board Leadership**

The Board is currently led by an independent director, Robert Campbell, who has served as its Chair since 2011. Our Bye-laws and Corporate Governance Guidelines permit the roles of Board Chair and Chief Executive Officer to be filled by the same or different individuals, although our Board continues to express a preference for the separation of the two roles. This flexibility allows the Board to determine whether the two roles should be combined or separated based upon our Company's evolving needs, strategy, operating environment, shareholder input, and the Board's assessment of its leadership from time to time.

The Board believes that our shareholders are best served at this time by having an independent director serve as Chair. Our Board believes this leadership structure effectively allocates authority, responsibility, and oversight between management and the independent members of our Board. It gives primary responsibility for the operational leadership and strategic direction of the Company to our Chief Executive Officer, while the Chair facilitates our Board's independent oversight of management, promotes communication between senior management and our Board about issues such as company strategy and performance, leadership team development, succession planning, and executive compensation. Our Chair engages with shareholders, and supports the Board's Nominating and Governance Committee's consideration of key governance matters.

The Board recognizes, however, that no single leadership model is right for all companies at all times and that, depending on the circumstances in the future, other leadership models might be appropriate for us. In the event our Board leadership model should change and our Board Chair were to no longer be independent, our Corporate Governance Guidelines provide an established Board Chair succession plan whereby the independent members of the Board will designate an independent director to act as the Lead Independent Director with clearly delineated responsibilities to ensure a minimum level of independent Board leadership is maintained.

#### **Duties of our Board Chair**

The following table outlines the key functions and responsibilities of our Board Chair.

#### **Board Leadership**

- Presiding at meetings of the Board, including executive sessions of the independent directors
- · Calling meetings of the Board
- Soliciting views and feedback from all Board members and prompting engagement

#### **Board Priorities**

- · Focusing on key issues and tasks facing our Company, and on topics of interest to our Board
- Contributing to the annual performance review of the CEO, and participating in succession planning with our Human Resources and Compensation Committee

#### **Board Culture**

- Serving as a liaison between the CEO and executive management team and the Board
- Encouraging rigorous review, debate and challenge
- Providing support, advice, and feedback from our Board to the CEO while respecting executive responsibility
- Assisting our Board, Nominating and Governance Committee, and management in complying with our Corporate Governance Guidelines and promoting corporate governance best practices

#### **Board Performance and Development**

- Promoting the efficient and effective performance and functioning of our Board
- Consulting with our Nominating and Governance Committee on our Board's annual self-evaluation
- Preparing improvement plans to address areas identified during self-evaluation process and monitor progress
- With our Nominating and Governance Committee, consulting in the identification and evaluation of director candidates'
  qualifications and consulting on committee membership and committee chairs

#### **Board Meetings**

- · Planning, reviewing, and approving meeting agendas for our Board
- · Approving meeting schedules to provide for sufficient time for discussion of agenda items
- Advising the CEO and management of the information needs of our Board
- Developing topics of discussion for executive sessions of our Board

#### **Shareholders and Other Stakeholders**

- Consulting and directly communicating with shareholders and other key constituents, as appropriate
- Leading annual shareholder engagement program to discuss executive compensation and corporate governance matters
- Being available for communication with our primary regulators (with or without management present) to discuss the appropriateness of our Board's oversight of management and our Company

#### **Director Attendance at Meetings**

We expect our directors to attend our annual general meeting of shareholders as well as all meetings of the Board and each committee on which they serve, absent extraordinary circumstances. In 2023, our Board held nine meetings and its committees held 24 meetings in aggregate, for a combined total of 33 Board and committee meetings. No incumbent director attended fewer than 75% of the total number of Board and applicable committee meetings held during the year ended December 31, 2023, in each case during the period that such director served. In addition, all directors serving on our Board at the time of our 2023 annual general meeting of shareholders attended the meeting.

Our independent directors also meet privately in executive session led by the Board Chair on a regular basis without our CEO or other members of management present.

#### **Director Orientation and Continuing Education**

We have a comprehensive orientation program for all new directors. This orientation program includes one-on-one meetings with senior management, visits to our headquarters when possible, and extensive written materials to familiarize new directors with our business, financial performance, strategic plans, director and executive compensation programs, and corporate governance policies and practices.

We also offer continuing education to assist directors in enhancing their skills and knowledge to better perform their duties and to recognize, and deal appropriately with, issues that may arise. These programs may be part of regular Board and committee meetings or provided by qualified third parties on various topics. In addition, the Company pays for all reasonable expenses for any director who wishes to attend an external director continuing education program approved by the Board's Chair.

#### **Board and Committee Evaluations**

The Board recognizes that a robust and constructive evaluation process is an essential component of good corporate governance and Board effectiveness. Under the leadership of, and in consultation with, Board and committee Chairs, the Nominating and Governance Committee oversees the annual Board and committee evaluation process as well as the development and monitoring of any remediation plans.

#### **Evaluation Process and Incorporation of Feedback**

Our Board and each of its committees conduct separate annual self-evaluations. Each director evaluates the Board, the committees on which he or she serves, and individual director performance. Our annual evaluations typically cover areas such as: Board and committee efficiency and overall effectiveness; Board and committee composition and structure; performance of Board and committee leadership; director performance; strategic and performance abilities; Board and committee interaction with management; and quality of Board and committee meetings and materials. An overview of our annual Board and committee evaluation process is described below.

Proxy Statement Summary	Corporate Governance	Executive Compensation	Audit Matters	Certain Relationships and Related Party Transactions	Other Matters
Determine Scope, Focus Areas, and Format	members, n with input fi	nanagement, or third rom Board and comm	parties. Each year nittee Chairs, discu	written or oral questions adm r, our Nominating and Gove usses and considers the app roves the selected evaluation	rnance Committee, propriate approach,
Conduct Evaluation	responding effectivenes	to questions designed s and individual direc questionnaires supple	d to elicit informatio ctor performance. In	s participate in the formal ento be used in improving Bon 2023, our Board evaluation one interviews between each	ard and committee was administered
	Director fee	dback solicited from	the formal self-eva	lluation process is discussed	I during Board and

# Respond to Director Input

**Review Feedback** 

management.

In response to feedback from the evaluation process, our Board and committees work to improve the effectiveness of their policies, processes, and procedures. Recent examples include enhancements to meeting materials and agenda topics, committee responsibilities, committee reports to the Board, the Board evaluation process, director on-boarding, director continuing education, and management interaction.

committee meetings and, where appropriate, addressed with individual directors and/or

#### **BOARD OVERSIGHT OF RISK MANAGEMENT**

#### **Risk Management**

Inherent in the Board's responsibilities is an understanding of and effective oversight over the various risks facing the Company. The Board does not view risk in isolation. The Board recognizes that it is neither possible nor prudent to eliminate all risk. Indeed, purposeful and appropriate risk taking is essential for the Company to be competitive on a global basis and to achieve the Company's long-term strategic objectives. Ensuring appropriate governance structures, processes and procedures are in place to provide for effective risk management that is aligned with strategy and embedded throughout our operations is fundamental to the Board. This facilitates:

- understanding critical risks in the Company's business and strategy;
- allocating responsibilities for risk oversight among the full Board and its committees;
- evaluating the Company's risk management processes and whether they are functioning adequately;
- facilitating open communication between management and Directors; and
- fostering an appropriate culture of integrity and risk awareness.

#### **Our Risk Governance Documents**

We are committed to responsible and rigorous risk management and through a comprehensive approach with a defined Enterprise Risk Management Framework ("ERM Framework") and Risk Appetite Framework (collectively, our "ERM Program"). Management and the Board regularly review the ERM Framework and Risk Appetite Framework to promote continuous enhancement and improvement. The ERM Framework sets forth roles, responsibilities, and accountability for the management of risk and describes how our Board oversees the establishment of our risk appetite, including both quantitative limits and qualitative statements and objectives for our activities. This framework of objective, independent Board oversight and management's robust risk management better enables us to serve our clients, deliver long-term value for our shareholders, and achieve our strategic objectives.

Our ERM Framework serves as the foundation for consistent and effective risk management. It outlines the key risks that our Company faces: strategic risk, capital adequacy risk, acquisition/transaction risk, reserving risk, investment risk, liquidity risk, foreign exchange risk, credit/counterparty risk, operational risk, regulatory risk, tax risk, and ESG risk. It describes components of our risk management approach, including our culture of effectively managing risk, risk appetite, risk management processes, and risk management governance structure.

Our Risk Appetite Framework defines the aggregate levels and types of risk our Board and management believe appropriate to achieve our Company's strategic objectives and business plans.

#### **Our Risk Governance Structure**

The Board, with the assistance of its committees, reviews and oversees our ERM Program, including management's implementation of the same. Our risk governance structure is designed to complement our Board's commitment to maintaining an objective, independent Board and committee leadership structure, and to fostering integrity over risk management throughout our Company.

A summary of our risk governance structure is set out below. Further details of our Company's risk management policies, practices and framework are described in "Item. 1 Business - Enterprise Risk Management" of our Annual Report on Form 10-K for the year ended December 31, 2023.

#### **Board of Directors**

Our Board provides objective, independent oversight of risk and:

- Receives regular updates from our Risk Committee and other Board committees, providing our Board with integrated, thorough insight about how our company manages risk.
- Receives regular risk reporting from management including a report that provides updates on how key and emerging risks are being identified, assessed and mitigated. This includes comprehensive independent risk reviews of strategic initiatives (e.g. acquisitions).
- Periodically holds stand-alone sessions at (and between) Board meetings to discuss the risks that are considered prevailing or urgent, including those identified in management's report on key risks. Examples of key risk stand-alone discussion topics include risks related to information security, cybersecurity, sustainability, and human capital management (including diversity, equity and inclusion).
- Oversees senior management's development and implementation of our ERM Framework, our Risk Appetite Framework, and our capital, strategic, and financial operating plans.
- Oversees directly and through committees our financial performance, execution against capital, strategic, and financial operating plans, compliance with risk appetite parameters, and the adequacy of internal controls, each of which our management monitors.
- Directly oversees legal and compliance risk, and regularly receives updates from management on legal and compliance riskrelated matters such as those arising from litigation.
- Considers risk when reviewing material transactions and in connection with strategic planning and other matters.
- Reviews and approves our ERM Framework and Risk Appetite Framework annually or more frequently in connection with material changes in the Company's risk profile.

#### → Risk Committee

Our Risk Committee has primary committee responsibility for overseeing the ERM Framework, our overall risk appetite, and material risks facing our company. The Committee regularly receives updates from management on risk-related matters and risk reporting from management and management risk committees, including a report that addresses and provides updates on key and emerging risks. The Committee also oversees senior management's development of our ERM Framework and Risk Appetite Framework, and management's alignment of our risk profile to our capital, strategic and operating plans. In addition, our Risk Committee approves our ERM Framework and Risk Appetite Framework on an annual basis and recommends them to the Board for approval.

#### → Audit Committee

Our Audit Committee oversees the Company's internal controls over financial reporting. The Committee receives direct reports on internal controls from the Company's Internal Audit leadership, who meets with the Committee on a quarterly basis and maintains an open dialogue with the Committee's Chair.

#### → Human Resources and Compensation Committee

Our Human Resources and Compensation Committee oversees the development of our compensation policies and practices, which are designed to balance risk and reward in a way that does not encourage unnecessary or excessive risk-taking by our employees. The Committee also oversees and supports the Board in management succession planning.

#### → Nominating and Governance Committee

Our Nominating and Governance Committee provides additional risk management oversight for corporate governance matters, including with respect to reviewing Board and Committee composition, and the Company's relations with shareholders.

#### → Investment Committee

Our Investment Committee provides additional risk management oversight for investment risk. The Committee regularly evaluates and tests the Company's investment portfolio and investment strategies under various stress scenarios, oversees compliance with investment guidelines (which assists the Company in monitoring its investment-related risks), and it monitors and evaluates the Company's internal investment management department and external investment managers.



#### **Role of Management**

While the Board and its committees oversee the ERM Program, the Company's Risk Management function, headed by the Group Chief Risk Officer ("CRO"), is responsible for designing and operationalizing the various components of the ERM Framework throughout the group. The Company has robust internal processes and an effective internal control environment that facilitates the identification and management of risks and regular communication with the Board. This includes an enterprise risk management system utilizing a 'Three Lines Model' with the first line comprising management designed and owned processes and controls, the second line comprising various risk, controls and compliance oversight functions established by management, and the third line comprising independent assurance from our Internal Audit function. Management communicates routinely with the Board, Board committees and individual directors on the significant risks identified and how they are being managed. To ensure independence, our CRO reports to the CEO and has direct access to the Chair of our Risk Committee. Additionally, our CRO participates in Board, Risk Committee, Audit Committee, and Investment Committee meetings. Our Chief Audit Executive also reports directly to the Audit Committee.

#### **Selected Areas of Oversight**

#### INFORMATION SECURITY



The Board, directly and through the Risk Committee, maintains oversight over the Company's management of information security and cybersecurity risk. Primary responsibility for the Board's role in oversight of the Company's management of cybersecurity risk is delegated to the Risk Committee. The Risk Committee is responsible for reviewing, discussing with management, and overseeing the Company's data privacy, information technology and security and cybersecurity risk exposures. The Company employs a multilayered, proactive approach to identify, evaluate, mitigate and prevent potential cyber and information security threats through its information security program, which is integrated into the Company's broader ERM program. The Company's information security program is supervised by our Global Chief Information Officer (CIO) and our Global Head of Information Security (GHIS). Our CIO and GHIS provide regular updates on cybersecurity risk and our information security program to the Risk Committee. These reports typically occur on a quarterly basis and include updates on current cyber risks, cybersecurity strategies and initiatives, event preparedness, the status of projects to strengthen our information security program, and the emerging cybersecurity threat landscape.

#### **HUMAN CAPITAL MANAGEMENT**



The Board is actively engaged in overseeing senior management development and succession as well as the Company's key human capital management strategies. The Human Resources and Compensation Committee oversees succession planning, talent optimization initiatives, HR strategy, incentive compensation, and progress related to DE&I. The Nominating and Governance Committee oversees director succession planning. Both committees provide reports and feedback to the full Board for its collective review and discussion.

#### **ENVIRONMENT**



The Risk Committee oversees the management of long-term risks posed by climate change, including specific actions performed or to be performed to address the risks that climate changes poses to the Company. In addition, the Risk Committee reviews our sustainability programs and goals related to determining and reducing our climate impact in our operations and monitors our progress toward achieving such goals.



#### INTERNAL CONTROLS AND PROCEDURES

The Board's risk governance framework supports the Audit Committee's oversight of the Company's internal controls and procedures. Our internal control system is supported by a program of internal audits and appropriate reviews, written policies and guidelines, and compliance training.

#### **ENVIRONMENTAL, SOCIAL AND GOVERNANCE MATTERS**

Enstar has long emphasized corporate responsibility. Engagement with our shareholders has demonstrated that, although interest in ESG issues has existed for quite some time, there is a growing trend towards greater oversight, integration and reporting by companies on these issues. Many of the shareholders continue to express an interest in learning more about our ESG initiatives. We have placed increased emphasis on the importance of ESG to deliver the Company's strategy for the benefit of its shareholders while recognizing our role in the wider community, and providing stakeholders with regular and transparent reporting regarding the Company's ESG impacts. We are in the process of publishing our third annual ESG Report, Sustainability (SASB) Report, and Climate Change (TCFD) Report, along with our second annual Diversity, Equity, and Inclusion ("DE&I") Report, which forms part of our larger ESG Report this year. These disclosures will reflect the continuing progress of our ESG journey. For more information regarding our ESG initiatives and related matters or to obtain copies our annual ESG reports, please visit the "Sustainability" section of our corporate website.

#### **ESG Strategy**

Enstar's ESG strategy is informed by a materiality assessment, and focused on three primary areas:



## Addressing Climate Change

Understand and mitigate the three major types of climate risk which may affect the sustainability of our business including insurance contracts we may assume.



#### Sustainable Investing

Explore and improve the sustainable impact of our investment activities while maintaining our objective of obtaining the highest possible level of risk-adjusted investment returns consistent with the preservation of capital, liquidity, and prudent diversification.



## Developing our Human Capital

Support a diverse, equitable and inclusive workforce to become an employer of choice that draws strength, opportunities, and financial growth from the diversity of our workforce.

#### 2023 ESG Highlights

Select achievements from our 2023 ESG program are highlighted below:



We continued to strengthen our ESG reporting and risk management processes, embedding ESG considerations into relevant risk frameworks. We also established an ESG Scorecard for our reporting, enabling us to demonstrate our progress in this area over time.



We expanded our environmental reporting to include our first-ever disclosure of the Company's Scope 3 greenhouse gas emissions, excluding those associated with our investment performance. We also completed our first submission to CDP and received a 'C' score, in line with the global average for the 2023 Climate Change questionnaire.



We increased our total community contribution from 2022. We established new charity partnerships in Bermuda and the United Kingdom, and almost half of our employees globally took part in our company-sponsored volunteering program, a record level since the program's inception.



We continued our long-term DE&I vision, mission, and strategy, which includes five-year objectives across five strategic pillars. We also expanded our people reporting to include our first ever disclosure of global ethnicity data, and introduced ESG metrics into all employees' bonus plans.

#### **CODE OF CONDUCT**

We have adopted a Code of Conduct that applies to all of our directors and employees, including all senior executives and financial officers. A copy of our Code of Conduct is available on our website at http:// www.enstargroup.com/corporate-governance by clicking on "Code of Conduct."

In addition, any shareholder may receive a copy of the Code of Conduct or any of our committee charters in print, without charge, by contacting Investor Relations at Enstar Group Limited, P.O. Box HM 2267, A.S. Cooper Building, 4th Floor, 26 Reid Street, Hamilton, HM 11, Bermuda. We intend to post any amendments to our Code of Conduct on our website. In addition, we intend to disclose any waiver of a provision of the Code of Conduct that applies to our senior executives and financial officers by posting such information on our website or by filing a Form 8-K with the SEC within the prescribed time period. No such waivers currently exist.

#### SHAREHOLDER ENGAGEMENT AND COMMUNICATIONS WITH OUR BOARD

#### Shareholder Engagement

In an effort to continuously augment our corporate governance and compensation processes and communications, we participate in annual engagements with our diverse shareholder base in an effort to foster long-term relationships with all of our investors and maintain channels for open communication as a means of sharing twoway feedback.

In addition, we consistently seek feedback from the investment community to share with our management team and Board to deepen their understanding of shareholder concerns.

#### **Shareholder Engagement and Communication Cycle**



- Hold annual shareholder meeting which is conducted virtually and easily accessible to all shareholders given our location in Bermuda.
- Board reviews vote outcomes of annual shareholder meeting.
- 2nd Quarter Earnings and Audio Update.
- Publish Mid-Year Review Investor Presentation and deliver investor presentations at respected industry conferences.

- **Board considers** potential corporate governance or executive compensation changes.
- Consider potential topics of discussion in preparation for annual shareholder engagement and proxy advisor meetings.
- On occasion, we may engage with certain shareholders or proxy advisory firms offcycle.
- 3rd Quarter Earnings and Audio Update.

- We use the feedback from discussions with shareholders and proxy advisors in considering changes to governance and compensation practices.
- Launch formal annual engagement program targeting shareholders that hold approximately 1% or more of our outstanding voting shares and proxy advisory firms to engage in discussions about our governance and compensation practices.
- 4th Quarter and Full Year Earnings and Audio Update.
- Publish Full-Year Review Investor Presentation and deliver investor presentations at respected industry conferences.

#### Spring

- Publish proxy statement and disclosure based on shareholder and proxy advisor feedback.
- Begin preparations for annual shareholder meeting.
- 1st Quarter Earnings and Audio Update.
- Publication of ESG, Sustainability (SASB), DE&I, and Climate Change (TCFD) Reports.

#### **Shareholder Engagement and Communication in Practice**

Led by our Board Chair (Mr. Campbell) and the Chair of both the Human Resources and Compensation Committee and the Nominating and Governance Committee (Mr. Becker), we spoke with a number of shareholders in 2024 representing approximately 23% of our outstanding voting ordinary shares as of December 31, 2023 and invited conversations with additional significant shareholders representing approximately 5% of our outstanding voting ordinary shares, who advised that they did not feel a need to meet with us this year. We also spoke to two major proxy advisory firms. Directors whose firms represent an additional 15% of our outstanding voting ordinary shares as of December 31, 2023 are actively involved in our Board's oversight of compensation and governance matters, and were not included in the engagement program.

Topics discussed in engagement meetings with shareholders typically include governance practices, board composition and effectiveness, executive compensation, and our ESG program. The results of our shareholder engagement program are shared with the Board, our Human Resources and Compensation Committee, and our Nominating and Governance Committee.

Further details regarding our shareholder engagement program and actions taken by the Company in response to shareholder feedback may be found under "Executive Compensation - Compensation Discussion & Analysis - Results of Shareholder Vote on Compensation and Shareholder Engagement" beginning on page 45.

#### Communications with the Board

Shareholders and other interested parties may send written communications directed to the Board, a committee of the Board, the Board's Chair, a committee Chair, independent directors as a group or an individual director, by mail to the address specified in this section. The notice may specify whether the communication is directed to the entire Board, to the independent directors, or to a particular Board committee or individual director.



Our Corporate Secretary's office will review any communications sent to the Board and provide the Board with a summary and copies of communications that relate to the functions of the Board or a Board committee or that otherwise warrant Board attention. In addition, the Office of the Corporate Secretary may forward certain communications only to the Board's Chair, the Chair of the relevant Board committee or the individual Board member to whom a communication is directed. Concerns relating to the Company's accounting, internal accounting controls or auditing matters will be referred directly to members of the Audit Committee. Those items that are unrelated to the duties and responsibilities of the Board or its committees may not be provided to the Board by the Office of the Corporate Secretary, including, without limitation, business solicitations, advertisements and surveys; requests for donations and sponsorships; job referral materials such as resumes; unsolicited ideas and business proposals; and material that is determined to be illegal or otherwise inappropriate.

Corporate

#### **OUR EXECUTIVE OFFICERS**

Management of the Company is led by our executive officers. The following table presents information regarding our executive officers as of the date of this proxy statement.



#### **Dominic Silvester** Chief Executive Officer

#### **Biographical Information**

Dominic Silvester has served as a director and the Chief Executive Officer of the Company since its formation in 2001. In 1993, Mr. Silvester began a business venture in Bermuda to provide run-off services to the insurance and reinsurance industry. In 1995, the business was assumed by Enstar Limited, which is now a subsidiary of the Company, and for which Mr. Silvester has since then served as Chief Executive Officer. Prior to co-founding the Company, Mr. Silvester served as the Chief Financial Officer of Anchor Underwriting Managers Limited from 1988 until 1993.

Officer Since: 2001 Age: 63



#### **Orla Gregory** President

#### **Biographical Information**

Orla Gregory was appointed President in March 2023. She previously served as our Chief Operating Officer from July 2016 to March 2023 and concurrently as our Chief Financial Officer from September 2021 to March 2023. Since joining us in 2003, Ms. Gregory has held increasingly senior roles, including Chief Integration Officer from 2015 to 2016, Executive Vice President of Mergers and Acquisitions of our subsidiary, Enstar Limited, from 2014 to 2015, Senior Vice President of Mergers and Acquisitions from 2009 to 2014, and Financial Controller from 2003 to 2009. Ms. Gregory previously served as a Financial Controller of Irish European Reinsurance Company Ltd. in Ireland, an Investment Accountant with Ernst & Young Bermuda, and as a Financial Accountant for QBE Insurance & Reinsurance (Europe) Limited.

Officer Since: 2015 Age: 50



#### Nazar Alobaidat Chief Investment Officer

#### **Biographical Information**

Nazar Alobaidat joined the Company as Chief Investment Officer in 2016. He formerly served as Managing Director and CIO of AIG Property Casualty's U.S., Canada and Bermuda regions and was with AIG from 2009-2016. Prior to that, he served as Vice President within the investment banking division of Lehman Brothers and Barclays Capital, specializing in derivatives and financing transactions for corporate clients of the investment bank. He previously served in the capital markets group of Deloitte from 2001-2006. Mr. Alobaidat is a Certified Public Accountant with a master's degree from the University of Florida.

Officer Since: 2019 Age: 46



#### Paul Brockman Chief Operating Officer & Interim CEO of Enstar (EU) Limited

#### **Biographical Information**

Paul Brockman was appointed Interim CEO of Enstar (EU) Limited ("Enstar EU") in January 2024, in addition to his role as Group Chief Operating Officer, which he has held since March 2023. Mr. Brockman joined the Company in 2012 and has held several senior positions during this time, including as Group Chief Claims Officer from September 2020 to January 2024, and as President and Chief Executive Officer of Enstar (US) Inc. ("Enstar US") from July 2016 to September 2020. He also served as President and Chief Operating Officer of Enstar US from November 2014 to July 2016, and as Senior Vice President, Head of Commutations for Enstar US from October 2012 to November 2014. Before joining the Company, he worked as Head of Reinsurance for Resolute Management Services UK Ltd. in its London office from April 2007 to October 2012 and, from April 2001 to April 2007, he worked as Manager of Reinsurance Cash Collection and Debt Litigation within the reinsurance asset division of Equitas Management Services Ltd in London.

Officer Since: 2016 Age: 51



#### Audrey Taranto General Counsel

#### **Biographical Information**

Audrey Taranto has served as General Counsel since February 2019. From June 2017 to February 2019, she served as Group Head of Legal and from to April 2012 to June 2017 as SVP, Securities Counsel. She continues to serve as the Company's Corporate Secretary, a position she has held since 2012. Prior to 2012, she was Senior Counsel and Assistant Corporate Secretary at Cigna Corporation and an Associate in the corporate department of Drinker Biddle & Reath LLP.

Officer Since: 2020 Age: 44



#### Matthew Kirk Chief Financial Officer

#### **Biographical Information**

Matthew Kirk was appointed Chief Financial Officer in March 2023. Mr. Kirk, who joined the Company in April 2020, served as Group Treasurer from April 2020 to February 2023, where he was responsible for raising and efficiently allocating capital and liquidity across the Group. Previously, Mr. Kirk held executive roles at Sirius International Insurance Group, including Group Treasurer and Head of Investor Relations, and President, Managing Director of Sirius Investment Advisors. Mr. Kirk was also an Assurance and Business Advisory Manager at Arthur Andersen. Mr. Kirk holds a B.S. in Accounting from the University of Delaware and an MBA from Columbia University. He is also a Certified Public Accountant (inactive).

Officer Since: 2022 Age: 50



#### David Ni Chief Strategy Officer

#### **Biographical Information**

David Ni was appointed Chief Strategy Officer in May 2022. Mr. Ni, who joined the Company in 2019, served as Executive Vice President, Mergers & Acquisitions from 2019 to 2022. Prior to joining the Company, Mr. Ni spent his career as an investment banker working in the U.S. and in Asia, and was a Managing Director at Deutsche Bank with responsibility for leading M&A in financial services. Prior to that, he was with Goldman Sachs for more than 10 years covering the financial services sector. Mr. Ni graduated with a Bachelor's degree from Harvard.

Officer Since: 2022 Age: 40



#### Laurence Plumb Chief of Business Operations

#### **Biographical Information**

Laurence Plumb was appointed Chief of Business Operations in May 2022. Mr. Plumb, who joined the Company in April 2020, served as Director of Operational Performance from April 2020 to May 2021, and Deputy Group COO from May 2021 to May 2022. Previously, Mr. Plumb worked in Financial Services in London for more than 13 years, focused on Financial Planning and Analysis and Capital Management at the Global Health Insurer BUPA and at RSA Insurance Group. He trained in Deloitte's Insurance and Investment Management Audit Practice and is a Fellow Chartered Accountant (FCA) of the Institute of Chartered Accountants in England and Wales (ICAEW). Mr. Plumb graduated with a Master's degree in Modern Languages from Cambridge University.

Officer Since: 2022 Age: 40



#### Seema Thaper Chief Risk Officer

#### **Biographical Information**

Seema Thaper was appointed Chief Risk Officer in September 2021. Ms. Thaper, who joined the Company in July 2019, served as Deputy Chief Transaction Actuary from July 2019 to January 2020, and as Chief Transaction Actuary from January 2020 to September 2021. Prior to joining the Company, Ms. Thaper was a Director in Deloitte's Actuarial Insurance practice leading the UK General Insurance Actuarial Advisory team. With more than 15 years of consulting experience before joining us, her work has spanned across a broad cross section of the P&C Insurance market. Ms. Thaper is a Fellow of the Institute and Faculty of Actuaries.

Officer Since: 2022 Age: 43

#### **DIRECTOR COMPENSATION**

Our Human Resources and Compensation Committee is responsible for periodically reviewing and making recommendations to our Board regarding all matters pertaining to compensation paid to directors for Board, Board leadership and committee service. The Human Resources and Compensation Committee conducts a comprehensive review of non-employee director compensation biennially. Directors who are employees of the Company receive no fees for their services as directors.

In making non-employee director compensation recommendations, the Human Resources and Compensation Committee takes various factors into consideration, including, but not limited to, the responsibilities of directors and committee members generally, the responsibilities of Board and committee chairs, and the amount of compensation paid to directors by comparable companies. The charter of the Human Resources and Compensation Committee also authorizes the Committee to engage and work with our independent compensation consultant in connection with its review and analysis of director compensation, if and when it deems appropriate. The Board reviews the recommendations of the Human Resources and Compensation Committee and determines the form and amount of director compensation.

Effective January 1, 2022, we revised the structure and amounts of our director retainer fees and removed meeting fees following a comprehensive review completed by the Human Resources and Compensation Committee during 2021. The amounts remained the same for 2023. The Human Resources and Compensation Committee again undertook a comprehensive review of the director compensation program in 2023 and determined it was appropriate to revise the amount of the annual retainer fee for non-employee directors other than the Chairman of the Board, increasing it from \$200,000 to \$250,000, payable half in cash and half in restricted ordinary shares subject to a one-year vesting period, effective January 1, 2024.

#### **Annual Director Compensation Program**

In 2023, our director compensation program included:

- a retainer payable quarterly for non-employee directors, and additional retainers payable quarterly for the Chairman of the Board, committee chairs and committee members; and
- an equity retainer payable annually in the form of restricted ordinary shares with a one-year vesting period for non-employee directors and the Chairman of the Board.

Our director, Board leadership and committee retainer fees in place as of December 31, 2023 are set forth below. Committee retainer fees differ due to workload and composition of each committee and are periodically evaluated by the Human Resources and Compensation Committee.

2023 Retainer Fees <sup>(1)</sup>	Annual Amounts Payable
Non-Employee Directors <sup>(2)</sup>	\$200,000
Chairman of the Board <sup>(3)</sup>	\$350,000
Audit Committee Chair	\$35,000
Audit Committee Member	\$15,000
Human Resources and Compensation Committee Chair	\$25,000
Human Resources and Compensation Committee Member	\$10,000
Risk Committee Chair	\$20,000
Risk Committee Member	\$10,000
Investment Committee Chair	\$15,000
Investment Committee Member	\$10,000
Nominating and Governance Committee Chair	\$15,000
Nominating and Governance Committee Member	\$8,000

<sup>(1)</sup> Committee Member retainer fees are not payable to the chair of such committee or any member who is an employee of the Company.

#### **Deferred Compensation Plan**

The Amended and Restated Enstar Group Limited Deferred Compensation and Ordinary Share Plan for Non-Employee Directors (the "Deferred Compensation Plan") provides each non-employee director with the opportunity to elect (i) to defer receipt of all or a portion of his or her cash or equity compensation until retirement or termination and (ii) to receive all or a portion of his or her cash compensation for services as a director in the form of our ordinary shares instead of cash.

Non-employee directors electing to defer compensation have such compensation converted into share units payable as a lump sum distribution after the director leaves the Board. The lump sum share unit distribution is made in the form of ordinary shares, with fractional shares paid in cash. Non-employee directors electing to receive compensation in the form of ordinary shares receive whole ordinary shares (with any fractional shares payable in cash) as of the date compensation would otherwise have been payable. A director's participation in the Deferred Compensation Plan does not affect the vesting schedule of the equity portion of the retainer fees described above.

<sup>(2)</sup> The Non-Employee Director retainer fee is payable to all non-employee directors other than the Chairman of the Board. The Non-Employee Director retainer fee is payable half in cash and half in restricted ordinary shares subject to a one-year vesting period.

<sup>(3)</sup> The Chairman of the Board retainer fee is payable half in cash and half in restricted ordinary shares subject to a one-year vesting period.

#### **Director Compensation Table**

The following table summarizes the 2023 compensation of our non-employee directors who served during the year.

Name <sup>(1)</sup>	Fees Earned or Paid in Cash <sup>(2)(3)</sup>	Stock Awards <sup>(4)</sup>	Total
Robert J. Campbell	\$243,000	\$175,000	\$418,000
B. Frederick Becker	\$155,000	\$100,000	\$255,000
Sharon A. Beesley	\$108,000	\$100,000	\$208,000
James D. Carey <sup>(5)</sup>	\$110,000	\$100,000	\$210,000
Susan L. Cross	\$125,000	\$100,000	\$225,000
Hans-Peter Gerhardt	\$120,000	\$100,000	\$220,000
Myron Hendry	\$118,000	\$100,000	\$218,000
Paul J. O'Shea <sup>(6)</sup>	\$75,000	\$108,333	\$183,333
Hitesh Patel	\$143,000	\$100,000	\$243,000
Poul A. Winslow	\$120,000	\$100,000	\$220,000

- (1) Dominic Silvester and Orla Gregory are not included in this table as they are employees of the Company and thus received no compensation for their services as directors. For information on the compensation received by Mr. Silvester or Ms. Gregory as employees of the Company, see "Executive Compensation."
- (2) Director fees listed in this column may be deferred by directors under the Deferred Compensation Plan.
- (3) Share units (rounded to the nearest whole share) acquired in lieu of the cash compensation portion of director retainer fees for 2023 under the Deferred Compensation Plan were as follows: (a) Mr. Campbell 1,023 units; (b) Mr. Carey 463 units; and (c) Mr. Patel 482 units. Total share units under the Deferred Compensation Plan held by directors as of the record date are described in the footnotes to the Principal Shareholders and Management Ownership table. Mr. Gerhardt received 503 ordinary shares in lieu of fees earned in cash for 2023.
- (4) This column lists the aggregate grant date fair value of Enstar restricted ordinary shares awarded to directors as part of their Board retainer and Chairman of the Board retainer, computed in accordance with FASB Accounting Standards Codification (ASC) Topic 718. The value of the restricted ordinary shares is determined based on the closing price of our ordinary shares on the grant date. For information on the valuation assumptions with respect to awards made, refer to Note 22 to our consolidated financial statements for the year ended December 31, 2023, as included in our Annual Report on Form 10-K for the year ended December 31, 2023. The amounts above reflect the grant date fair value for these awards, excluding the accounting effect of any estimate of future forfeitures, and do not necessarily correspond to the actual value that might be recognized by the directors. Restricted ordinary shares are subject to a one-year vesting period and are forfeited in their entirety if a director leaves the Board prior to the vesting date. Restricted ordinary share awards listed in this column may be deferred by directors under the Deferred Compensation Plan in the form of restricted share units, subject to the same one-year vesting period ("RSUs"). The number of restricted ordinary shares or RSUs (rounded to nearest whole share) acquired by our directors during 2023 was as follows: (a) Mr. Campbell 753 RSUs; (b) Mr. Becker 430 restricted ordinary shares; (c) Ms. Beesley 430 restricted ordinary shares; (d) Mr. Gerhardt 430 RSUs; (e) Ms. Cross 430 restricted ordinary shares; (f) Mr. Gerhardt 430 restricted ordinary shares; (g) Mr. Hendry 430 RSUs; (h) Mr. O'Shea 466 restricted ordinary shares; (i) Mr. Patel 430 RSUs; and (j) Mr. Winslow 430 RSUs. Fractional amounts are payable in cash at the time of vesting. Total restricted ordinary shares and RSUs held by directors as of the record date are described in the footnotes to the Principal Shareholders and Management Ownership table.
- (5) Mr. Carey holds fees accrued for his service as a director solely for the benefit of Stone Point Capital, of which he is President.
- (6) Mr. O'Shea retired from his role as President of the Company effective March 1, 2023. Mr. O'Shea was compensated as a non-employee director commencing on equal date.

**Other Matters** 

Proxy Statement Corporate Executive Summary Governance Compensation Audit Matters Certain Relationships and Related Party Transactions Other Matters

# **Executive Compensation**

Proposal No. 2 – Advisory Vote to Approve Executive Compensation	42
Compensation Discussion and Analysis	43
Executive Compensation Tables	75
Equity Compensation Plan Information	87
Pay Versus Performance	87
CEO Pay Ratio	92

Proxy Statement

Corporate

**Executive** Compensation

Audit Matters

Certain Relationships and Related Party Transactions

#### **Proposal 2:**

# **Advisory Vote to Approve Executive Compensation**

#### WHAT AM I VOTING ON?

Shareholders are being asked to approve, on an advisory basis, the compensation of the Named Executive Officers as described in the <u>Compensation Discussion and Analysis</u> beginning on page <u>43</u> and the <u>Executive Compensation Tables</u> beginning on page <u>75</u>.

#### RECOMMENDATION



The Board recommends a vote FOR the advisory vote to approve executive compensation

#### **ADDITIONAL INFORMATION**

We hold an advisory vote on our executive compensation each year. Accordingly, we are asking our shareholders to cast an advisory vote to approve the compensation of our executive officers as disclosed in this proxy statement.

Before you vote, we urge you to read the Compensation Discussion and Analysis and the Executive Compensation Tables sections of this proxy statement for additional details on our executive compensation, including its governance, framework, components, and the compensation decisions for our named executive officers for 2023.

As an advisory vote, the results of this vote will not be binding on the Board or the Company. However, the Board values the opinions of our shareholders, and will carefully consider the outcome of the vote when making future decisions on the compensation of our executive officers and our executive compensation principles, policies and procedures.

We ask our shareholders to approve the compensation of our executive officers by voting "FOR" the following resolution:

"RESOLVED, that the Company's shareholders approve, on an advisory basis, the compensation of the executive officers, as disclosed in the Company's proxy statement for the 2024 Annual General Meeting of Shareholders pursuant to the compensation disclosure rules of the Securities and Exchange Commission, including the Compensation Discussion and Analysis, the Summary Compensation Table and the other related tables and disclosure."

#### **COMPENSATION DISCUSSION AND ANALYSIS**

This Compensation Discussion and Analysis ("CD&A") provides a summary of our executive compensation philosophy and programs and describes the compensation decisions we have made under these programs and the factors considered in making those decisions. Our executive compensation programs support the Company's growth strategy and are aligned to create long-term shareholder value. This CD&A and the Executive Compensation Tables focus on compensation of our Named Executive Officers ("NEOs") for 2023. Contributions by each of our NEOs in 2023 are described more fully in this CD&A.

#### **Our NEOs**



**Dominic Silvester**Chief Executive Officer ("CEO") and co-founder



Matthew Kirk<sup>(1)</sup> Chief Financial Officer ("CFO")



**Orla Gregory**<sup>(2)</sup>
President (also served as CFO during 2023)



**David Ni**Chief Strategy Officer ("CSO")



Paul Brockman<sup>(3)</sup>
Chief Operating Officer & Interim CEO of Enstar (EU) Limited ("COO")



Nazar Alobaidat Chief Investment Officer ("CIO")

- (1) Matthew Kirk, previously the Company's Treasurer, was appointed as CFO effective March 2, 2023.
- (2) Orla Gregory, previously CFO, was appointed as President effective March 2, 2023.
- (3) Paul Brockman was appointed as our COO effective March 2, 2023. He also served as Chief Claims Officer through 2023, a position he has held since September 2020.

#### **Company Performance**

In 2023, the Company delivered net income attributable to ordinary shareholders of \$1.1 billion, return on equity of 24.2%, and growth in book value per share of 31.0%. This result was driven by total investment return of \$1.3 billion, net investment income of \$647 million, and favorable run-off liability earnings of \$131 million. The Company also achieved strategic and operational successes, completing several significant transactions, including a \$2 billion loss portfolio transfer with longstanding partner QBE and a bespoke transaction with AIG to provide protection on its retained exposure to adverse development on loss reserves following the sale of an operating subsidiary. We also

successfully generated and managed excess capital, repurchasing a total \$532 million of shares in 2023 at prices that were accretive to our book value.

The graphs below show our performance versus the peer median in growth in book value per common share (compounded annually) during the three- and one-year periods ended December 31, 2023 and return on equity for the same time periods. Although relative performance metrics are not built into our incentive programs because of the unique nature of our business (as described in "- Peer Group" below), our Human Resources and Compensation Committee (the "Compensation Committee") monitors our performance versus our peers for background information purposes.



\*Source: Publicly filed financial information for peer company data. Peer group includes the companies selected as our peers by our Human Resources and Compensation Committee, as described in "- Peer Group."

#### **Objectives of our Executive Compensation Program**

Our Compensation Committee is responsible for establishing the philosophy and objectives of our executive compensation program, designing and administering the various elements of our executive compensation program, and assessing the performance of our executive officers and the effectiveness of our compensation program.

We operate in a competitive and rapidly evolving industry, and we believe that the skill, talent, judgment, and dedication of our executive officers are critical to increasing the long-term value of the Company. Despite the exit of some companies from the legacy market, the acquisition and management of companies and portfolios in run-off continues to be competitive. Attracting, retaining and properly incentivizing key executives and employees in this competitive environment remains a priority for the Board and the Compensation Committee.

We therefore strive to maintain an executive compensation program that will:

- incentivize performance consistent with clearly defined corporate objectives;
- align our executives' long-term interests with those of our shareholders;
- competitively compensate our executives; and
- retain and attract qualified executives to drive our long-term success.

We have long identified growing our book value per share and return on equity as our key corporate objectives, and we believe that long-term growth in book value and consistent returns on equity are important measures of our financial performance. Success in delivering on these measures is driven primarily by growth in our net earnings, which is in turn driven in large part by: (i) successfully pricing and completing new run-off transactions; (ii) effectively managing claims to generate run-off liability earnings; (iii) effectively managing our investments to deliver attractive risk-adjusted returns; and (iv) prudently managing our capital.

#### **2023 Financial Metrics**

For 2023, we used several financial metrics in our annual and long-term incentive compensation programs, which include: (i) Adjusted Return on Equity ("Adjusted ROE"), (ii) three-year growth in Fully Diluted Book Value per Share ("FDBVPS"), and (iii) three-year average Adjusted ROE. Adjusted ROE and FDBVPS are non-GAAP financial measures that we disclose for investors to use in evaluating the performance of our business. For a complete description of these financial measures and a reconciliation to the related GAAP figure refer to Appendix A - "Non-GAAP Financial Measures."

**Other Matters** 

Proxy Statement Corporate Executive Summary Governance Compensation Audit Matters Certain Relationships and Related Party Transactions Other Matters

#### **Roles of Executive Officers**

The Compensation Committee makes compensation determinations for all of our executive officers. As part of the determination process for 2023, Mr. Silvester, our CEO, assessed our overall performance and the individual contribution of each member of the executive leadership team, providing commentary to the Compensation Committee. Mr. Silvester also reviewed the prior year's compensation and made recommendations for salary adjustments and annual incentive awards for each executive officer, taking into consideration each executive's achievement of his or her operational performance objectives. The Compensation Committee meets in executive session without executive officers to evaluate the recommendations, review the performance of all of the executive officers, discuss CEO compensation, and make final compensation decisions.

Ms. Gregory, our President, attends portions of the meetings of our Compensation Committee to provide information relating to our financial results and plans, performance assessments of our executive officers, human resources strategies and other personnel-related data, and she supports Mr. Silvester in preparing recommendations to the Compensation Committee.

#### Results of Shareholder Vote on Compensation and Shareholder Engagement

At last year's annual general meeting held on June 1, 2023, our shareholders approved the compensation of our executive officers with 63% of the total votes cast in favor of the proposal. The Compensation Committee strives for a higher level of shareholder approval, and we focused our engagement efforts in early 2024 to understand shareholder concerns and facilitate continued dialogue between shareholders and our Compensation Committee members.

We have a long-standing shareholder outreach program in which we routinely interact with shareholders and two major proxy advisory firms on a number of matters, including executive compensation. We have taken, and continue to take, the feedback we receive from our shareholders and advisory firms into account in making compensation decisions and designing future compensation programs. The timing, structure, and participants of our shareholder engagement program are detailed in "Corporate Governance - Shareholder Engagement" above.

Specific shareholder comments relating to compensation practices and the Compensation Committee's responses are set forth below.

#### **Shareholder Comment**

#### **Compensation Committee Action / Rationale**

Explain rationale for use of LTI awards that are not expected to be part of an annual grant cycle

The CD&A summarizes the rationale for long-term equity incentive ("LTI") award practices, including for those executives who do not receive annual LTI awards primarily for legacy reasons, like the CEO and President, and for executives who received an off-cycle, "cliff" vesting RSU award in 2023. We are committed to continue to describe the rationale for any future off-cycle grants.

Some shareholders expressed a desire to see increased weighting towards financial metrics within the Annual Incentive Compensation Program ("AIP")

The Compensation Committee acknowledges that financial metrics are an important part of annual compensation, and we give substantial weighting to Adjusted ROE in calculating executive annual incentive awards. However, our strategy often leads to volatility within a one year period that is not reflective of the success of the strategy in creating long-term value for shareholders. In structuring the AIP for 2023, we maintained corporate and individual components of awards using a balanced scorecard approach, which is more fully described below. For 2024, the Compensation Committee has increased the weighting towards the financial component of executive annual incentive awards, with a further increase in weighting planned for 2025 as part of a stepped approach to address shareholder concerns.

Some shareholders expressed concern that the vesting period for the CEO's long-term equity incentive award (the "JSOP Award") was extended in 2022 at a time when Company stock price was not above the hurdle.

Other shareholders acknowledged the increased hurdles maintained the award's performance rigor.

The CEO employment contract was amended in 2022 to extend its term, but the single-trigger change in control provision, which conflicts with investor policies and preferences, was not removed.

The JSOP Award was amended as an alternative to granting a new equity award in connection with the extension of the CEO's employment term to January 2025. From and after March 2021, when the CEO's employment term was extended, the Compensation Committee periodically discussed different possibilities for structuring a long-term component of CEO compensation to apply to the additional two-year period and to incentivize performance for the entirety of the extended agreement term. Ultimately, the Compensation Committee determined that extending the previously designed JSOP Award to align to the extended employment term was preferable to structuring and granting a new bespoke award, and that commensurately increasing the performance hurdle maintained the award's rigor. The Compensation Committee has committed to refrain from further extensions of the JSOP Award.

The Compensation Committee understands this concern and has limited this provision to the Company's CEO. The CEO employment contract was amended in connection with an extension in March 2021 of the CEO's employment term. In July 2022, the JSOP Award was also extended to cover this longer term. The changes to the CEO employment contract in 2022 were limited to those necessary to conform certain sections related to the JSOP Award to the extended award term. The Compensation Committee understands that shareholders expect single trigger provisions to be removed if an agreement is amended. However, as a practical matter, the Compensation Committee agreed with the CEO not to open negotiations relating to any part of the employment agreement outside of the extension. The Compensation Committee has committed to not entering into single-trigger arrangements in future executive employment agreements.

Include detailed disclosure of objectives that make up qualitative components of executive compensation

In the CD&A for 2023, we continue to include more detailed descriptions and tabular disclosure of the weightings of specific performance objectives that make up the qualitative components of executive compensation. Beginning with the CD&A in this proxy statement, we have added NEO compensation summaries that detail compensation decisions for each NEO separately to enhance our disclosure in response to shareholder feedback.

Some shareholders expressed a preference that we avoid using the same performance measure in both short and long-term awards

In 2022, we eliminated the growth in FDBVPS metric from the AIP, including it only in our PSUs; this removed one of two metrics considered "overlapping." After consideration, the Compensation Committee continued to use an Adjusted ROE one-year metric in the AIP and an average annual Adjusted ROE three-year metric in half of our PSU awards in 2023 because (i) we manage our business, build our forecast, and measure our performance using Adjusted ROE each year and (ii) we distinguish one-year Adjusted ROE in the AIP from the three-year average Adjusted ROE in the PSU metric, since the latter utilizes a longer term view of corporate performance.

#### **Principal Elements of Executive Compensation and Allocation Among Elements**

#### **Compensation Elements**

Our executive compensation program currently consists of three principal elements: base salaries, annual incentive compensation and LTI compensation. Executives also receive certain other benefits, including those pursuant to their employment agreements. The table below describes the principal elements of our executive compensation as well as the other components of our program, each of which is described in more detail later in this proxy statement.

	Element	Description	Key Features
FIXED	Base Salary	Provides the fixed portion of an executive's compensation that reflects scope of skills, experience and performance.	<ul> <li>Provides a base component of total compensation</li> <li>Established largely based on scope of responsibilities, market conditions, and individual and Company factors</li> </ul>
AT-RISK	Annual Incentive Compensation	Provides "at risk" cash pay that reflects annual Company performance and individual performance.	<ul> <li>Aligns executive and shareholder interests</li> <li>Rewards performance consistent with financial results and corporate and individual operational performance objectives that are designed to drive the Company's annual business plan and critical business priorities</li> </ul>
	LTI Compensation	Includes (a) PSUs that "cliff vest" following a three-year performance period subject to the Company's achievement of financial performance metrics, (b) RSUs that are subject to time- and service-based vesting conditions, and (c) for our CEO, the JSOP Award granted in 2020 that "cliff vests" following a five-year performance period subject to the Company's share price growth with a payout level determined by appreciation and the achievement of a financial performance metric.	<ul> <li>Aligns executive and shareholder interests</li> <li>Drives long-term performance and promotes retention</li> <li>Heavily weighted towards performance-based awards</li> <li>PSUs do not vest unless performance measurements are met</li> <li>PSU vesting occurs within a range of 50-60% to 150-200% depending on the level of achievement</li> <li>JSOP Award vesting requires share price hurdle to be met on the vesting date. Additionally, the value of the award will be reduced by 20% if a performance condition tied to fully diluted book value per share is not also achieved</li> </ul>
BENEFITS AND SEVERANCE	Other Benefits and Perquisites	Reflects the local market and competitive practices such as retirement benefits, and, in the case of our Bermuda headquarters, payroll and social insurance tax contributions. Our CEO's employment agreement also provides benefits related to residing in Bermuda including allowances for housing and certain travel expenses.	<ul> <li>Provides benefits consistent with certain local market practices in order to remain competitive in the marketplace for industry talent and incentivizing certain expatriates to work primarily from Bermuda</li> <li>Promotes retention of executive leadership team</li> </ul>
	Employment Agreements	Provides certain protections for executives and their families in the event of death or long-term disability, termination, or change in control, as well as certain other benefits.	<ul> <li>Provides Enstar with protections such as restrictive covenants</li> <li>Promotes retention over a multi-year term and a sense of continuity among the leadership team</li> <li>Consistent with competitive conditions and legal requirements in Bermuda</li> </ul>

#### **Compensation Allocation Among Elements**

While we do not have a pre-established policy or target for the allocation of the components of our program in a given year, the Compensation Committee believes that a meaningful portion of each executive's total compensation should be "at-risk" and performance-based. Performance-based elements include our Annual Incentive Compensation Program ("AIP") awards (a "bonus award") and our JSOP and PSU LTI awards. "At-risk" elements include the performance-based elements and RSUs.

Our approach to allocating compensation among elements is split between: (i) long-standing executives (Dominic Silvester and Orla Gregory) who historically have had a target bonus award of 145-150% of base salary and have been on a once-every-three-year LTI award cycle that began in 2014; and (ii) those who joined the executive team more recently who have target bonus awards of 100-150% of base salary and were eligible to receive annual LTI awards at 100% of base salary. From time to time, where a more recently appointed executive has taken on an elevated level of responsibility, or retention risk is identified, an LTI award beyond the annual LTI eligibility may be considered; these often take the form of cliff-vested RSU LTI awards. In a year where a long-standing executive is not due for an LTI award, or where a special retention RSU LTI award is made to a more recently appointed executive, the percentage of total compensation allocated to performance-based compensation may be lower, but the Compensation Committee believes the performance-based components remain material, particularly with respect to the long-standing executives. For example, the PSUs within the once-every-three-year LTI awards granted to Ms. Gregory in 2020 failed to vest at the end of 2022, as financial results were below the applicable threshold level of performance.

#### **Role of Compensation Consultants**

The Compensation Committee has the authority under its charter to retain compensation consultants and outside legal counsel or other advisors and, before selecting a consultant or advisor, must consider its independence. In 2023, the Compensation Committee directly engaged McLagan, a human capital solutions division of Aon plc ("Aon") for LTI design and advice and benchmarking total compensation for certain executives and non-executive functional leaders. McLagan's fees for its services during 2023 were \$102,580. Aon is the parent company of subsidiaries that provide insurance brokerage-related services to our subsidiaries and affiliates unrelated to the compensation consulting services. Fees for these Aon services were \$16,684 for 2023, and constituted a de minimis portion of Aon's 2023 revenue (less than 1%). The Compensation Committee assessed the independence of McLagan in light of applicable SEC and Nasdaq rules and reviewed responses from the consultant addressing factors related to its independence. Following this review, the Compensation Committee concluded that the firm was independent and that their advisory services did not raise any conflicts of interest.

#### **Peer Group**

In making compensatory decisions with respect to the 2023 performance year, including assessing whether we were meeting our goal of providing competitive compensation, the Compensation Committee reviewed publicly available executive officer compensation information described in the periodic filings of a group of other publicly traded companies in our industry. During its review of our peer group in 2023, the Compensation Committee removed one peer company due to merger activity, and determined that it was appropriate to otherwise maintain the same peer group for 2024.

The Compensation Committee generally seeks to include in our peer group companies that fall approximately within our size guidelines and include comparable aspects of our business. However, establishing a reliable peer group presents challenges for Enstar because our primary business is acquiring and operating (re)insurance companies and portfolios in run-off, whereas most in our industry focus primarily on writing new (re)insurance business. Run-off is a niche within the insurance industry, fragmented with several privately-held specialist managers, and divisions within significantly larger insurance franchises.

While pay at our peer companies is generally relevant to provide a frame of reference to the Compensation Committee in determining executive compensation, the Compensation Committee reviewed the compensation paid by these companies for informational and overall comparison purposes only. While we sometimes use peer benchmarking as a guide in setting executive compensation, we did not compensate our executives to align with a specific benchmark or target percentile or precise position within our peer group. Instead, we sought only to be

Proxy Statement Corporate Executive Summary Governance Compensation Audit Matters Certain Relationships and Related Party Transactions Other Matters

generally competitive relative to our peers with the compensation we offer our executives. We take this approach due to the significant business model and operational differences between us and our most similar peers.

The following companies were reviewed to provide an overall backdrop to the Compensation Committee's decisions:

- Arch Capital Group Ltd.
- Assured Guaranty Ltd.
- AXIS Capital Holdings
- · Essent Group Ltd.
- Everest Re Group Ltd.
- Hanover Insurance Group
- Hiscox Ltd.
- Markel Corporation
- RenaissanceRe Holdings Ltd.
- Selective Insurance Group
- SiriusPoint Ltd.
- White Mountains Insurance Group
- W.R. Berkley

The peer group selection process focused on three criteria, which was consistent with prior years: (i) industry; (ii) geography (with a significant preference for the use of Bermuda companies); and (iii) size, with reference to: (A) total shareholders' equity within approximately 0.5 to 2.5 times of our total shareholders' equity and (B) total assets within approximately 0.5 to 2.5 times of our total assets.

*Industry.* Given the lack of companies directly comparable to Enstar, we have designed our peer group around companies primarily focused on property and casualty (re)insurance, which are the companies against which we compete for talent. Where possible, we look for aspects of other companies that reflect elements similar to operations or strategies we have.

Geography. Publicly traded Bermuda companies (or publicly traded companies domiciled elsewhere with prominent Bermuda operations) are most relevant because these are the companies against which we generally compete for talent, and the Compensation Committee believes market conditions across other Bermuda-based companies are largely what drives executives' views as to whether they are compensated competitively. We also include several companies domiciled in the United States and one in the United Kingdom in our peer group for diversification given our subsidiaries' presence in these locations.

Size. Our earnings are derived primarily from Run-Off Liability Earnings and Total Investment Return rather than revenue, making peer comparison on the basis of revenue not a useful metric for us. The Compensation Committee designed our peer group targeting companies with approximately 0.5 to 2.5 times our shareholder equity or total assets (measured using financial data available at the time of consideration). As a balance sheet driven company with a business model that does not generate significant gross written premium or other revenue-like measure, we believe these metrics are the most relevant for the purpose of making a peer size comparison. The Compensation Committee also considers market capitalization in selecting our peer group.

#### **Base Salaries**

We set the base salaries of our executive officers based on the scope of the executives' responsibilities and roles at Enstar, taking into account the Compensation Committee's view of the appropriate level of salary for each individual as compared to the executive's other compensation elements. The Compensation Committee considers a variety of factors in adjusting base salaries, including Company and individual performance, retention, cost of living estimates and competitive market total compensation figures for similar executive officer positions based on publicly available information. Our goal is to provide base salary amounts at levels necessary to achieve our compensation objectives of competitively compensating our executives and retaining and attracting qualified executives who are able to contribute to our long-term success. The market in which we operate is very competitive for highly qualified employees.

Any changes to each NEO's annual base salary in 2023 are summarized below in the section entitled "NEO Compensation Summaries" beginning on page <u>55</u>.

#### **Annual Incentive Compensation**

The 2022-2024 Annual Incentive Compensation Program (the "AIP") provides for the grant of annual bonus compensation (a "bonus award") to our eligible employees, including our executive officers.

#### Changes to the Annual Incentive Compensation Program for Executive Officers for 2023

For 2023, we continued using a balanced scorecard approach for executive compensation awarded under our AIP. Adopted in 2022, the approach emphasizes selected Company and individual performance objectives to ensure that our executives are incentivized to take actions that support long-term value creation.

The scorecard is made up of three components: a *financial component*, a *corporate component* and an *individual component*. The components are assigned different weightings for different executives, as described below.

#### **2023 Bonus Award Component Weightings**

Weightings among the components of each executive's potential bonus award are set forth in the table below.

Executive	Financial Component Weighting	Corporate Component Weighting	Individual Component Weighting
Dominic Silvester	45%	35%	20%
Matthew Kirk	20%	50%	30%
Orla Gregory	45%	35%	20%
Paul Brockman	20%	50%	30%
David Ni	20%	50%	30%
Nazar Alobaidat	20%	50%	30%

The Compensation Committee placed a relatively greater weighting on the financial component of the potential bonus award for Mr. Silvester and Ms. Gregory, who both serve on our Board, to reflect their greater ability, given their roles and our organizational structure, to direct company actions and subsequently influence our financial results. In addition, the Compensation Committee believes that Mr. Silvester and Ms. Gregory, given their shareholdings, unvested LTI awards, tenure on the executive team, and total compensation structure, should experience relatively more volatility in their bonus awards than our other executives based on our financial results.

The Compensation Committee believes overly weighting the financial component of the bonus awards could incentivize executives to take actions (or refrain from taking actions) that prioritize near term performance at the expense of long-term strategy execution. The Compensation Committee therefore applies meaningful weighting to the corporate and individual components of bonus awards to incentivize executives to focus on process goals that support the Company's Board-approved long-term strategy, operational performance and other important initiatives that are expected to create long-term value for shareholders and further our acquisitive and opportunistic business model.

#### **2023 Bonus Award Opportunity**

For each of the financial, corporate and individual components of our scorecard, the Compensation Committee establishes threshold, target, and maximum bonus award opportunity levels for each executive officer, which are expressed as a percentage of base salary. The award opportunity levels were established consistent with the Compensation Committee's view of the appropriate level of AIP compensation for the executive's role as well as market practice, competitive conditions for similar roles, and the executive's historic level of bonus award opportunities. There were no changes to individual award opportunity levels for 2023 for our named executive officers.

The table below sets forth each executive's bonus award opportunity, expressed as a percentage of base salary. Actual payouts for performance between threshold, target and maximum are determined by straight-line interpolation.

Executive	Reference Base Salary	Threshold (% of Base Salary)	Target (% of Base Salary)	Maximum (% of Base Salary)
Dominic Silvester	\$2,500,000	100%	150%	180%
Matthew Kirk	\$550,000	60%	100%	140%
Orla Gregory	\$1,400,000	75%	145%	175%
Paul Brockman	\$800,000	75%	125%	150%
David Ni	\$900,000	75%	150%	175%
Nazar Alobaidat	\$650,000	60%	125%	150%

#### **Financial Component**

The Compensation Committee reviewed the Company's 2023 business plan with the full Board and selected Adjusted ROE as the sole financial metric for the financial component of the executives' bonus awards, consistent with the prior year. The Adjusted ROE metric provides a basis for evaluating our core operational performance across periods. The measure adjusts for items such as net realized and unrealized (gains) losses on fixed maturity investments and funds held directly managed assets, which are impacted by external market factors such as credit spreads and interest rates and deemed less relevant to measuring performance because our long term strategy is to hold most of our fixed maturity securities until the earlier of maturity or the time that they are used to fund any settlement of related liabilities. The measure also removes the impact of the fair value option accounting election and the amortization of fair value adjustments, which comprise non-cash charges not reflective of the impact of our claims management strategies on our insurance portfolios.

In setting the Adjusted ROE performance levels for 2023 (shown in the table below), the Compensation Committee established a target level aligned to the Company's business plan forecast. We align annual incentive financial metric performance levels to our annual business plan to ensure executives are incentivized to meet the plan targets without taking on undue risk. For 2023, the Company's business plan forecast was relatively higher than previous years, reflecting the impact of the expected unwinding of certain prior year investment losses and more favorable market conditions going forward. The Compensation Committee set target Adjusted ROE levels that were intended to be rigorous and would require strong performance to achieve maximum payout.

The Company's financial results for 2023 resulted in Adjusted ROE achieving slightly above "target." As a result, the overall "Financial Component" multiplier for each executive was between "target" and "maximum." The Company reported Adjusted ROE for 2023 of 18.8%. In assessing achievement of the Adjusted ROE performance metric, however, the Compensation Committee made certain modifications to the reported Adjusted ROE to (i) remove the impact on earnings of the recognition of a \$205 million net deferred tax asset arising out of adoption of a Bermuda corporate income tax and (ii) remove the impact on opening equity of Board driven share repurchases completed during 2023, both of which were separate from management's performance. These adjustments had the overall effect of reducing assessed performance to 16.0% and are quantified in Appendix A.

The Company's Adjusted ROE performance levels and assessed result for 2023 are set forth in the table below.

Financial Metric	2023 Threshold	2023 Target	2023 Maximum	2023 Financial Result	2023 Assessed Result	Achievement Level
Adjusted ROE <sup>(1)</sup>	11.1%	14.8%	18.5%	18.8%	16.0%	Above Target

<sup>(1)</sup> Adjusted ROE is a Non-GAAP financial measure calculated by dividing adjusted operating income (loss) attributable to Enstar ordinary shareholders by adjusted opening Enstar ordinary shareholders' equity.

#### **Corporate Component**

The corporate component aligns to our strategic focus areas and is designed to assess performance against current year objectives that are not necessarily reflected in the Company's annual financial result but are expected to lead to medium to long-term financial returns. The Compensation Committee evaluated the Company's performance against these established objectives to determine the overall "Corporate Executive Performance Rating." Within each objective set forth below, the Compensation Committee has defined specific actions that are each assigned a

point value. The entire corporate component is scored based on this point value, with an 80% score corresponding to the "target" award opportunity for each executive bonus and a 60% and 100% score corresponding to "threshold" and "maximum" award opportunities, respectively. The Compensation Committee assigns points values and assess performance with the understanding that an 80% score corresponds to a "target" level of achievement.

The table below sets forth the corporate objective sets that made up the corporate component of the 2023 bonus awards, the progress that was made towards achieving each objective during the year, and the score assigned for each of these objective sets for 2023 by the Compensation Committee. The corporate component was scored at 80%, resulting in a "target" level of achievement.

Corporate Objective Set	Relative Weighting	2023 Achievements	2023 Score (%)
M9 A. Qualita of New Presidence		Completed a \$2 billion loss portfolio transfer with longstanding partner QBE and an approximate \$180 million loss portfolio transfer with RACQ Insurance.	
<b>M&amp;A:</b> Quality of New Business Required the acquisition of new insurance business that meets specified return targets based on both the annual and five year business plans to support our	30%	<ul> <li>Completed bespoke transaction with AIG, providing protection on their retained exposure to adverse development on Validus Re's loss reserves, following AIG's sale of the business to RenaissanceRe Ltd.</li> </ul>	100%
Run-off segment		<ul> <li>These transactions resulted in the assumption of \$2.2 billion of net loss reserves and met required return targets.</li> </ul>	
Operational Change: Investment in Scale and Efficiency for the Future		Claims systems project was on schedule and within budget as of the end of 2023. Project aims to reduce claims onboarding costs and accelerate strategic execution of claims control over new business.	
Required completion of milestones on major projects relating to claims systems improvements, finance systems improvements, and the implementation of a	30%	<ul> <li>Finance systems project required additional scoping work to stay on track for completion, resulting in a reduced score.</li> </ul>	75%
new governance, risk, and compliance system.		<ul> <li>Governance, risk, and compliance system on track for delivery and expected to remain within budget.</li> </ul>	
Expenses and Efficiencies Required expenses incurred for staffing and benefits, professional services and travel to be equal to or less		<ul> <li>Favorable variances with regard to staffing and benefit costs. Unfavorable variances with regard to costs incurred from professional services and travel.</li> </ul>	
than plan and for executives to engage in and sponsor a maturity assessment by the Chief of Business Operations for all group functions.	20%	<ul> <li>Maturity assessment was completed in full across all functions. A five-year change analysis was completed, and an objectives process linked to the outcomes from the maturity assessment was launched.</li> </ul>	38%
People: Performance Management		All required metrics achieved in 2023.	
Required 95% of all staff to complete timely several agile performance management milestones throughout 2023, including annual objective setting, manager check-ins, and annual performance reviews.	10%	Executive team's sponsorship and efforts to stress importance of these actions drove focus on performance management and manager-employee communications.	100%
ESG		List of ECC action items assumed at the sand as the sand at	
Required achievement of defined ESG actions related to ESG reporting and organizational improvements as well as completion by at least 95% of staff of ESG training and volunteer program utilization of at least 20%.	10%	<ul> <li>List of ESG action items completed at target level of achievement.</li> <li>Staff ESG training and volunteer program utilization targets exceeded.</li> </ul>	100%
	Wei	ghted Average Corporate Executive Performance Rating:	80%

#### **Individual Component**

To determine each executive officer's individual performance objectives in 2023, the Compensation Committee reviewed proposals from the CEO, which were developed with each executive. The proposed objectives took into consideration the Company's goals and operational priorities for the year and fit within categories established by the Compensation Committee. Executives had multifaceted objectives that were individually weighted at varying levels based on the importance of each. The Compensation Committee then reviewed each proposal, made certain changes, and established the objectives and relative weightings.

The Compensation Committee reviewed interim self-appraisals to track each executive's progress towards their objectives. Following year-end, each executive submitted a final self-appraisal of his or her performance versus the

goals to the Compensation Committee and the CEO. The Compensation Committee reviewed each executive officer's appraisal with the CEO before making a determination and considered his thoughts and views on overall achievement levels. The CEO does not participate in Compensation Committee discussions about his self-appraisal of his individual achievement. The Compensation Committee considers achievement of "threshold" level to partially meet operational performance expectations, with "target" level corresponding to meeting expectations, and "maximum" level corresponding to exceptional performance.

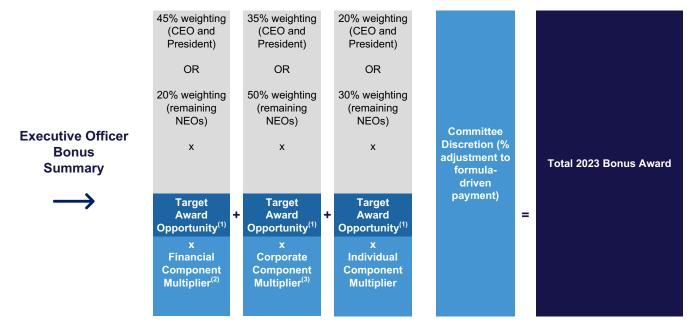
The Compensation Committee's assessment of each executive's achievements is summarized in the tables included in each named executive officer's individual compensation summary beginning on page <u>55</u>.

#### **Committee Adjustment Amount**

The Committee Adjustment Amount allows for a positive or negative discretionary adjustment of up to 10% on the formulaic bonus outcome described above. Any Committee Adjustment Amount is applied based on the Compensation Committee's judgment of the executive's overall performance, including for exceptional individual or team achievements. For 2023, the Compensation Committee applied increases to Mr. Brockman's as described in his compensation summary on page 66.

#### **2023 Bonus Award Summary**

The formula below sets forth the component parts and levels of achievement applicable to executive officer bonus award for 2023. Detail on the calculation of each named executive officer's bonus is set forth in the individual compensation summaries beginning on page <u>55</u>.



- (1) Target Award Opportunity is determined by multiplying each executive's base salary by his or her target award opportunity percentage set forth above under "2023 Bonus Award Opportunity."
- (2) The financial component was achieved between target and maximum. Consequently, each executive received an amount pursuant to this component of the bonus award above target, resulting in multipliers above 100%. The financial component multiplier varies by executive as they are each entitled to earn different percentages of their base salary as a bonus depending on the Company's financial component achievement. Therefore, the same level of financial component achievement translates into slightly different percentages of earned target bonus award opportunity for each executive.
- (3) The corporate component was achieved at 80%, which is equal to the target score. Consequently, each executive received an amount pursuant to this component of the bonus award equal to target, resulting in multipliers of 100%. The corporate component multiplier varies by executive as they are each entitled to earn different percentages of their base salary as a bonus depending on the Company's corporate component achievement. Therefore, the same level of corporate component achievement translates into slightly different percentages of earned target bonus award opportunity for each executive.

#### **Long-Term Incentive Compensation**

Corporate

The Amended and Restated 2016 Equity Incentive Plan (as amended, the "Equity Plan") provides our employees with long-term equity incentive ("LTI") compensation, which we believe furthers our objective of aligning the interests of management and the other plan participants with those of our shareholders. The Equity Plan also contains a Joint Share Ownership Plan sub-plan, which supports the JSOP Award made to our CEO in 2020 that remains outstanding as his sole LTI award.

**Audit Matters** 

The Equity Plan is administered by the Compensation Committee. Our Equity Plan awards are designed to link executive compensation directly to the Company's long-term performance through the use of performance stock unit awards ("PSUs"), time-vested restricted stock unit awards ("RSUs"), and the JSOP Award for our CEO. For senior executives, our philosophy is to weight performance-based equity awards more heavily than time-based equity awards, although we consider the combined PSU/RSU awards to be effective in encouraging both long-term financial performance and retention of key talent. LTI plan awards comprise a significant component of an executive's total compensation, which we believe creates alignment with shareholders.

For 2023, PSUs were tied to growth in FDBVPS or average annual Adjusted ROE over three-year performance periods. The JSOP Award granted to our CEO in 2020 is tied to the market price of our ordinary shares and growth in FDBVPS.

The performance targets applicable to the PSUs granted to our NEOs in 2023 are set forth below. The Compensation Committee set the performance condition threshold, target, and maximum levels as set forth in the table below, taking into account the Company's business planning and forecasting. The values below were originally set in February 2023 and subsequently amended in May 2023 to align to revisions to the Company's financial forecast as well as peer benchmarking. No incremental grant date fair value was created through such amendments.

PSUs (Performance Period: January 1, 2023 - December 31, 2025) <sup>(1)</sup>					
Growth in 3-Year FDBVPS	PSU Vesting as a Percentage of Target <sup>(2)</sup>	Average Annual Adjusted ROE for 3- Year Period	PSU Vesting as a Percentage of Target <sup>(2)</sup>		
64.1% or more (Maximum)	200%	21.9% or more (Maximum)	200%		
42.7% (Target)	100%	14.6% (Target)	100%		
21.4% (Threshold)	50%	7.3% (Threshold)	50%		
Less than 21.4% (Below Threshold)	<b>—</b> %	Less than 7.3% (Below Threshold)	—%		

<sup>(1) 50%</sup> of the PSUs granted are subject to the FDBVPS metrics set forth in the table and 50% are subject to the Adjusted ROE metrics set forth in the table.

Full descriptions of the equity awards granted to each of our named executive officer under the Equity Plan in 2023 are provided below in the section entitled "NEO Compensation Summaries" beginning on page <u>55</u>.

<sup>(2)</sup> Actual payout levels between threshold and target and target and maximum are determined by straight-line interpolation.

#### **NEO Compensation Summaries**

The summaries set forth below detail the key compensation components and decisions for 2023 for each named executive officer. Annual Compensation Mix, presented in the graphics and tables below, includes each executive's base salary, target level of annual incentive achievement, and the grant date fair value of equity awards relevant to 2023. The grant date fair values of equity awards that are granted on a less-than-annual basis are divided by the number of years the award is intended to cover and presented in each year to which it applies including the grant year, as detailed in the footnotes to the tables below. For each executive, the summaries also provide detail on any changes to compensation components, the determination of actual 2023 bonuses, and the settlement of any performance-based equity awards with a performance period ending December 31, 2023.



# Dominic Silvester Chief Executive Officer 2023 Annual Compensation Mix 52% SHORT TERM 21% Base Salary 31% Target Annual Cash Incentive Award 79% PERFORMANCE-BASED 79% AT RISK / VARIABLE

#### **2023 Compensation Elements**

As shown in the table below, for 2023, the Compensation Committee maintained Mr. Silvester's base salary, which was set in March 2021 in connection with his relocation to Bermuda and the extension of his employment term, as well as his annual cash incentive award target. No new equity awards were granted to Mr. Silvester in 2023. The Compensation Committee does not consider Mr. Silvester eligible for annual LTI awards, and intends the JSOP Award granted to Mr. Silvester in January 2020 and extended in July 2022 to be the sole LTI award for Mr. Silvester until it vests in January 2025. In setting Mr. Silvester's compensation, the Compensation Committee considered his legacy compensation arrangements, performance, and the value to the Company of leadership continuity.

	Type of Compensation	2023 Amounts	2022 Amounts
Base Salary	Fixed	\$2,500,000	\$2,500,000
Annual Cash Incentive Award (Target)	Performance-Based	\$3,750,000	\$3,750,000
	Performance-Based (Cliff-Vesting PSUs)	\$—	<b>\$</b> —
Equity Award (Annualized Grant Date Fair Value)	At-Risk (Tranche-Vesting RSUs)	\$—	<b>\$</b> —
,	Performance Based JSOP Award <sup>(1)</sup>	\$5,812,414	\$5,812,414
Annual Compensation Mix		\$12,062,414	\$12,062,414

<sup>(1)</sup> The Equity Award amount shown for 2022 and 2023 is an annualized amount, calculated by dividing the grant date fair value of the JSOP Award by five, representing the number of years it is intended to cover. If the JSOP Award were to vest at its hurdle price of \$315.53 as scheduled in January 2025, with full satisfaction of its performance conditions, the settlement value would be approximately \$62 million.

#### 2023 Annual Cash Incentive Award

Mr. Silvester earned an annual incentive payment of \$3,821,959, or 102% of target, based on the final achievement of the Company's financial performance, corporate objectives, and his pre-established individual performance goals, as described below.

**Other Matters** 

Proxy Statement	Corporate	Executive	Audit Matters	Certain Relationships and	Other Matters
Summary	Governance	Compensation	Audit Matters	Related Party Transactions	Other matters

Bonus Component <sup>(1)</sup>	Performance Criteria	Component Weighting	Actual Payout as a Percent of Target	Award Payout
Financial Component	Adjusted ROE	45%	106.5%	\$1,796,959
Corporate Component	As set out on pg. 51	35%	100.0%	\$1,312,500
Individual Component	Individual goals detailed below	20%	95.0%	\$712,500
Committee Discretion	No discretion applied	N/A	N/A	\$—
Total		100%	102%	\$3,821,959

(1) The financial and corporate component multipliers vary by executive as they are each entitled to earn different percentages of their base salary as a bonus depending on the Company's financial and corporate component achievement. Therefore, the same levels of financial and corporate component achievement translates into slightly different percentages of earned target bonus award opportunity for each executive.

Individual Performance Objective	Weighting	Achievement Level	Description of Achievement
Implement enhanced financial forecasting and modeling tool	45%	Target	<ul> <li>Led implementation of five year model into Group strategy and decision making.</li> <li>Provided dynamic view of forecasts, market risks and sensitivities, and improved liquidity insights delivered to Board.</li> <li>Used to evaluate acquisition opportunities, investment decisions, and share buybacks.</li> </ul>
Strengthen claims leadership	30%	Target	Addressed key person risk and strengthened global claims leadership.
Deliver investor relations roadmap for 2023	15%	Threshold	<ul> <li>Launched a roadmap for an increase in frequency and impact of the Company's investor relations program, to improve investor understanding and generate investor interest.</li> </ul>
Achieve specified people management goals, including group employee engagement score above benchmark	10%	Target	<ul> <li>Sponsored HR strategic initiatives to drive high performance and engagement achieving for the second consecutive year a high engagement index nine percentage points above the industry benchmark, high upper quartile.</li> </ul>

Percentage of Target Individual Performance Objective Achieved: 95.0%

#### **Settlement of Performance-Based Equity Awards**

No equity awards were settled for Mr. Silvester during 2023. The JSOP Award remains outstanding.

42% PERFORMANCE-BASED



# Matthew Kirk Chief Financial Officer 2023 Annual Compensation Mix 54% SHORT TERM 27% Base Salary 27% Target Annual Cash Incentive Award Award Award Award Award 25% Special Equity Award

73% AT RISK / VARIABLE

#### **2023 Compensation Elements**

As shown in the table below, for 2023, the Compensation Committee increased Mr. Kirk's base salary and his target annual cash incentive award in connection with his promotion to the role of CFO in March 2023 and in light of competitive market practice. In setting Mr. Kirk's compensation, the Compensation Committee and Board conducted a benchmarking exercise and considered the competitive positioning of his overall compensation as compared to the compensation of similar officers at companies in our peer group and other insurance companies.

Also shown in the table below, Mr. Kirk received grants of PSUs and RSUs under our annual senior management LTI program in in March 2023. These awards comprised 70% PSUs and 30% RSUs.

	Type of Compensation	2023 Amounts	2022 Amounts
Base Salary (from April 1, 2023)	Fixed	\$550,000	\$420,000
Annual Cash Incentive Award (Target)	Performance-Based	\$550,000	\$420,000
Annual Equity Award (Grant	Performance-Based (Cliff-Vesting PSUs) <sup>(1)</sup>	\$293,873	\$264,251
Date Fair Value)	At-Risk (Tranche-Vesting RSUs) <sup>(1)</sup>	\$126,105	\$113,213
Special Equity Award (Annualized Grant Date Fair Value)	At-Risk (Cliff-Vesting RSUs) <sup>(2)</sup>	\$499,999	\$499,999
Annual Compensation Mix		\$2,019,977	\$1,717,463

<sup>(1)</sup> Mr. Kirk was awarded a target amount of 1,319 PSUs and 566 RSUs on March 1, 2023 with the terms and conditions described in the section above entitled "Long-Term Incentive Compensation."

#### 2023 Annual Cash Incentive Award

Mr. Kirk earned an annual incentive payment of \$551,070, or 101% of target, based on the final achievement of the Company's financial performance, corporate objectives, and his pre-established individual performance goals, as described below.

<sup>(2)</sup> Special equity awards comprise RSUs that cliff-vest on the third anniversary of the grant date. For Mr. Kirk, the Special Equity Award row includes (i) 2,002 RSUs, granted on March 30, 2021, which vest in a lump sump on March 30, 2024 and (ii) 3,833 RSUs, granted on March 20, 2022, which vest in a lump sum on March 20, 2025. Amounts shown in the table in respect of these awards are annualized by dividing the grant date fair value of each award by three and including such amount in the year of grant and the two subsequent years.

Proxy Statement	Corporate	Executive	Audit Matters	Certain Relationships and	Other Matters
Summary	Governance	Compensation	Addit Matters	Related Party Transactions	Other Matters

Bonus Component <sup>(1)</sup>	Performance Criteria	Component Weighting	Actual Payout as a Percent of Target	Award Payout
Financial Component	Adjusted ROE	20%	113.0%	\$124,270
Corporate Component	As set out on pg. 51	50%	100.0%	\$275,000
Individual Component	Individual goals detailed below	30%	92.0%	\$151,800
Committee Discretion	No discretion applied	N/A	N/A	\$—
Total		100%	101%	\$551,070

(1) The financial and corporate component multipliers vary by executive as they are each entitled to earn different percentages of their base salary as a bonus depending on the Company's financial and corporate component achievement. Therefore, the same levels of financial and corporate component achievement translates into slightly different percentages of earned target bonus award opportunity for each executive

Individual Performance Objective	Weighting	Achievement Level	Description of Achievement
Assume Finance leadership role, transition duties	20%	Target	<ul> <li>Successfully transitioned to the role of CFO and facilitated a smooth succession plan for Treasurer role through internal promotion.</li> <li>Recruited new Chief Accounting Officer.</li> <li>Conducted strategic review of finance change roadmap.</li> </ul>
Launch updated capital management framework and implement return of capital strategies	20%	Target	<ul> <li>Embedded and regularly refreshed capital management framework, incorporating input from risk management.</li> <li>Assessed and successfully released significant excess collateral to improve the Company's liquidity profile and executed \$532 million return of capital to shareholders through share repurchases.</li> </ul>
Progress Investor Relations roadmap actions and strategies	20%	Threshold	<ul> <li>Progressed investor relations initiatives, including communications strategy, enhanced reporting, and program proposals and future considerations.</li> <li>Began implementing improvements, including increased shareholder engagement and conference participation.</li> </ul>
Engage in professional development activities	20%	Target	<ul> <li>Completed CFO accelerator program.</li> <li>Continued program of development activities already in train.</li> </ul>
Achieve specified people management goals, including group employee engagement score above benchmark	10%	Target	Supported achievement of HR strategic initiatives to drive high performance and engagement achieving for the second consecutive year a high engagement index nine percentage points above the industry benchmark, high upper quartile.
Engage and contribute to Group Executive Leadership Program	10%	Target	<ul> <li>Engaged in the Group Executive Leadership Program to foster collaboration and support strong organizational culture and overall performance.</li> <li>The team's aggregated results were ahead of benchmarks on all of the leadership capabilities identified as core to high performing executive teams.</li> <li>Program laid the foundation for executive team's comprehensive strategy review completed at the end of 2023.</li> </ul>

Percentage of Target Individual Performance Objective Achieved: 92.0%

Proxy Statement Corporate Executive Summary Governance Compensation Audit Matters Certain Relationships and Related Party Transactions Other Matters

#### **Settlement of Performance-Based Equity Awards**

The table below sets forth the number of ordinary shares that Mr. Kirk earned as a result of the settlement of PSU awards with a performance period that ended on December 31, 2023, which were based on the Company's achievement of Operating Income ROE and FDBVPS.

Financial Metric	Target PSUs Awarded in 2021	Actual Performance as a Percent of Target	PSUs Settled as Ordinary Shares
Operating Income ROE	241	65.7%	159
FDBVPS	241	<b>-</b> %	_
Total	482	33%	159



## Orla Gregory President

2023 Annual Compensation Mix

46% 54% LONG TERM LONG TERM

19%27%54%BaseTarget Annual Cash<br/>Incentive AwardEquity<br/>Award

68% PERFORMANCE-BASED

81% AT RISK / VARIABLE

#### **2023 Compensation Elements**

As shown in the table below, for 2023, the Compensation Committee and Board increased Ms. Gregory's base salary by 17% to reflect her promotion to President in March 2023.

Also shown below, in March 2023, Ms. Gregory received a grant comprising 75% PSUs and 25% RSUs. Consistent with prior awards, the PSUs vest following a three-year performance period that began on January 1, 2023, and the ultimate value of half of the PSUs is tied to the Company's three-year growth in FDBVPS with the other half tied to Average Annual Adjusted ROE as detailed below. The RSUs vest in three equal annual installments beginning on the first anniversary of the grant date. The Compensation Committee does not consider Ms. Gregory eligible for annual LTI awards, but rather expects the awards to cover a three-year period absent a change in circumstances.

In setting Ms. Gregory's compensation upon promotion, the Compensation Committee considered her depth of knowledge, experience with the Company and position as a leader on the executive team.

	Type of Compensation	2023 Amounts	2022 Amounts
Base Salary (from April 1, 2023)	Fixed	\$1,400,000	\$1,200,000
Annual Cash Incentive Award (Target)	Performance-Based	\$2,030,000	\$1,740,000
Equity Award (Annualized Grant	Performance-Based (Cliff-Vesting PSUs) <sup>(1)</sup>	\$3,000,002	\$1,380,561
Date Fair Value)	At-Risk (Tranche-Vesting RSUs) <sup>(1)</sup>	\$1,000,001	\$460,187
Annual Compensation Mix		\$7,430,003	\$4,780,748

<sup>(1)</sup> The amounts shown for Ms. Gregory's equity award in 2022 and 2023 are annualized amounts that represent the grant date fair value of the following awards divided by three: (i) 20,163 PSUs and 6,721 RSUs granted on January 21, 2020, as shown for Ms. Gregory's 2022 amount; and (ii) 40,395 PSUs and 13,465 RSUs granted on March 1, 2023, as shown for Ms. Gregory's 2023 amount. These awards were granted with the terms and conditions described in the section above entitled "Long-Term Incentive Compensation."

#### 2023 Annual Cash Incentive Award

Ms. Gregory earned an annual incentive payment of \$2,042,297, or 101% of target, based on the final achievement of the Company's financial performance, corporate objectives, and her pre-established individual performance goals, as described below.

Proxy Statement	Corporate	Executive	Audit Matters	Certain Relationships and	Other Matters
Summary	Governance	Compensation	Audit Matters	Related Party Transactions	Other Matters

Bonus Component <sup>(1)</sup>	Performance Criteria	Component Weighting	Actual Payout as a Percent of Target	Award Payout
Financial Component	Adjusted ROE	45%	106.7%	\$974,797
Corporate Component	As set out on pg. 51	35%	100.0%	\$710,500
Individual Component	Individual goals detailed below	20%	87.9%	\$357,000
Committee Discretion	No discretion applied	N/A	N/A	\$—
Total		100%	101%	\$2,042,297

<sup>(1)</sup> The financial and corporate component multipliers vary by executive as they are each entitled to earn different percentages of their base salary as a bonus depending on the Company's financial and corporate component achievement. Therefore, the same levels of financial and corporate component achievement translates into slightly different percentages of earned target bonus award opportunity for each executive

Individual Performance Objective	Weighting	Achievement Level	Description of Achievement
Execute strategic priorities	25%	Target	<ul> <li>Led comprehensive corporate strategy review leading to Board recommendations, including pursuit of financial strength rating for Bermuda subsidiary ('A' rating confirmed by S&amp;P in the first quarter of 2024) and improved liquidity forecasts.</li> <li>Developed action plan to address scalability initiatives.</li> </ul>
Provide finance leadership transition and oversee delivery of finance operational initiatives	25%	Threshold	<ul> <li>Completed successful CFO tenure, developed successor, and transitioned role.</li> <li>Threshold level of progress achieved for finance operational initiatives.</li> </ul>
Drive Internal Audit functional enhancements	10%	Target	<ul> <li>Executed review of internal audit function target operating model and the recruitment of a new chief audit executive.</li> </ul>
Co-sponsor delivery of Governance Risk and Compliance system solution	5%	Target	Progressed the selection and implementation of a Governance, Risk and Compliance system to serve as a single integrated platform for risk, controls, compliance, and internal audit.
Manage executive team and deliver updated operating committee structure and succession plans	5%	Target	<ul> <li>Drove engagement and strong reporting on executive team objectives.</li> <li>Improved operating governance and communication structure by encompassing wider leadership team, and launching assurance and finance executive operating committees.</li> </ul>
Enhance global regulatory relationship management framework	10%	Target	Improved global collaboration on regulatory compliance and relations to ensure better coverage and reporting to regulators on Group activities.
Achieve specified people management goals, including group employee engagement score above benchmark	10%	Target	<ul> <li>Led HR strategic initiatives to drive high performance and engagement achieving for the second consecutive year a high engagement index nine percentage points above the industry benchmark, high upper quartile.</li> </ul>
Engage and contribute to Group Executive Leadership Program	10%	Target	<ul> <li>Championed the Group Executive Leadership Program to foster collaboration and support strong organizational culture and overall performance.</li> <li>The team's aggregated results were ahead of benchmarks on all of the leadership capabilities identified as core to high performing executive teams.</li> <li>Program laid the foundation for executive team's comprehensive strategy review completed at the end of 2023.</li> </ul>

Percentage of Target Individual Performance Objective Achieved: 87.9%

Proxy Statement Corporate Executive Audit Matters Certain Relationships and Related Party Transactions Other Matters

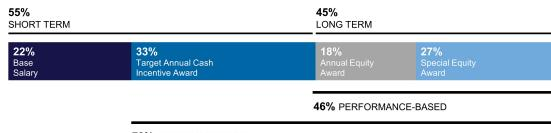
#### **Settlement of Performance-Based Equity Awards**

Ms. Gregory did not receive a performance-based equity award in 2021, and therefore no PSUs were settled for Ms. Gregory following the performance period that ended on December 31, 2023. Ms. Gregory's equity award in 2020 was intended to cover the three year period ended December 31, 2022. The PSUs granted to Ms. Gregory in 2020 expired in March 2023, and she received zero shares because the Company's performance did not achieve the requisite threshold level.



## **David Ni**Chief Strategy Officer

#### 2023 Annual Compensation Mix



78% AT RISK / VARIABLE

#### **2023 Compensation Elements**

As shown in the table below, for 2023, the Compensation Committee increased Mr. Ni's annual base salary by 29% during its annual review in recognition of the increased strategic importance to the Company of Mr. Ni's role as Chief Strategy Officer and in light of competitive conditions. In the role of Chief Strategy Officer, Mr. Ni reports directly to the CEO and has assumed responsibility for executing Company strategic initiatives in addition to leading our M&A function.

Also shown in the table below, Mr. Ni received grants of PSUs and RSUs under our annual senior management LTI program in in March 2023. These awards comprised 70% PSUs and 30% RSUs.

In addition to his annual equity award, Mr. Ni received a special equity award of 4,488 RSUs with a grant date fair value of \$999,926, awarded on March 20, 2023, which vest in a lump sum on February 4, 2026. The Compensation Committee restructured Mr. Ni's outstanding award of 11,441 RSUs to extend the vesting date from February 4, 2025 to February 4, 2026. The Compensation Committee implemented this arrangement, which increases the award, but delays the vesting of the previously granted portion of the award, as a tool for longer term retention and alignment of interests. The Compensation Committee believes that the extension and new grant provide strong motivation for Mr. Ni to deliver long-term results that drive value for shareholders in his critical role of executing the Company's acquisition strategy.

	Type of Compensation	2023 Amounts	2022 Amounts
Base Salary (from April 1, 2023)	Fixed	\$900,000	\$700,000
Annual Cash Incentive Award (Target)	Performance-Based	\$1,350,000	\$1,050,000
Annual Equity Award (Grant Date Fair Value)	Performance-Based (Cliff-Vesting PSUs) <sup>(1)</sup>	\$489,937	\$381,377
	At-Risk (Tranche-Vesting RSUs) <sup>(1)</sup>	\$210,100	\$163,559
Special Equity Award (Annualized Grant Date Fair Value)	At-Risk (Cliff-Vesting RSUs) <sup>(2)</sup>	\$1,083,324	\$750,015
Annual Compensation Mix		\$4,033,361	\$3,044,951

<sup>(1)</sup> Mr. Ni was awarded a target amount of 2,199 PSUs, and 943 RSUs on March 1, 2023 with the terms and conditions described in the section above entitled "Long-Term Incentive Compensation."

<sup>(2)</sup> Special equity awards comprise RSUs that cliff-vest on the third anniversary of the grant date. For Mr. Ni, the Special Equity Award row includes (i) 11,441 RSUs, granted on February 4, 2022, which the Compensation Committee restructured to extend the vesting date from February 4, 2025 to February 4, 2026, and (ii) 4,488 RSUs, granted on March 20, 2023, which vest in a lump sum on February 4, 2026. Amounts shown in the table in respect of these awards are annualized by dividing the grant date fair value of each award by three and including such amount in the year of grant and the two subsequent years, except in the case of the special equity award granted to Mr. Ni on February 4, 2022 that was restructured by the Compensation Committee, which amount is instead annualized by dividing the grant date fair value by four and including such amount in the year of grant and the three subsequent years.

#### 2023 Annual Cash Incentive Award

Mr. Ni earned an annual incentive payment of \$1,357,845, or 101% of target, based on the final achievement of the Company's financial performance, corporate objectives, and his pre-established individual performance goals, as described below.

Bonus Component <sup>(1)</sup>	Performance Criteria	Component Weighting	Actual Payout as a Percent of Target	Award Payout
Financial Component	Adjusted ROE	20%	105.4%	\$284,595
Corporate Component	As set out on pg. 51	50%	100.0%	\$675,000
Individual Component	Individual goals detailed below	30%	98.3%	\$398,250
Committee Discretion	No discretion applied	N/A	N/A	\$—
Total		100%	101%	\$1,357,845

(1) The financial and corporate component multipliers vary by executive as they are each entitled to earn different percentages of their base salary as a bonus depending on the Company's financial and corporate component achievement. Therefore, the same levels of financial and corporate component achievement translates into slightly different percentages of earned target bonus award opportunity for each executive.

Individual Performance Objective	Weighting	Achievement Level	Description of Achievement
Evaluate, manage, and execute run-off acquisitions that meet or exceed expected return projections	55%	Target	<ul> <li>Oversaw analysis of strong transaction pipeline completing three transactions.</li> <li>Advanced key strategic transactions resulting in two block share repurchases and the addition of a new minority investor.</li> <li>Drove monetization of minority investments and completed StarStone/Atrium transaction, resolving put/call rights.</li> </ul>
Develop M&A operating capability	15%	Target	<ul> <li>Led operational improvements in M&amp;A function that increased cross-functional collaboration for evaluation of run-off transactions.</li> </ul>
Build out M&A team expertise and depth	5%	Maximum	Embedded new EVP of M&A serving as team lead and strengthened M&A capabilities.
Execute and manage process enhancements within M&A function	5%	Target	Executed and managed the development and implementation of new transaction evaluation metrics and data driven approach.
Implement business development strategy	5%	Threshold	<ul> <li>Focused sourcing and marketing efforts to identify potential run- off business aligned with Company's core claims management competencies.</li> </ul>
Support FP&A development and implementation of run- off portfolio performance monitoring on a per transaction basis	5%	Target	Collaborated with FP&A function resulting in delivery of run-off portfolio performance reporting capability.
Achieve specified people management goals, including group employee engagement score above benchmark	5%	Target	Supported achievement of HR strategic initiatives to drive high performance and engagement achieving for the second consecutive year a high engagement index nine percentage points above the industry benchmark, high upper quartile.
Engage and contribute to Group Executive Leadership Program	5%	Target	<ul> <li>Engaged in the Group Executive Leadership Program to foster collaboration and support strong organizational culture and overall performance.</li> <li>The team's aggregated results were ahead of benchmarks on all of the leadership capabilities identified as core to high performing executive teams.</li> <li>Program laid the foundation for executive team's comprehensive strategy review completed at the end of 2023.</li> </ul>

Percentage of Target Individual Performance Objective Achieved: 98.3%

**Other Matters** 

#### **Settlement of Performance-Based Equity Awards**

The table below sets forth the number of ordinary shares that Mr. Ni earned as a result of the settlement of PSU awards with a performance period that ended on December 31, 2023, which were based on the Company's achievement of Operating Income ROE and FDBVPS.

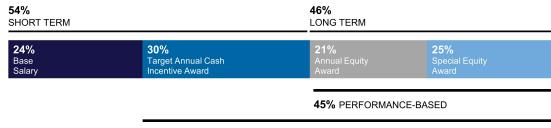
Financial Metric	Target PSUs Awarded in 2021	Actual Performance as a Percent of Target	PSUs Settled as Ordinary Shares
Operating Income ROE	461	65.7%	303
FDBVPS	461	<del>-</del> %	_
Total	922	33%	303



#### Paul Brockman

Chief Operating Officer and Interim CEO of Enstar (EU) Limited

#### 2023 Annual Compensation Mix



76% AT RISK / VARIABLE

#### **2023 Compensation Elements**

As shown in the table below, for 2023, the Compensation Committee increased Mr. Brockman's annual base salary by 11.1% in connection with his promotion to the role of COO and in light of competitive conditions.

Also shown below in the table below, Mr. Brockman received grants of PSUs and RSUs under our annual senior management LTI program in in March 2023. These awards comprised 70% PSUs and 30% RSUs.

In addition to his annual equity award, Mr. Brockman received a special equity award of 4,488 RSUs with a grant date fair value of \$999,926, awarded on March 20, 2023 and scheduled to cliff vest on July 1, 2025. The Compensation Committee also restructured Mr. Brockman's existing award of 8,340 RSUs to extend the vesting date from July 1, 2024 to July 1, 2025. The Compensation Committee implemented this arrangement, which increases the award, but delays the vesting of the previously granted portion of the award, as a tool for longer term retention and alignment of interests. The restructured award was related to his promotion to the critical role of COO, and is intended to continue to motivate Mr. Brockman through and beyond the vesting period.

	Type of Compensation	2023 Amounts	2022 Amounts
Base Salary (from April 1, 2023)	Fixed	\$800,000	\$720,000
Annual Cash Incentive Award (Target)	Performance-Based	\$1,000,000	\$900,000
Annual Equity Award (Grant Date Fair Value)	Performance-Based (Cliff-Vesting PSUs) <sup>(1)</sup>	\$503,974	\$489,895
	At-Risk (Tranche-Vesting RSUs) <sup>(1)</sup>	\$216,116	\$209,992
Special Equity Award (Annualized Grant Date Fair Value)	At-Risk (Cliff-Vesting RSUs) <sup>(2)</sup>	\$833,292	\$499,983
Annual Compensation Mix		\$3,353,382	\$2,819,870

<sup>(1)</sup> Mr. Brockman was awarded a target amount of 2,262 PSUs and 970 RSUs on March 1, 2023 with the terms and conditions described in the section above entitled "Long-Term Incentive Compensation."

<sup>(2)</sup> Special equity awards comprise RSUs that cliff-vest on the third anniversary of the grant date. For Mr. Brockman, the Special Equity Award row includes (i) 8,340 RSUs, granted on July 1, 2021, which the Compensation Committee restructured to extend the vesting date from July 1, 2024 to July 1, 2025, and (ii) 4,488 RSUs, granted on March 20, 2023, which vest in a lump sum on July 1, 2025. Amounts shown in the table in respect of these awards are annualized by dividing the grant date fair value of each award by three and including such amount in the year of grant and the two subsequent years, except in the case of the special equity award granted to Mr. Brockman on July 1, 2021 that was restructured by the Compensation Committee, which amount is instead annualized by dividing the grant date fair value by four and including such amount in the year of grant and the three subsequent years.

#### 2023 Annual Cash Incentive Award

Mr. Brockman earned an annual incentive payment of \$1,041,670, or 105% of target, based on the final achievement of the Company's financial performance, corporate objectives, and his pre-established individual performance goals, as described below.

The AIP allows for the Compensation Committee to apply a positive or negative discretionary adjustment of up to 10% on the formulaic bonus outcome of an executive. For 2023, the Compensation Committee increased Mr. Brockman's final 2023 award payout by 10% in recognition of his significant contributions and outperformance on key operational matters.

Bonus Component <sup>(1)</sup>	Performance Criteria	Component Weighting	Actual Payout as a Percent of Target	Award Payout
Financial Component	Adjusted ROE	20%	106.5%	\$212,973
Corporate Component	As set out on pg. 51	50%	100.0%	\$500,000
Individual Component	Individual goals detailed below	30%	78.0%	\$234,000
Committee Discretion	10% discretion applied as discussed above	N/A	N/A	\$94,697
Total		100%	105%	\$1,041,670

<sup>(1)</sup> The financial and corporate component multipliers vary by executive as they are each entitled to earn different percentages of their base salary as a bonus depending on the Company's financial and corporate component achievement. Therefore, the same levels of financial and corporate component achievement translates into slightly different percentages of earned target bonus award opportunity for each executive.

Individual Performance Objective	Weighting	Achievement Level	Description of Achievement
Achieve 2023 Group Technical Business Plan	50%	Threshold	<ul> <li>Delivered threshold level of achievement against stretch technical plan, with significant macro headwinds.</li> <li>Claims management results outperformed industry benchmark and delivered \$131 million of run-off liability earnings.</li> </ul>
Assume global operational leadership and implement COO target operating model	12.5%	Target	<ul> <li>Successfully transitioned to role of Chief Operating Officer.</li> <li>Progressed global claims target operating model.</li> <li>Represented the Company and its performance and claims capabilities to investors and the industry at large through participation in investor relations and business development conferences.</li> </ul>
Deliver Claims executive leadership succession plan and implement global claims strategy	12.5%	Target	<ul> <li>Recruited new hire Chief Claims Officer and positioned claims function for transition of leadership.</li> <li>Oversaw continued execution of global claims management strategy.</li> <li>Addressed European regional leadership succession plan.</li> </ul>
Further embed and develop claims management information	5%	Threshold	<ul> <li>Continued development and utilization of upgraded management information structure and reporting.</li> </ul>
Contribute to improved run- off portfolio performance monitoring and reporting	5%	Target	Played integral role in the development and enhancement of run- off portfolio performance management reporting.
Deliver improved regional claims management system	5%	Target	Sponsored and oversaw the development of an improved claims management system for the European region.
Achieve specified people management goals, including group employee engagement score above benchmark	5%	Target	<ul> <li>Supported achievement of HR strategic initiatives to drive high performance and engagement achieving for the second consecutive year a high engagement index nine percentage points above the industry benchmark, high upper quartile.</li> </ul>
Engage and contribute to Group Executive Leadership Program	5%	Target	<ul> <li>Engaged in the Group Executive Leadership Program to foster collaboration and support strong organizational culture and overall performance.</li> <li>The team's aggregated results were ahead of benchmarks on all of the leadership capabilities identified as core to high performing executive teams.</li> <li>Program laid the foundation for executive team's comprehensive strategy review completed at the end of 2023.</li> </ul>

Percentage of Target Individual Performance Objective Achieved: 78.0%

#### **Settlement of Performance-Based Equity Awards**


The table below sets forth the number of ordinary shares that Mr. Brockman earned as a result of the settlement of PSU awards with a performance period that ended on December 31, 2023, which were based on the Company's achievement of Operating Income ROE and FDBVPS.

Financial Metric	Target PSUs Awarded in 2021	Actual Performance as a Percent of Target	PSUs Settled as Ordinary Shares
Operating Income ROE	729	65.7%	479
FDBVPS	729	—%	_
Total	1458	33%	479



## Nazar Alobaidat Chief Investment Officer

#### 2023 Annual Compensation Mix



76% AT RISK / VARIABLE

#### **2023 Compensation Elements**

As shown in the table below, for 2023, the Compensation Committee increased Mr. Alobaidat's annual base salary by 8.3% in recognition of his strategically important role in directing the Company's investment portfolio and in light of competitive market practice.

Also shown in the table below, Mr. Alobaidat received grants of PSUs and RSUs under our annual senior management LTI program in in March 2023. These awards comprised 70% PSUs and 30% RSUs.

In addition to his annual equity award, Mr. Alobaidat received a special equity award of 4,488 RSUs with a grant date fair value of \$999,926, awarded on March 20, 2023, which vest in a lump sum on March 20, 2026. This award was provided to be a retention incentive for Mr. Alobaidat that reflects the importance to the Company of Mr. Alobaidat's role in managing and designing the Company's strategic asset allocation and his specific expertise in building and managing investment portfolios for our acquired legacy business. The Compensation Committee also believes that the grant provides strong motivation to deliver long-term results in alignment with shareholder interests.

	Type of Compensation	2023 Amounts	2022 Amounts
Base Salary (from April 1, 2023)	Fixed	\$650,000	\$600,000
Annual Cash Incentive Award (Target)	Performance-Based	\$812,500	\$750,000
Annual Equity Award (Grant	Performance-Based (Cliff-Vesting PSUs) <sup>(1)</sup>	\$419,978	\$406,159
Date Fair Value)	At-Risk (Tranche-Vesting RSUs) <sup>(1)</sup>	\$180,022	\$173,994
Special Equity Award (Annualized Grant Date Fair Value)	At-Risk (Cliff-Vesting RSUs) <sup>(2)</sup>	\$666,639	\$333,330
Annual Compensation Mix		\$2,729,139	\$2,263,483

<sup>(1)</sup> Mr. Alobaidat was awarded a target amount of 1,885 PSUs, and 808 RSUs on March 1, 2023 with the terms and conditions described in the section above entitled "Long-Term Incentive Compensation."

#### 2023 Annual Cash Incentive Award

Mr. Alobaidat earned an annual incentive payment of \$818,166, or 101% of target, based on the final achievement of the Company's financial performance, corporate objectives, and his pre-established individual performance goals, as described below.

**Other Matters** 

<sup>(2)</sup> Special equity awards comprise RSUs that cliff-vest on the third anniversary of the grant date. For Mr. Alobaidat, the Special Equity Award row includes (i) 4,003 RSUs, granted on March 30, 2021, which vest in a lump sump on March 30, 2024 and (ii) 4,488 RSUs, granted on March 20, 2023, which vest in a lump sum on March 20, 2026. Amounts shown in the table in respect of these awards are annualized by dividing the grant date fair value of each award by three and including such amount in the year of grant and the two subsequent years.

Proxy Statement	Corporate	Executive	Audit Matters	Certain Relationships and	Other Matters
Summary	Governance	Compensation	Addit Matters	Related Party Transactions	Other matters

Bonus Component <sup>(1)</sup>	Performance Criteria	Component Weighting	Actual Payout as a Percent of Target	Award Payout
Financial Component	Adjusted ROE	20%	106.5%	\$173,041
Corporate Component	As set out on pg. 51	50%	100.0%	\$406,250
Individual Component	Individual goals detailed below	30%	98.0%	\$238,875
Committee Discretion	No discretion applied	N/A	N/A	\$—
Total		100%	101%	\$818,166

(1) The financial and corporate component multipliers vary by executive as they are each entitled to earn different percentages of their base salary as a bonus depending on the Company's financial and corporate component achievement. Therefore, the same levels of financial and corporate component achievement translates into slightly different percentages of earned target bonus award opportunity for each executive

Individual Performance Objective	Weighting	Achievement Level	Description of Achievement
Meet or exceed specified net investment income targets	40%	Maximum	<ul> <li>Exceeded full year net investment income plan despite significant market volatility, with \$647 million in net investment income for the year.</li> </ul>
Design investment strategies for M&A prospects to achieve risk- adjusted return objectives	25%	Target	<ul> <li>Successfully developed and deployed investment strategies within compliance and risk parameters for transactions with QBE, RACQ and AIG.</li> <li>Reviewed and optimized the Company's strategic asset allocation to reflect macro environment trends.</li> <li>Successfully managed funding for accretive share buyback transactions and other strategies.</li> </ul>
Support FP&A development of executive reporting	15%	Target	<ul> <li>Provided significant input and analysis into the development of the five-year model and liquidity forecasts to improve strategic decision making.</li> </ul>
Achieve specified people management goals, including group employee engagement score above benchmark	10%	Below Threshold	<ul> <li>Due to competing priorities, the targeted level of achievement on certain people management goals was below threshold, offsetting satisfactory completion of other such goals.</li> </ul>
Engage and contribute to Group Executive Leadership Program	10%	Target	<ul> <li>Engaged in the Group Executive Leadership Program to foster collaboration and support strong organizational culture and overall performance.</li> <li>The team's aggregated results were ahead of benchmarks on all of the leadership capabilities identified as core to high performing executive teams.</li> <li>Program laid the foundation for executive team's comprehensive strategy review completed at the end of 2023.</li> </ul>

Percentage of Target Individual Performance Objective Achieved: 98.0%

#### **Settlement of Performance-Based Equity Awards**

The table below sets forth the number of ordinary shares that Mr. Alobaidat earned as a result of the settlement of PSU awards with a performance period that ended on December 31, 2023, which were based on the Company's achievement of Operating Income ROE and FDBVPS.

Financial Metric	Target PSUs Awarded in 2021	Actual Performance as a Percent of Target	PSUs Settled as Ordinary Shares
Operating Income ROE	770	65.7%	506
FDBVPS	771	—%	_
Total	1541	33%	506

#### **Executive Employment Agreements**

Employment contracts are required in certain jurisdictions in which our executive officers are based. The Board also sees the value in entering into employment contracts for key executives in order to obtain restrictive covenants for non-competition, non-solicitation and confidentiality, and to promote a sense of security and cohesiveness among the leadership team. As such, we have entered into employment agreements with each of our executive officers. See "Executive Compensation Tables - Narrative Disclosure to Summary Compensation Table and Grants of Plan Based Awards Table - Employment Agreements with Executive Officers" below for a summary of the material terms of the employment agreements currently in effect.

#### Other Benefits and Perquisites

We provide certain additional benefits in furtherance of our objective of retaining and attracting key talent and pursuant to contractual provisions. In 2023, our executive officers participated in the same group insurance and employee benefit plans, including long-term disability insurance, life insurance, and medical and dental benefits on the same basis as our other salaried employees. We pay the employee's share of Bermudian government payroll and social insurance taxes for all of our Bermuda employees, including our executive officers based in Bermuda, which we believe is common practice at other Bermuda-based public companies. Our Bermuda-based executive officers also receive a payment in lieu of a retirement benefit contribution, as described below in "Executive Compensation Table - Narrative Disclosure to Summary Compensation Table and Grants of Plan-Based Awards Table - Retirement and Other Benefits." Our U.S.-based executive officers participate in our U.S. 401(k) plan, which has matching contributions. Mr. Silvester's employment agreement provides for certain additional benefits such as expense reimbursements for non-plan medical and dental items, reimbursement for Bermuda-to-U.K. personal commercial travel, and a housing benefit in Bermuda.

The Company's policy permits our executive officers to use private aircraft travel in limited circumstances where it provides work efficiency and scheduling advantages. If a trip or portion of a trip for a business purpose includes elements or routing for the executive's convenience, the trip can proceed if within policy limits or subject to the Chairman of the Board's approval. Any incremental cost to the Company associated with such personal use is reported in the Summary Compensation Table. During 2023, the CEO's immediate family members accompanied him on certain business flights at no incremental cost to the Company. The Company's policy has an aggregate limit of all private aircraft travel of \$500,000 and a sub-limit of \$150,000 for Company-funded other acceptable use by the CEO. Any Company-funded other acceptable use would be reported in the Summary Compensation Table, although there was none in 2023.

#### **Change in Control and Post-Termination Payments**

Upon a qualifying termination or change in control, our executive officers may be entitled to vesting of equity-based incentive awards and other severance payments and benefits pursuant to the terms of the Equity Plan and their employment agreements. These benefits vary, and are described below under "Executive Compensation Tables - Potential Payments Upon Termination or Change in Control."

The terms of the employment agreements reflect arm's-length negotiations between us and each executive officer regarding change in control and post-termination payments. See "Executive Compensation Tables - Narrative Disclosure to Summary Compensation Table and Grants of Plan Based Awards Table - Employment Agreements with Executive Officers" below for a summary of the employment agreements currently in effect.

#### **Clawback of Incentive Compensation**

We have adopted a recoupment policy (the "Clawback Policy") to comply with NASDAQ listing standards implementing the compensation recovery requirements under the Dodd-Frank Wall Street Reform and Consumer Protection Act. The Clawback Policy requires the Compensation Committee to recoup certain cash and equity incentive compensation paid or granted to certain current and former executives officers in the event the Company is required to prepare an accounting restatement due to material noncompliance with any financial reporting requirement under the federal securities laws. Under the policy, the Compensation Committee will require recoupment if it determines that incentive-based compensation received by an executive exceeded the amount of

incentive-based compensation that otherwise would have been received, had it been calculated based on the restated financial results. In addition, our Clawback policy allows the Committee to seek recoupment from or adjust the outstanding awards of any employee or director who engages in fraud, theft, misappropriation or embezzlement, or otherwise acts in a bad faith manner that damages or impairs the Company or its business.

Our AIP works in conjunction with the Clawback Policy in that it allows the Compensation Committee to cancel an award if the program participant has engaged in conduct or acts determined to be materially injurious, detrimental, or prejudicial to the Company's interest, and allows us to recoup any amount in excess of what the participant should have received under the terms of the award for any reason, including financial restatement, mistake in calculations, or other administrative error. Awards made under our Equity Plan are also subject to the Clawback Policy. In addition to the Clawback Policy, our Equity Plan provides that the Compensation Committee has the authority to require disgorgement of any profit, gain, or other benefit received in respect of restricted shares, options, and stock appreciation rights for a period of up to 12 months prior to the grantee's termination for cause. As a publicly traded company, the mandates of the Sarbanes-Oxley Act requiring clawback of compensation under specified circumstances also apply to us.

#### **Other Matters**

#### **Hedging**

Under our Insider Trading Policy, our directors, officers and employees (and members of such individuals' immediate family with whom such individuals share a household, other persons with whom such individuals share a household, persons who principally rely on such individuals for financial support, and persons or entities over whom such individuals have control or influence with respect to a transaction in securities (i.e., a trustee of a trust or an executor of an estate)) are prohibited from: (1) engaging in any hedging or monetization transactions involving our securities, such as zero-cost collars and forward sale contracts, and (2) trading in derivatives of our securities, such as exchange-traded put or call options and forward transactions. Further, such individuals are prohibited from short selling our shares.

#### **Share Ownership Guidelines**

Our Share Ownership Guidelines require our executive officers, directors, and certain members of senior management to achieve and maintain ownership of our ordinary shares at the levels specified in the table below within seven years of becoming subject to the guidelines. An individual may not sell or otherwise dispose of Company shares following the conclusion of the seven year accumulation period until he or she has met his or her minimum ownership requirement, except that shares may be withheld upon vesting to satisfy tax obligations. Persons subject to the guidelines who have not yet met their share ownership objective during the accumulation period must retain 50% of the shares (after paying taxes) obtained from option exercises or from the release of performance shares or restricted stock awards until the earlier of the date on which the share ownership objective is met or separation from the Company. In cases where covered persons hold multiple roles with different share ownership requirements, the higher ownership requirement applies. All covered persons are currently in compliance with our Share Ownership Guidelines, which are as follows:

Officer	Ownership Requirement
CEO	6x base salary
President	3x base salary
Other Executive Officers and Select Members of Senior Management	2x base salary
Non-Employee Directors	5x annual Board cash retainer

Individuals may satisfy their ownership requirements with (i) shares owned directly or indirectly (including shares owned by a spouse, a trust or other estate planning vehicle, and shares represented by amounts invested in a retirement account or deferred compensation plan maintained by the Company or an affiliate), (ii) time vested restricted stock, RSUs or phantom stock, or (iii) share units held in a non-employee director's deferred compensation plan. PSUs, shares pledged as collateral for any reason, unexercised stock appreciation rights and

options (whether vested or unvested), and long-term incentive performance awards that may be settled in cash (whether vested or unvested) do not count towards applicable ownership requirements. Directors who are representatives of significant shareholders may satisfy minimum ownership requirements by reference to their represented entity's shares, and non-employee directors who waive all remuneration are exempt from minimum ownership requirements.

Shares are valued based on the higher of (i) the closing price on the trading day immediately preceding the date of calculation, and (ii) the average closing price for the three-year period immediately preceding (and ending on the trading date immediately prior to) the date of calculation. A copy of our Share Ownership Guidelines is available on our website at <a href="http://www.enstargroup.com/corporate-governance">http://www.enstargroup.com/corporate-governance</a>.

#### **Accounting Treatment of Compensation**

We account for equity compensation paid to our employees based on the guidance of the Share-Based Payment topic of the Financial Accounting Standards Board Accounting Standards Codification, which requires us to estimate and record an expense for each award of equity compensation over the service period of the award. Accounting rules also require us to record cash compensation as an expense at the time the obligation is incurred.

#### **Compensation Risk Assessment**

As part of our risk management practices, the Compensation Committee reviews and considers risk implications of and incentives created by our executive compensation program and our compensation policies and practices for the Company as a whole. At the Compensation Committee's direction, our Group Chief Risk Officer and Group General Counsel annually conduct a risk assessment of our compensation policies and practices for executives and all employees, which is discussed and reviewed by the Compensation Committee. The review analyzes compensation governance processes, situations where compensation programs may have the potential to raise material risks to the Company, internal controls that mitigate the risk of incentive compensation having an adverse effect, and program elements that further mitigate these risks. Through this review, the Compensation Committee has concluded that our compensation program does not create risks that are reasonably likely to have a material adverse effect on us.

#### **Human Resources and Compensation Committee Report**

The Human Resources and Compensation Committee has reviewed and discussed the Compensation Discussion and Analysis set forth above with our management. Based on its review and discussions, the Human Resources and Compensation Committee recommended to our Board of Directors that the Compensation Discussion and Analysis be included in this proxy statement and incorporated by reference into our Annual Report on Form 10-K filed with the SEC on February 22, 2024 for the year ended December 31, 2023.

#### **HUMAN RESOURCES AND COMPENSATION COMMITTEE**



B. Frederick Becker (Chair)



Robert J. Campbell



**Hans-Peter Gerhardt** 



**Poul A. Winslow** 

#### **EXECUTIVE COMPENSATION TABLES**

Corporate

Governance

#### **Summary Compensation Table**

The following table sets forth compensation earned in the years presented by our CEO, President (who served as our CFO during a portion of 2023), CFO, CSO, COO, and CIO. These individuals are referred to in this proxy statement as the "executive officers" or the "named executive officers."

Name & Principal Position	Year	Salary <sup>(1)</sup>	Bonus	Stock Awards <sup>(2)</sup>	Option Awards <sup>(3)</sup>	С	Non-Equity Plan Incentive ompensation <sup>(4)</sup>	Co	All Other ompensation	Total
Dominic Silvester <sup>(5)</sup>	2023	\$ 2,500,000	\$ _	\$ _	\$ _	\$	3,821,959	\$	1,170,367	\$ 7,492,326
Chief Executive Officer	2022	\$ 2,500,000	\$ _	\$ _	\$ 15,413,418	\$	2,101,563	\$	926,210	\$ 20,941,190
	2021	\$ 1,901,561	\$ _	\$ _	\$ _	\$	2,289,894	\$	998,327	\$ 5,189,781
Matthew Kirk <sup>(6)</sup>	2023	\$ 515,000	\$ _	\$ 419,978	\$ _	\$	551,070	\$	16,754	\$ 1,502,802
Chief Financial Officer										
Orla Gregory <sup>(7)</sup>	2023	\$ 1,350,000	\$ _	\$ 12,000,008	\$ _	\$	2,042,297	\$	353,316	\$ 15,745,621
President and Former	2022	\$ 1,200,000	\$ _	\$ _	\$ _	\$	982,950	\$	296,711	\$ 2,479,661
Chief Financial Officer	2021	\$ 1,200,000	\$ _	\$ _	\$ _	\$	1,318,139	\$	296,711	\$ 2,814,850
David Ni <sup>(8)</sup>	2023	\$ 846,154	\$ _	\$ 1,699,964	\$ _	\$	1,357,845	\$	19,800	\$ 3,923,762
Chief Strategy Officer	2022	\$ 700,000	\$ _	\$ 3,544,996	\$ _	\$	933,556	\$	18,300	\$ 5,196,852
Paul Brockman <sup>(9)</sup>	2023	\$ 778,462	\$ _	\$ 1,720,016	\$ _	\$	1,041,670	\$	19,800	\$ 3,559,948
Chief Operating Officer and Interim CEO of	2022	\$ 714,615	\$ _	\$ 699,887	\$ _	\$	739,736	\$	18,300	\$ 2,172,539
Enstar (EU)	2021	\$ 610,848	\$ _	\$ 2,520,036	\$ _	\$	531,795	\$	17,400	\$ 3,680,080
Nazar Alobaidat <sup>(10)</sup>	2023	\$ 636,538	\$ _	\$ 1,599,927	\$ _	\$	818,166	\$	19,800	\$ 3,074,431
Chief Investment	2022	\$ 594,683	\$ _	\$ 580,153	\$ _	\$	625,446	\$	18,300	\$ 1,818,582
Officer	2021	\$ 572,339	\$ _	\$ 1,550,071	\$ _	\$	454,478	\$	17,400	\$ 2,594,287

- (1) All base salary amounts are presented in United States Dollars ("USD"). Certain amounts paid to Mr. Silvester in British Pounds ("GBP") have been converted to USD for presentation in this Summary Compensation Table as described below.
- (2) The amounts shown in the Stock Awards column represent the aggregate grant date fair value of RSUs and PSUs granted to our executive officers in the applicable fiscal year, computed in accordance with FASB ASC Topic 718, excluding the effect of estimated forfeitures. The assumptions made in the valuation of stock awards are discussed in Note 22 Share-Based Compensation and Pensions to our consolidated financial statements in our Annual Report on Form 10-K for the year ended December 31, 2023. Amounts reported in the table in respect of PSUs granted in 2023 reflect a "target" level of performance, and the grant date fair value of such awards was as follows: Matthew Kirk \$293,873; Orla Gregory \$9,000,006; David Ni \$489,937; Paul Brockman \$503,974; and Nazar Alobaidat \$419,978. If the maximum level of performance were to be achieved, then the number of shares that would be received in respect of such 2023 PSUs would be 200% of the number of PSUs granted, and the grant date value of such awards would have been as follows: Matthew Kirk \$587,746; Orla Gregory \$18,000,012; David Ni \$979,874; Paul Brockman \$1,007,947; and Nazar Alobaidat \$839,956. Whether the recipients of PSUs ultimately receive any shares in respect of PSU awards depends on whether Enstar achieves certain levels of growth in FDBVPS, Operating Income ROE (for PSU awards granted in 2021) or Adjusted ROE (for PSU awards granted in 2022 and 2023), as set forth in each award agreement.
- (3) The amounts shown in the Option Awards column represent the aggregate grant date fair value of a grant to Mr. Silvester of a Joint Share Ownership Interest in 565,630 ordinary shares under our Joint Share Ownership Plan, a sub-plan of our Amended and Restated 2016 Equity Incentive Plan. The grant date fair value of the Joint Share Ownership Interest is computed in accordance with FASB ASC Topic 718, excluding the effect of estimated forfeitures, using a Monte Carlo valuation model. Under the terms of a joint share ownership agreement between Enstar, Mr. Silvester and the trustee (the "Trustee") of the Enstar Group Limited Employee Benefit Trust (the "Trust"), Mr. Silvester holds a shared ownership interest with the Trustee in the ordinary shares underlying the award, subject to certain vesting and other conditions. Under the terms of the original joint share ownership agreement, 80% of Mr. Silvester's interest was scheduled to vest on January 21, 2023 (the "Original Vesting Date") and 20% of Mr. Silvester's interest was scheduled vest on the Original Vesting Date only if the growth of Enstar's FDBVPS between January 1, 2020 and December 31, 2022 met or exceeded a compound annual growth rate of 10%, except in certain instances of change of control, as defined in the joint share ownership agreement, or the lapse of his interest. Under the original joint share ownership agreement, if the market price of an ordinary share on both the Original Vesting Date and the date on which the value of Mr. Silvester's interest is realized was equal to or greater than the "Hurdle" price of \$266.00, Mr. Silvester would have been entitled to 100% of any value in the ordinary shares held by the Trust above \$205.89 per share. The amount shown in the Option Awards column for the year ended December 31, 2020 represents the aggregate grant date fair value of Mr. Silvester's Joint Share Ownership Interest on the original grant date. On July 1, 2022, the joint share ownership agreement was amended to change the scheduled vesting date from January 21, 2023 to January 21, 2025 (the "Amended Vesting Date") and to increase the Hurdle to \$315.53. As a result, under the amended joint share ownership agreement, if the market price of an ordinary share on both the Amended Vesting Date and the date on which the value of Mr. Silvester's interest is realized is equal to or greater than \$315.53, Mr. Silvester will be entitled to 100% of any

value in the ordinary shares held by the Trust above \$205.89 per share. The amount shown in the Option Awards column for the year ended December 31, 2022 represents the incremental grant date fair value, computed in accordance with FASB ASC Topic 718 excluding the effect of estimated forfeitures, using a Monte Carlo valuation model, of Mr. Silvester's Joint Share Ownership Interest on July 1, 2022 (the date the joint share ownership agreement was amended). As in the original joint share ownership agreement, the amended joint share ownership agreement provides that 20% of Mr. Silvester's interest will vest on the Amended Vesting Date only if the growth of Enstar's FDBVPS between January 1, 2022 and December 31, 2024 (extended by the amended joint share ownership agreement from December 31, 2022) meets or exceeds a compound annual growth rate of 10%, except in certain instances of change of control, as defined in the amended joint share ownership agreement, or the lapse of his interest.

- (4) The amounts shown in the Non-Equity Plan Incentive Compensation column reflect the actual performance-based annual incentive bonuses paid to each named executive officer for the applicable year pursuant to the Annual Incentive Compensation Program (the "AIP"). The bonuses paid pursuant to the AIP are described above in "Compensation Discussion and Analysis Annual Incentive Compensation."
- (5) Base salary amounts paid to Mr. Silvester for a portion of 2021 were paid in GBP and have been converted to USD at the then-prevailing exchange rate on the relevant payroll date. Mr. Silvester resided in the United Kingdom until March 31, 2021 when he relocated to Bermuda. As a result, one-fourth of Mr. Silvester's 2021 AIP award was paid in GBP, which resulted in conversion from USD to GBP at the prevailing exchange rate as of March 20, 2022. In addition, one-fourth of Mr. Silvester's 2021 retirement benefit was calculated and paid in GBP and has been converted to USD at the then-prevailing exchange rate on March 20, 2022. All Other Compensation for 2023 represents (A) cash contributions on the same terms provided to all employees in the same region as follows: (i) retirement benefit contribution (\$250,000) and (ii) Bermudian payroll and social insurance tax (\$218,316); (B) contractual benefits as follows: (i) Company-maintained apartment (\$268,615) and (ii) commercial air travel for executive and his spouse (\$423,185); and (C) other personal benefits as follows: (i) reimbursement of medical expenses (\$2,727), (ii) reimbursement of gym membership (\$1,266), (iii) reimbursement of home office expenses (\$6,258), and (iv) accompaniment of immediate family members on certain permitted business private flights at no incremental cost to the Company.
- (6) Mr. Kirk was appointed to the position of Chief Financial Officer, effective as of March 2, 2023. All Other Compensation for 2023 represents a Company matching contribution under our 401(k) plan (\$16,754). This Company matching contribution under our 401(k) plan is offered to all of our U.S.-based employees. Mr. Kirk was not a named executive officer in 2022 or 2021; as such, only his compensation for 2023 is reported.
- (7) Ms. Gregory served as our Chief Financial Officer until March 2, 2023, when Ms. Gregory was appointed as President. Following her appointment as President, Ms. Gregory no longer serves as the Company's Chief Financial Officer. All Other Compensation for 2023 represents: (i) cash payment in respect of retirement benefit contribution (\$135,000) and (ii) payment of Ms. Gregory's share of Bermudian payroll and social insurance tax (\$218,316). Both the retirement benefit contribution and the payroll and social insurance tax payment are payments we provide to all of our Bermuda-based employees.
- (8) All Other Compensation for 2023 represents a Company matching contribution under our 401(k) plan (\$19,800). This Company matching contribution under our 401(k) plan is offered to all of our U.S.-based employees. Mr. Ni was not a named executive officer in 2021; as such, only his compensation for 2022 and 2023 is reported.
- (9) All Other Compensation for 2023 represents a Company matching contribution under our 401(k) plan (\$19,800). This Company matching contribution under our 401(k) plan is offered to all of our U.S.-based employees.
- (10) All Other Compensation for 2023 represents a Company matching contribution under our 401(k) plan (\$19,800). This Company matching contribution under our 401(k) plan is offered to all of our U.S.-based employees.

#### **Grants of Plan-Based Awards in 2023**

Name	Award Type	Approval Date	Grant Date	Payout	imated Poss s Under Nor tive Plan Aw	n-Equity	Payout	nated Ful is Under I e Plan Av	Equity	All Other Stock Awards: Number of Shares of Stock or Units <sup>(3)</sup>	Grant Date Fair Value of Stock and Option Awards <sup>(4)</sup>
				Threshold	Target	Maximum	Threshold	Target	Maximum		
Dominic Silvester	AIP	n/a	n/a	\$ 2,250,000	\$3,750,000	\$ 4,950,000					
Matthew Kirk	AIP PSUs PSUs RSUs	n/a	n/a 3/20/2023 3/20/2023 3/20/2023	\$297,000	\$797,500	\$1,058,750	330	659 660	1,318	566	\$146,825 \$147,048 \$126,105
Orla Gregory	AIP PSUs PSUs RSUs	n/a	n/a 3/20/2023 3/20/2023 3/20/2023	\$ 945,000	\$2,030,000	\$ 2,695,000	10,099 10,099	20,197 20,198	40,394 40,396	13,465	\$4,499,892 \$4,500,114 \$3,000,002
David Ni	AIP PSUs PSUs RSUs RSUs	n/a	n/a 3/20/2023 3/20/2023 3/20/2023 3/20/2023	\$607,500	\$1,350,000	\$1,732,500	550 550	1,099 1,100	2,198 2,200	943 4,488	\$244,857 \$245,080 \$210,100 \$999,926
Paul Brockman	AIP PSUs PSUs RSUs RSUs	n/a	n/a 3/20/2023 3/20/2023 3/20/2023 3/20/2023			\$ 1,320,000	566 566	1,131 1,131	2,262 2,262		\$ 251,987 \$ 251,987 \$ 216,116 \$ 999,926
Nazar Alobaidat	AIP PSUs PSUs RSUs RSUs	n/a	n/a 3/20/2023 3/20/2023 3/20/2023 3/20/2023	\$ 351,000	\$ 812,500	\$ 1,072,500	471 472	942 943	1,884 1,886		\$ 209,878 \$ 210,100 \$ 180,022 \$ 999,926

**Audit Matters** 

- (1) The amounts reported in these columns represent estimated possible payouts of performance-based annual incentive cash bonuses under the Annual Incentive Compensation Program in respect of 2023, assuming threshold achievement, target achievement and maximum achievement of the applicable performance metrics and assuming full negative and positive exercise of the Committee Adjustment Amount for threshold and maximum awards, respectively. The Committee Adjustment Amount is described in detail in "Compensation Discussion and Analysis Annual Incentive Compensation Committee Adjustment Amount." The actual amounts paid to our named executive officers in respect of 2023 are included in the Summary Compensation Table in the "Non-Equity Incentive Plan Compensation" column.
- (2) The amounts reported in these columns represent grants pursuant to the Equity Plan during 2023 of PSUs that cliff vest following a three-year performance period, subject to the Company's achievement of certain levels of growth in FDBVPS or Adjusted ROE. Failure by the Company to attain at least a threshold level of financial performance during the performance period in respect of an award would result in zero vesting of PSUs under such award.
- (3) The amounts reported in this column represent grants pursuant to the Equity Plan during 2023 of time-vested RSUs. RSUs granted during 2023 vest in three approximately equal annual installments beginning one year from the grant date, except for 4,488 RSUs granted to Mr. Brockman, 4,488 RSUs granted to Mr. Ni, and 4,488 RSUs granted to Mr. Alobaidat, all of which cliff vest on the third anniversary of their grant date.
- (4) The amounts reported in this column represent the grant date fair value of awards granted to our named executive officers in 2023, computed in accordance with FASB ASC Topic 718, excluding the effect of estimated for

## Narrative Disclosure to Summary Compensation Table and Grants of Plan-Based Awards Table

#### **Employment Agreements with Named Executive Officers**

We have employment agreements with all of our named executive officers.

On July 1, 2022, we entered into an amended and restated employment agreement with Mr. Silvester to effect certain changes in connection with the extension of the term of the JSOP Award to 2025. Mr. Silvester's amended and restated employment agreement has a term expiring on January 31, 2025 and provides for an annual base salary of \$2,500,000. In addition, Mr. Silvester's employment agreement provides for certain benefits including a monthly housing allowance of \$20,000 and others described in "Compensation Discussion and Analysis - Other Benefits and Perquisites" above. Mr. Silvester's employment agreement does not contain an automatic renewal clause.

On March 21, 2023, Mr. Kirk entered into a new employment agreement in connection with his appointment to the position of Chief Financial Officer. Mr. Kirk's employment agreement continues for an indefinite term until terminated in accordance with its terms.

On March 21, 2023, in connection with her appointment to the position of President, we entered into an amendment to Ms. Gregory's existing amended and restated employment agreement dated as of January 21, 2020 and amended on September 16, 2021 and July 1, 2022. This amendment increased Ms. Gregory's annual base salary to \$1,400,000, and otherwise includes substantially the same terms and conditions as her existing agreement. Ms. Gregory's term of service under her employment agreement extends until March 1, 2026, and does not contain an automatic renewal clause.

Mr. Ni's employment agreement was entered into on February 4, 2022 and continues for an indefinite term until terminated in accordance with its terms.

On March 21, 2023, in connection with his appointment to the position of Chief Operating Officer, we entered into an amendment to Mr. Brockman's existing employment agreement dated as of January 8, 2018. This amendment (1) increased Mr. Brockman's annual base salary to \$800,000 and (2) provides that if Mr. Brockman's employment is terminated by us without "cause," Mr. Brockman would be entitled to: (A) salary continuation at his then-current base salary for the greater of (x) twelve months after the termination date or (y) the number of pay periods required by our severance pay plan; and (B) a pro rata bonus in respect of the year of termination, based on our achievement of the performance goals established in accordance with any incentive plan in which Mr. Brockman participates. The amendment otherwise includes similar terms and conditions as Mr. Brockman's existing agreement. Mr. Brockman's employment agreement continues for an indefinite term until terminated in accordance with its terms.

On June 6, 2023, we entered into an amended and restated employment agreement with Mr. Alobaidat, which amended and restated Mr. Alobaidat's existing employment agreement dated as of September 9, 2016. The amended and restated employment agreement provides that if Mr. Alobaidat's employment is terminated by us without "cause," Mr. Alobaidat would be entitled to: (A) salary continuation at his then-current base salary for the greater of (x) twelve months (or eighteen months if such termination without "cause" occurs following a change in control) after the termination date or (y) the number of pay periods required by our severance pay plan; (B) a pro rata bonus in respect of the year of termination, based on our achievement of the performance goals established in accordance with any incentive plan in which Mr. Alobaidat participates; and (C) Company-paid COBRA-continuation coverage for Mr. Alobaidat and any eligible dependents for a period of twelve months following the termination date. The amended and restated employment agreement also observed the Compensation Committee's decision to increase Mr. Alobaidat's annual base salary to \$650,000, effective April 1, 2023. The amended and restated employment agreement otherwise includes similar terms and conditions as Mr. Alobaidat's existing agreement. Mr. Alobaidat's amended and restated employment agreement continues for an indefinite term until terminated in accordance with its terms.

Additional material terms of each of the employment agreements are described below in the section entitled "Potential Payments upon Termination or Change in Control." The employment agreements also provide for certain benefits and certain restrictive covenants.

#### **Incentive Awards**

Awards granted under our Annual Incentive Compensation Program and our Equity Plan are described in "Compensation Discussion and Analysis - Annual Incentive Compensation" and "Long-Term Incentive Compensation," respectively.

#### **Retirement and Other Benefits**

We maintain retirement plans and programs for our employees in Bermuda, Australia, the United Kingdom, Europe, and the United States. On an annual basis, our employees and executive officers in Bermuda receive an amount equal to 10% of their base salaries in respect of a retirement benefit contribution. Our employees and executive officers in the United States receive a Company matching contribution under our 401(k) plan of up to 6% of base salary, subject to IRS maximums. The amounts paid to each of our executive officers in respect of these retirement benefits are included in the amounts shown in the "All Other Compensation" column of the Summary Compensation Table above. Amounts for other benefits included in the "All Other Compensation" column of the Summary Compensation Table are described in "Compensation Discussion and Analysis - Other Benefits and Perquisites."

#### **Outstanding Equity Awards at 2023 Fiscal Year-End**

The following table sets forth information regarding all outstanding equity awards held by the executive officers at December 31, 2023.

	Option Awards				Stock Awards <sup>(1)</sup>					
Name	Number of Securities Underlying Unexercised Options Exercisable		Option Exercise Price	Option Expiration Date	Number of Shares or Units of Stock That Have Not Vested	SI	arket Value of hares or Units of Stock That Have Not Vested	Equity Incentive Plan Awards: Number of Unearned Shares, Units or Other Rights That Have Not Vested	M Val	Equity Incentive Plan Awards: larket or Payout lue of Unearned Shares, Units or her Rights That lave Not Vested
<b>Dominic Silvester</b>	565,630 <sup>(2)</sup>	\$	315.53	4/21/2025 (2)	_	\$	_	_	\$	_
Matthew Kirk	_	\$		_	6,937 <sup>(3)</sup>	\$	2,041,906	3,449 <sup>(4)</sup>	\$	1,015,213
Orla Gregory	_	\$	_	_	13,465 <sup>(5)</sup>	\$	3,963,423	80,790 (6)	\$	23,780,537
David Ni	<u> </u>	\$			17,760 <sup>(7)</sup>	\$	5,227,656	5,568 (8)	\$	1,638,941
Paul Brockman	_	\$	_	<del>-</del>	15,022 <sup>(9)</sup>	\$	4,421,726	6,026 (10)	\$	1,773,753
Nazar Alobaidat	<del>_</del>	\$	_	<del>_</del>	10,471 (11)	\$	3,082,139	5,016 (12)	\$	1,476,460

- (1) Market value of stock awards based on \$294.35 per share, the closing price of our ordinary shares on December 31, 2023.
- (2) Represents Mr. Silvester's Joint Share Ownership Interest in 565,630 ordinary shares relating to an equity award granted to him under our Joint Share Ownership Plan, a sub-plan of our Equity Plan. Under the terms of a joint share ownership agreement between Enstar, Mr. Silvester and the trustee of the Enstar Group Limited Employee Benefit Trust (the "Trustee"), as amended on July 1, 2022, Mr. Silvester holds a shared ownership interest with the Trustee in the ordinary shares underlying the award, subject to certain vesting and other conditions (the "Executive Interest"). Except in certain instances of change of control, as defined in the joint share ownership agreement, or the lapse of his interest, 80% of Mr. Silvester's interest will vest on January 21, 2025 (the "Vesting Date") and 20% of Mr. Silvester's interest will vest on that date only if the growth of Enstar's FDBVPS between January 1, 2020 and December 31, 2024 meets or exceeds a compound annual growth rate of 10%. For a period of three months beginning on the Vesting Date, Mr. Silvester may realize the value, if any, of the Executive Interest. Upon expiration of the three-month period, the value, if any, of the Executive Interest will be realized automatically. Where the market prices of an ordinary share on both the Vesting Date and the date on which the value of Mr. Silvester's interest is realized are equal to or greater than \$315.53, Mr. Silvester will be entitled to 100% of any value in the ordinary shares held by the Trust above \$205.89 per share.
- (3) Reflects (a) 159 PSUs that cliff vested on March 1, 2024 following a three-year performance period that ended on December 31, 2023 upon the Company's achievement of certain levels of Operating Income ROE; (b) 290 RSUs scheduled to vest in two approximately equal annual installments beginning on March 20, 2024; (c) 2,089 RSUs scheduled to vest on March 30, 2024; (d) 566 RSUs scheduled to vest in three approximately equal annual installments beginning on March 20, 2024; and (e) 3,833 RSUs scheduled to vest on March 20, 2025. In addition, on March 1, 2021, the Compensation Committee awarded Mr. Kirk 241 PSUs (target level) that were scheduled to vest following a performance period that ended on December 31, 2023 only if and to the extent the Company achieved certain levels of growth in FDBVPS during such period. The performance objectives relating to book value per share did not meet threshold, and no PSUs vested in respect of that portion of the award.
- (4) Reflects (a) 304 PSUs (60% of target) that cliff vest following a three-year performance period that began on January 1, 2022 subject to the Company's achievement of certain levels of growth in FDBVPS; (b) 507 PSUs (100% of target) that cliff vest following a three-year performance period that began on January 1, 2022 subject to the Company's achievement of certain levels of Adjusted ROE; (c) 1,318 PSUs (200% of target) that cliff vest following a three-year performance period that began on January 1, 2023 subject to the Company's achievement of certain levels of growth in FDBVPS; and (d) 1,320 PSUs (200% of target) that cliff vest following a three-year performance period that began on January 1, 2023 subject to the Company's achievement of certain levels of Operating Income ROE.
- (5) Reflects 13,465 RSUs scheduled to vest in three approximately equal annual installments beginning on March 20, 2024.
- (6) Reflects (a) 40,394 PSUs (200% of target) that cliff vest following a three-year performance period that began on January 1, 2023 subject to the Company's achievement of certain levels of growth in FDBVPS; and (b) 40,396 PSUs (200% of target) that cliff vest following a three-year performance period that began on January 1, 2023 subject to the Company's achievement of certain levels of Adjusted ROE.
- (7) Reflects (a) 303 PSUs that cliff vested on March 1, 2023 following a three-year performance period that ended on December 31, 2023 upon the Company's achievement of certain levels of Operating Income ROE; (b) 418 RSUs scheduled to vest in two approximately equal annual installments beginning on March 20, 2024; (c) 943 RSUs scheduled to vest in three approximately equal annual installments beginning on March 20, 2024; (d) 167 RSUs scheduled to vest on March 30, 2024; and (e) 15,929 RSUs scheduled to vest on February 4, 2026. In addition, on March 1, 2021, the Compensation Committee awarded Mr. Ni 461 PSUs (target level) that were scheduled to vest following a performance period that ended on December 31, 2023 only if and to the extent the Company achieved certain levels of growth in FDBVPS during such period. The performance objectives relating to book value per share did not meet threshold, and no PSUs vested in respect of that portion of the award.
- (8) Reflects (a) 439 PSUs (60% of target) that cliff vest following a three-year performance period that began on January 1, 2022 subject to the Company's achievement of certain levels of growth in FDBVPS; (b) 731 PSUs (100% of target) that cliff vest following a three-year

performance period that began on January 1, 2022 subject to the Company's achievement of certain levels of Adjusted ROE; (c) 2,198 PSUs (200% of target) that cliff vest following a three-year performance period that began on January 1, 2023 subject to the Company's achievement of certain levels of growth in FDBVPS; and (d) 2,200 PSUs (200% of target) that cliff vest following a three-year performance period that began on January 1, 2023 subject to the Company's achievement of certain levels of Adjusted ROE.

- (9) Reflects (a) 479 PSUs that cliff vested on March 1, 2024 following a three-year performance period that ended on December 31, 2023 upon the Company's achievement of certain levels of Operating Income ROE; (b) 537 RSUs scheduled to vest in two approximately equal installments beginning on March 20, 2024; (c) 970 RSUs scheduled to vest in three approximately equal annual installments beginning on March 20, 2024; (d) 208 RSUs scheduled that vest on March 30, 2024; and (e) and 12,828 RSUs scheduled to vest on July 1, 2025. In addition, on March 1, 2021, the Compensation Committee awarded Mr. Brockman 729 PSUs (target level) that were scheduled to vest following a performance period that ended on December 31, 2023 only if and to the extent the Company achieved certain levels of growth in FDBVPS during such period. The performance objectives relating to FDBVPS did not meet threshold, and no PSUs vested in respect of that portion of the award.
- (10) Reflects (a) 563 PSUs (60% of target) that cliff vest following a three-year performance period that began on January 1, 2022 subject to the Company's achievement of certain levels of growth in FDBVPS; (b) 939 PSUs (100% of target) that cliff vest following a three-year performance period that began on January 1, 2022 subject to the Company's achievement of certain levels of Adjusted ROE; (c) 2,262 PSUs (200% of target) that cliff vest following a three-year performance period that began on January 1, 2023 subject to the Company's achievement of certain levels of growth in FDBVPS; and (d) 2,262 PSUs (200% of target) that cliff vest following a three-year performance period that began on January 1, 2023 subject to the Company's achievement of certain levels of Adjusted ROE.
- (11) Reflects (a) 506 PSUs that cliff vested on March 1, 2024 following a three-year performance period that ended on December 31, 2023 upon the Company's achievement of certain levels of Operating Income ROE; (b) 445 RSUs scheduled to vest in two approximately equal installments beginning on March 20, 2024; (c) 808 RSUs scheduled to vest in three approximately equal annual installments beginning on March 20, 2024; (d) 4,224 RSUs scheduled to vest in three approximately equal annual installments beginning on March 30, 2024; and (e) 4,488 RSUs scheduled to vest on March 20, 2026. In addition, on March 1, 2021, the Compensation Committee awarded Mr. Alobaidat 770 PSUs (target level) that were scheduled to vest following a performance period that ended on December 31, 2023 only if and to the extent the Company achieved certain levels of growth in FDBVPS during such period. The performance objectives relating to book value per share did not meet threshold, and no PSUs vested in respect of that portion of the award.
- (12) Reflects (a) 467 PSUs (60% of target) scheduled to cliff vest following a three-year performance period that began on January 1, 2022 subject to the Company's achievement of certain levels of growth in FDBVPS; (b) 779 PSUs (100% of target) that cliff vest following a three-year performance period that began on January 1, 2022 subject to the Company's achievement of certain levels of Adjusted ROE; (c) 1,884 PSUs (200% of target) scheduled to cliff vest following a three-year performance period that began on January 1, 2023 subject to the Company's achievement of certain levels of growth in FDBVPS; and (d) 1,886 PSUs (200% of target) that cliff vest following a three-year performance period that began on January 1, 2023 subject to the Company's achievement of certain levels of Adjusted ROE.

#### Option Exercises and Stock Vested during 2023 Fiscal Year

The following table sets forth information regarding the vesting of restricted shares held by the executive officers during the 2023 fiscal year.

	Option A	Award	s	Stock Awards			
Name	Number of Shares Acquired on Exercise		alue Realized on Exercise <sup>(1)</sup>	Number of Shares Acquired on Vesting		Value Realized on Vesting <sup>(2)</sup>	
Dominic Silvester	_	\$	_	_	\$	_	
Matthew Kirk	_	\$	_	1,001	\$	_	
Orla Gregory	20,000 (3)	\$	2,747,800	2,241	\$	542,748	
David Ni	<del>_</del>	\$	_	1,309	\$	304,300	
Paul Brockman	_	\$	_	5,064	\$	1,149,053	
Nazar Alobaidat	_	\$	_	1,360	\$	317,396	

- (1) Represents the difference between the exercise price for cash-settled Stock Appreciation Rights ("SARs") exercised and the closing market price of our ordinary shares on the exercise date.
- (2) Amount is the number of shares of stock acquired upon vesting of PSU and RSU awards multiplied by the closing market price of our ordinary shares on the vesting date (or the preceding trading day if the vesting date was not a trading day).
- (3) Pursuant to their terms, the SARs held by Ms. Gregory were exercisable only in cash. Ms. Gregory did not receive any ordinary shares as a result of exercising the SARs.

#### Potential Payments upon Termination or Change in Control

This section describes payments that would be made to our executive officers following termination of employment or upon a change in control of the Company. In the first part of this section, we describe benefits under employment agreements and general plans that apply to any executive officer participating in those plans. We then provide

estimated amounts of benefits assuming the occurrence of certain hypothetical termination events as of December 31, 2023.

#### **Employment Agreement for our Chief Executive Officer**

The descriptions below set forth the material terms of the amended and restated employment agreement with our CEO, dated as of July 1, 2022 (the "CEO Employment Agreement").

Termination for "Cause" or Voluntary Termination without "Good Reason." If we terminate Mr. Silvester's employment for "cause," or if Mr. Silvester voluntarily resigns without "good reason," we will not be obligated to make any payments to him other than amounts that have been fully earned by, but not yet paid to, Mr. Silvester.

Change in Control. If a change of control of the Company occurs during the term of the CEO Employment Agreement, Mr. Silvester would be entitled to: (i) a lump sum amount equal to \$7,500,000 (three times his annual base salary); and (ii) immediate vesting and exercisability of each outstanding equity incentive award (other than an award subject to the Joint Share Ownership Plan Agreement, as amended (the "JSOP Agreement")) granted to Mr. Silvester before, on or within three years after July 1, 2022. In addition, if his Executive Interest under the JSOP Agreement vests upon such change in control, he would also be entitled to a lump sum amount (such amount, the "COC JSOP Amount") calculated as follows: (a) if the change in control occurred prior to January 19, 2023, (x) \$34 million less any amount realized by him in respect of the Executive Interest, if the Hurdle (defined in the JSOP Agreement as the closing price of a common share of the Company on January 17, 2020 multiplied by the compound annual growth rate for the period from, and including, January 21, 2020 to the earlier of certain dates as prescribed in the JSOP Award), was met at the time of such change in control, or (y) \$27 million less any amount received by him in respect of the Executive Interest, if the Hurdle was not met (the "Base COC JSOP Amount"); and (b) if the change in control occurs after January 19, 2023 and prior to January 21, 2025, an increase to the Base COC JSOP Amount on a straight-line interpolation basis based on the date of the change in control from (x) \$34.0 million on January 19, 2023 to \$47.4 million on January 19, 2024 if the Hurdle is met at the time of the change in control, or \$27.0 million on January 19, 2023 to \$37.9 million on January 19, 2024 if the Hurdle is not met at the time of the change in control, or (y) \$47.4 million on January 19, 2024 to \$62.0 million on January 19, 2025 if the Hurdle is met at the time of the change in control, or \$37.9 million on January 19, 2024 to \$49.6 million on January 19, 2025 if the Hurdle is not met at the time of the change in control. Mr. Silvester would also be entitled to continued medical benefits for him and his spouse and dependents for thirty-six months if he were to resign within 30 days of a change in control. For an explanation of the determination of the value of the Executive Interest in respect of the JSOP Award in the event of a change in control, see "Equity Incentive Plan - JSOP Award" below for a discussion of the JSOP Award in the event of a change in control.

Termination "without Cause" or Termination for "Good Reason." If Mr. Silvester's employment is terminated during the term of the CEO Employment Agreement by the Company without "cause" or by Mr. Silvester for "good reason," Mr. Silvester would be entitled to: (i) any amounts that have been fully earned by, but not yet paid to, Mr. Silvester under the CEO Employment Agreement as of the date of such termination, together with any payment in lieu of accrued but unused holiday; (ii) a lump sum amount equal to \$7,500,000 (three times his annual base salary) less any amount received in respect of a prior change in control; (iii) continued medical benefits for him and his spouse and dependents for a period of 36 months; (iv) immediate vesting and exercisability of each outstanding equity incentive award (other than an award subject to the JSOP Agreement) granted to Mr. Silvester before, on or within three years after July 1, 2022; (v) in the event no COC JSOP Amount has been paid to him, if such termination occurs before the date his Executive Interest vests, an amount calculated as follows: \$27.0 million (the "Base Termination JSOP Amount"), increased on a straight-line interpolation basis based on the date of his termination from the Base Termination JSOP Amount on January 19, 2023 to \$37.9 million on January 19, 2024 and from \$37.9 million on January 19, 2024 to \$49.6 million on January 19, 2025; and (vi) an amount equal to the bonus that he would have received in respect of the year of his termination had he been employed by the Company for the full year, based on the Company's achievement of the performance goals established in accordance with any incentive plan in which he participates.

Death of Executive. In the event of Mr. Silvester's death, the CEO Employment Agreement automatically terminates, and his or her designated beneficiary or legal representatives are entitled to: (i) a lump sum payment equal to five times the executive officer's annual base salary pursuant to life insurance coverage maintained by the Company on behalf of Mr. Silvester; (ii) an amount equal to the bonus that would have been received had Mr. Silvester been employed by Company for the full year, multiplied by a fraction, the numerator of which is the number of calendar

days he was employed in such year and the denominator of which is 365; and (iii) continued medical benefits coverage for Mr. Silvester's spouse and dependents for a period of 36 months if and to the extent the Company was paying for such benefits for Mr. Silvester's spouse and dependents at the time of his death. The Company self-insures its obligation to fund the difference between the contractually provided lump sum amount payable in the event of the death of Mr. Silvester and the life insurance benefit provided by his participation in the Company's life insurance benefit provided to all employees.

Disability of Executive. If Mr. Silvester's employment is terminated due to disability, then he is entitled to: (i) any amounts (including salary, bonuses, expense reimbursement, etc.) that have been fully earned by, but not yet paid to him as of the date of such termination; (ii) continued base salary for a period of 36 months, with base salary payments being offset by any payments under the Company's disability insurance policies; (iii) an amount equal to the bonus that would have been received had Mr. Silvester been employed by the Company for the full year, multiplied by a fraction, the numerator of which is the number of calendar days he was employed in such year and the denominator of which is 365; and (iv) continued medical benefits coverage for Mr. Silvester and his spouse and dependents for a period of 36 months if and to the extent the Company was paying for such benefits for Mr. Silvester's spouse and dependents at the time of his death.

Restrictive Covenants. The CEO Employment Agreement restricts Mr. Silvester from competing with the Company for the term of the CEO Employment Agreement and, if his employment with the Company is terminated before the end of the employment term, for a period of 18 months after his termination of employment.

### Employment Agreements for our Chief Financial Officer; President; Chief Strategy Officer; Chief Operating Officer and Interim CEO of Enstar (EU) Limited; and Chief Investment Officer

The descriptions below set forth the material terms of the employment agreements with our named executive officers, other than our CEO.

Our executive officers are entitled to certain benefits under their employment agreements upon termination of their employment. An executive officer's employment may terminate under any of the following circumstances: (i) by us for "cause" (as defined in the applicable executive's agreement) or by the executive without "good reason" (as defined in the executive's agreement, if applicable); (ii) by us without "cause" or by the executive with "good reason" (if applicable); (iii) following a "change of control" (as defined in the applicable executive's agreement); (iv) upon the executive's death or disability; and (v) after expiration of the term of employment for agreements with a set term.

Upon termination for any reason, each executive is entitled to any salary, bonuses, expense reimbursement and similar amounts (including pension benefits) that were already earned by, but not yet paid to, such executive.

On March 21, 2023, Ms. Gregory and the Company entered into an amendment to Ms. Gregory's existing amended and restated employment agreement in connection with her appointment to the position of President, which is described in the section above entitled "Narrative Disclosure to Summary Compensation Table and Grants of Plan-Based Awards Table - Employment Agreements with Named Executive Officers."

Also on March 21, 2023, Mr. Brockman and the Company entered into an amendment to Mr. Brockman's existing employment agreement in connection with his appointment to the position of Chief Operating Officer, which is described in the section above entitled "Narrative Disclosure to Summary Compensation Table and Grants of Plan-Based Awards Table - Employment Agreements with Named Executive Officers."

On June 6, 2023, Mr. Alobaidat and the Company entered into an amended and restated employment agreement, which is described in the section above entitled "Narrative Disclosure to Summary Compensation Table and Grants of Plan-Based Awards Table - Employment Agreements with Named Executive Officers."

Termination for "Cause" or Voluntary Termination without "Good Reason." If we terminate the employment agreement of Messrs. Kirk or Alobaidat or Ms. Gregory for "cause," or if one of them voluntarily terminates his or her employment agreement with us without "good reason," we will not be obligated to make any payments to the executive officer other than amounts that have been fully earned by, but not yet paid to, the executive officer. If we terminate the employment agreement of Messrs. Ni or Brockman for "cause," or if one of them terminates his employment for any reason, we will not be obligated to make any payments to him other than amounts that have been fully earned by, but not yet paid to, him.

Certain Relationships and Related Party Transactions

Other Matters

Termination "without Cause" or Termination for "Good Reason." Our executive officers are entitled to the benefits described below if: (i) we terminate the executive officer's employment "without cause" or (ii) for Messrs. Kirk and Alobaidat and Ms. Gregory, if the executive officer terminates his or her employment with "good reason": (A) any amounts (including salary, bonuses, expense reimbursement, etc.) that have been fully earned by, but not yet paid to, the executive officer as of the date of termination; (B) a lump sum amount equal to two times the executive officer's annual base salary (for Ms. Gregory), or a continuation of base salary for the greater of twelve months or the number of pay periods required by the Company's U.S. employee severance plan (for Messrs. Kirk, Ni, Brockman and Alobaidat); (C) (i) for Ms. Gregory, continued medical benefits coverage for her, her spouse and dependents at our expense for 24 months, or (ii) for Mr. Kirk and Mr. Alobaidat, COBRA-continuation coverage for him and any eligible dependents at our expense for 12 months; (D) vesting of each outstanding unvested equity incentive award, if any, granted to the executive officer before, on or within three years of the effective date of the employment agreement (for Ms. Gregory); and (E) for the year in which the executive officer's employment terminates (i) for Ms. Gregory, subject to the achievement by the Company of applicable performance goals, an amount equal to the annual incentive award that she would have received had she been employed by us for the full year (an "Incentive Plan Payment"), (ii) for Messrs. Ni and Brockman, an Incentive Plan Payment reduced on a pro rata basis to reflect the amount of calendar days during the year that they were employed by (a "Pro Rata Incentive Plan Payment"), or (iii) for Messrs. Kirk and Alobaidat, an amount equal to the executive's target bonus opportunity reduced on a pro rata basis to reflect the amount of calendar days during the year that they were employed (a "Target Pro Rata Incentive Plan Payment").

Termination following a Change in Control. In the event of termination of employment "without cause" (for Ms. Gregory and Messrs. Kirk, Ni, Brockman and Alobaidat), or resignation for "good reason" (for Ms. Gregory and for Messrs. Kirk and Alobaidat) following a change in control, these executive officers would be entitled to the same benefits described above, except for Mr. Alobaidat, who would be entitled to a continuation of his base salary for the greater of eighteen months or the number of pay periods required by the Company's U.S. employee severance plan.

Death of Executive. In the event of an executive officer's death, his or her employment agreement automatically terminates. For Ms. Gregory, her designated beneficiary or legal representatives are entitled to: (A) a lump sum payment equal to five times the executive officer's annual base salary in effect at the time of her death; (B) a Pro Rata Incentive Plan Payment; and (C) continued medical benefits coverage under the employment agreement for the executive officer's spouse and dependents for a period of 24 months. The Company self-insures its obligation to fund the difference between the contractually provided lump sum amount payable in the event of the death of Ms. Gregory and the life insurance benefit provided by such executive's participation in the Company's life insurance benefit provided to all employees.

Disability of Executive. For Ms. Gregory, we may terminate her employment agreement if she becomes disabled (as defined in her agreement). If her employment ends because of disability, then she is entitled to: (A) any amounts (including salary, bonuses, expense reimbursement, etc.) that have been fully earned by, but not yet paid to, her as of the date of such termination; (B) base salary for a period of 24 months, with base salary payments being offset by any payments to her under the Company's disability insurance policies; (C) a Pro Rata Incentive Plan Payment; and (D) continued medical benefits coverage for her, her spouse and dependents at our expense for a period ending on the earlier of (x) 24 months and (y) the date she begins new employment with an organization offering a comprehensive major medical health plan for her and her spouse and dependents. For Messrs. Kirk, Ni, Brockman and Alobaidat, we may terminate the executive's employment agreement if he becomes disabled (as defined in the executive's employment agreement). If the executive's employment ends because of disability, then he is entitled to: (A) all compensation to which he is entitled up through his termination date; (B) base salary for a period of six months, with base salary payments being offset by any payments to him under the Company's disability insurance policies (for Messrs. Kirk, Brockman and Alobaidat); and (C) a Target Pro Rata Incentive Plan Payment (for Messrs. Kirk and Alobaidat) or a Pro Rata Incentive Plan Payment (for Mr. Brockman).

Restrictive Covenants. In addition, the employment agreements of Messrs. Ni and Alobaidat and Ms. Gregory provide the Company with certain protections in the form of restrictive covenants regarding non-competition as follows: during the term of their employment agreement and for a period of (A) 12 months (for Ms. Gregory, Mr. Ni and Mr. Alobaidat) following (x) the date of termination of employment (other than in the event of termination by the Company "without cause" or, in the case of Ms. Gregory and Mr. Alobaidat, by the executive with "good reason"), or (y) alternatively, in the case of Mr. Ni, the date he provides notice to the Company pursuant to his employment agreement of his voluntary termination for any reason, the executive may not compete with us. These agreements,

and the agreements for Messrs. Kirk and Brockman, also include restrictive covenants regarding non-solicitation, confidentiality, and non-disparagement.

#### **Annual Incentive Compensation Program**

Under the Annual Incentive Compensation Program, a change in control would change the measurement period used to determine bonuses from the calendar year to a period that begins on the first day of the calendar year and ends on the date of the change in control.

#### **Equity Incentive Plan**

JSOP Award. In the event of a change in control of the Company, the JSOP Agreement provides that Mr. Silvester's Executive Interest in the JSOP Award would vest in full on the date of such change in control unless the parties agree to roll-over the Executive Interest into shares in the acquiring company, in which case the Executive Interest would not vest and would remain outstanding, subject to the terms of the JSOP Agreement. Upon vesting in connection with a change in control, provided that the Hurdle is met, the value of the Executive Interest would be determined by reference to the applicable price per ordinary share of the Company (or equivalent value where the consideration is not in cash) agreed in the change in control transaction. Upon a change in control, the Hurdle would be the price per share that represents a compound annual growth rate of 8.9136% above an initial share price of \$205.89 for the period from and including January 21, 2020 to the date a final offer is made that subsequently results in a change in control. If the Hurdle is not met as of the date of a change in control, the Executive Interest would have no value.

PSUs and RSUs. Our Equity Plan provides that PSU and RSU awards will not fully vest, nor will payments be made in respect of outstanding PSU and RSU awards, if the Human Resources and Compensation Committee determines, prior to a change in control, that the surviving or successor corporation will assume all such outstanding awards, or substitute a new award of the same type for each such outstanding award. If such assumption or substitution does not occur, the Human Resources and Compensation Committee may fully vest all such outstanding awards in the event of a change in control and may terminate such outstanding awards in exchange for a settlement payment based upon the price per share received in connection with the change in control. The Equity Plan further provides that, unless otherwise determined by the Human Resources and Compensation Committee, PSUs with respect to completed performance periods shall be paid if earned and with respect to in-progress performance periods, a pro-rata portion of the target award opportunity shall be paid based on the portion of the performance period that has been completed as of the date of the change in control.

#### **Hypothetical Payments and Benefits**

The following table sets forth the benefits payable to each executive officer assuming the occurrence of certain hypothetical events on December 31, 2023.

Name Dominic Silvester	Executive Voluntary Termination or Company Termination for Cause <sup>(1)</sup>	Termination for Good Reason, Company Termination	, , Change in	Death	Disability
Base Salary <sup>(2)</sup> Bonus <sup>(3)</sup> Medical Benefits <sup>(4)</sup> Contractual Life Benefit <sup>(5)</sup> JSOP Settlement and Contract Benefit <sup>(6)</sup> TOTAL	\$ — \$ — \$ — \$ — \$ —	\$ 3,821,959 \$ 121,876 \$ — \$ 37,332,603	\$ — \$ \$37,332,603\$	3,821,959 \$ 121,876 \$ 12,500,000 \$	7,500,000 3,821,959 121,876 — — 11,443,835
Matthew Kirk Base Salary <sup>(2)</sup> Bonus <sup>(3)</sup> Medical Benefits <sup>(4)</sup> Contractual Life Benefit <sup>(5)</sup> Accelerated Vesting <sup>(7)</sup> TOTAL	\$ — \$ — \$ — \$ — \$ —	\$ 25,961 \$ — \$ 2,394,243	\$ 551,070 \$ \$ — \$ \$ — \$ \$2,465,181 \$	- \$ - \$ - \$ 2,394,243 \$	275,000 550,000 — — 2,394,243 3,219,243
Orla Gregory Base Salary <sup>(2)</sup> Bonus <sup>(3)</sup> Medical Benefits <sup>(4)</sup> Contractual Life Benefit <sup>(5)</sup> Accelerated Vesting <sup>(7)</sup> TOTAL	\$ — \$ — \$ — \$ — \$ —	\$ 30,173 \$ — \$ 15,853,691	\$2,042,297 \$	2,042,297 \$ 30,173 \$ 7,000,000 \$ 15,853,691 \$	2,800,000 2,042,297 30,173 — 15,853,691 20,726,162
David Ni Base Salary <sup>(2)</sup> Bonus <sup>(3)</sup> Medical Benefits <sup>(4)</sup> Contractual Life Benefit <sup>(5)</sup> Accelerated Vesting <sup>(7)</sup> TOTAL	\$ — \$ — \$ — \$ — \$ —	\$ — \$ — \$ 5,856,289	\$ — \$ \$1,357,845 \$ \$ — \$ \$ — \$ \$5,991,985 \$ \$7,349,829 \$	- \$ - \$ - \$ 5,856,289 \$	5,856,289 5,856,289
Paul Brockman Base Salary <sup>(2)</sup> Bonus <sup>(3)</sup> Medical Benefits <sup>(4)</sup> Contractual Life Benefit <sup>(5)</sup> Accelerated Vesting <sup>(7)</sup> TOTAL	\$ — \$ — \$ — \$ — \$ —	\$ — \$ — \$ 5,085,779	\$ — \$ \$1,041,670 \$ \$ — \$ \$ — \$ \$5,300,360 \$ \$6,342,030 \$	— \$ — \$ 5,085,779 \$	400,000 1,041,670 — 5,085,779 6,527,449
Nazar Alobaidat  Base Salary <sup>(2)</sup> Bonus <sup>(3)</sup> Medical Benefits <sup>(4)</sup> Contractual Life Benefit <sup>(5)</sup> Accelerated Vesting <sup>(7)</sup> TOTAL	\$ — \$ — \$ — \$ — \$ —	\$ 25,961 \$ — \$ 3,650,627	\$ 818,166 \$	- \$ - \$ - \$ 3,650,627 \$	325,000 812,500 — — 3,650,627 4,788,127

<sup>(1)</sup> Upon termination, the executive officer would be entitled only to amounts (including salary, bonus, expense reimbursement, etc.) that have been fully earned but not yet paid on the date of termination.

- (2) Salary amounts reflect contractual severance payments as described above. Salary amounts payable following disability of an executive would be offset by any amounts we recover under the Company's disability insurance policies.
- (3) Bonus payments for the 2023 year were determined in accordance with the process described in "Compensation Discussion and Analysis Annual Incentive Compensation." The bonus amount is assumed to be equal to the actual bonus awarded to the executive officer for the year ended December 31, 2023, which was paid in cash in 2024. Under the Annual Incentive Compensation Program (the "AIP"), a change in control would change the measurement period to determine bonuses from the calendar year to a period that begins on the first day of the calendar year and ends on the date of the change in control. However, the AIP does not create a contractual right to receive a bonus payment upon a change of control.
- (4) Reflects the value of continued coverage under medical plans for certain executive officers and their respective families and assumes continuation of premiums paid by us as of December 31, 2023 for the maximum coverage period of 36 months for Mr. Silvester, 24 months for Ms. Gregory and 12 months for Messrs. Kirk and Alobaidat.
- (5) Reflects a lump sum payment of five times annual base salary. The Company self-insures its obligation to fund the difference between the contractually provided lump sum amount payable and that provided by the executive's participation in the Company's group life insurance policies.
- (6) Includes the value of lump sum payments pursuant to Mr. Silvester's employment agreement. The values of such lump sum payments to Mr. Silvester upon termination without cause or in the event of a change in control are calculated based on the assumption that the hurdle price applicable to the JSOP Award is not achieved. In the event that the hurdle price applicable to the JSOP Award is achieved, the value that Mr. Silvester receives in settlement of the JSOP Award would offset and potentially exceed the amounts presented in the table. For a description of the terms applicable to determining the ultimate settlement value of the JSOP Award in the event of Mr. Silvester's termination without cause or a change in control, see the narrative description above.
- (7) Based on \$294.35 per share, the closing price of our ordinary shares on December 31, 2023. Ms. Gregory and Messrs. Kirk and Alobaidat are entitled to accelerated vesting of outstanding equity awards upon termination by the executive for good reason or by the Company without cause. Messrs. Brockman and Ni are entitled to accelerated vesting of outstanding equity awards only upon termination by the Company without cause. Pursuant to our Equity Plan, equity awards will accelerate upon a change in control only if the Compensation Committee determines that a replacement award has not been assumed or substituted by the surviving or successor corporation as described above.

#### **EQUITY COMPENSATION PLAN INFORMATION**

The following table presents information regarding our equity compensation plans as of December 31, 2023.

Plan Category	Number of Securities to be Issued Upon Exercise of Outstanding Options, Warrants and Rights	Weighted-Average Exercise Price of Outstanding Options, Warrants and Rights	Number of Securities Remaining Available for Future Issuance Under Equity Compensation Plans (Excluding Securities Reflected in the First Column)
Equity compensation plans approved by security holders	_	\$ —	609,364 <sup>(1)</sup>
Equity compensation plans not approved by security holders	66,532	\$ 140.31	31,499 <sup>(2)</sup>
Total			640,863

- (1) Consists of 381,234 ordinary shares that were available for future issuance under the Equity Plan as of December 31, 2023 and 54,308 ordinary shares available under the Enstar Group Limited Employee Share Purchase Plan as of December 31, 2023.
- (2) Consists of ordinary shares available for future issuance under the Deferred Compensation Plan, which is described above under "Director Compensation Deferred Compensation Plan."

#### **PAY VERSUS PERFORMANCE**

SEC rules require us to provide the following information regarding executive compensation for Dominic Silvester, our Chief Executive Officer, and our other named executive officers for the fiscal years listed below. For purposes of this disclosure, Mr. Silvester is referred to as the "PEO" (principal executive officer) and the other named executive officers for each of the covered years are referred to as the "Non-PEO NEOs."

Generally, the SEC-defined "Compensation Actually Paid" ("CAP") is calculated by starting with the Summary Compensation Table total values ("SCT Totals") and making the following adjustments to the SCT Totals: (1) deducting the grant date value of equity granted during the year; (2) deducting the change in pension value for the

Certain Relationships and

**Related Party Transactions** 

year (if any); (3) adding the year-end fair value of unvested equity awards granted during the year; (4) adding, for awards granted in prior years that are outstanding and unvested at the end of the year, the difference between the year-end fair value and the immediately prior year-end fair value; (5) adding, for awards granted in prior years that vested during the year, the difference between the fair value as of the vesting date and the immediately prior year-end fair value; and (6) adding the pension service cost for that year (if any).

CAP generally fluctuates due to stock price achievement and varying levels of projected and actual achievement of performance goals (as reflected, for example, in the significant decrease to 2022 CAP). For a discussion of how our Human Resources and Compensation Committee assesses our named executive officers' pay each year, see "Compensation Discussion and Analysis" in this proxy statement and in the proxy statements for the fiscal years 2020, 2021 and 2022.

				Value of Initial Fixed \$100 Investment Based On: <sup>(4)</sup>											
Year <sup>(1)</sup>	Summary Compensation Table Total for PEO <sup>(2)</sup>	C	Compensation Actually Paid to PEO <sup>(3)</sup>	Tab	Average Summary npensation ble Total for Non-PEO NEOs <sup>(2)</sup>		Average compensation Actually Paid to Non-PEO NEOs <sup>(3)</sup>	SI	Total hareholder Return		Peer Group Total Shareholder Return <sup>(5)</sup>	(i	Net Earnings (Loss) n millions)	Adjusted ROE∗ <sup>(6)</sup>	
2023	\$ 7,492,326	\$	25,190,889	\$	5,561,313	\$	8,156,660	\$	142.69	\$	168.05	\$	1,118	18.8 %	
2022	\$ 20,941,190	\$	7,281,225	\$	3,241,675	\$	(177,613)	\$	111.69	\$	151.65	\$	(870)	(1.1)%	
2021	\$ 5,189,781	\$	14,658,427	\$	2,584,898	\$	2,989,277	\$	119.69	\$	127.58	\$	538	10.1 %	
2020	\$ 23,548,966	\$	27,697,926	\$	7,542,123	\$	7,241,141	\$	99.05	\$	106.96	\$	1,759	41.9 %	

\*Non-GAAP measure; refer to Appendix A for reconciliation to the applicable GAAP financial measure.

- (1) Dominic Silvester has served as our PEO for the entirety of 2020, 2021, 2022 and 2023. Non-PEO NEOs for the applicable years were as follows:
  - 2023: Orla Gregory; Matthew Kirk; David Ni; Paul Brockman; and Nazar Alobaidat
  - 2022: Paul O'Shea; Orla Gregory; David Ni; and Paul Brockman
  - 2021: Paul O'Shea; Orla Gregory; Paul Brockman; Nazar Alobaidat; Guy Bowker; and Zachary Wolf
  - 2020: Paul O'Shea; Guy Bowker; Orla Gregory; and Paul Brockman
- (2) Amounts reported in this column represent (i) the SCT Total for the applicable year in the case of Mr. Silvester and (ii) the average of the SCT Totals for the applicable year for our Non-PEO NEOs for the applicable year.
- (3) To calculate CAP, adjustments were made to the SCT Totals for the applicable year. A reconciliation of the adjustments for Mr. Silvester and for the average of the Non-PEO NEOs is set forth following the footnotes to this table. As such, the amounts reported in these columns do not reflect the actual amount of compensation earned by or paid to our named executive officers during the applicable year.
- (4) Pursuant to SEC rules, the comparison assumes \$100 was invested on December 31, 2019. Historic stock price performance is not necessarily indicative of future stock price performance.
- (5) The Total Shareholder Return peer group consists of the S&P 1500 Property & Casualty Insurance Index, an independently prepared index that includes companies in the property and casualty insurance industry (and which is used for the Company's stock performance chart in our Annual Report on Form 10-K).
- (6) As discussed in "Executive Compensation Compensation Discussion and Analysis Annual Incentive Program," the Human Resources and Compensation Committee selected Adjusted ROE as the sole financial metric for evaluating management's performance in the 2023 Annual Incentive Compensation Program (the "AIP"). This measure was used to determine 45% of the award granted pursuant to the 2023 AIP in the case of Mr. Silvester and Ms. Gregory and 20% of the award granted pursuant to the 2023 AIP in the case of Messrs. Kirk, Ni, Brockman and Alobaidat.

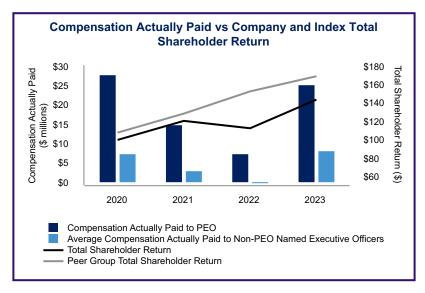
#### **Reconciliation of CAP Adjustments**

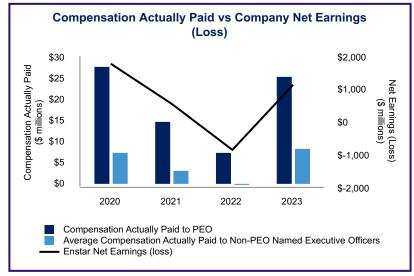
Year PEO		Summary ompensation Fable Total <sup>(a)</sup>		(Minus) Equity Award Values Reported in Summary ompensation Table for Covered Year <sup>(b)</sup>	F	Plus air Value at Fiscal Year- End of Outstanding and Unvested Equity Awards Granted in Fiscal Year <sup>(c)</sup>	á	Plus/(Minus) change in Fair Value of Outstanding quity Awards Granted in Prior Fiscal Years <sup>(d)</sup>		Plus air Value at Vesting of Equity Awards Granted in Fiscal Year that Vested During Fiscal Year <sup>(e)</sup>	Plus/(Minus) Change in Fair Value at Vesting of Equity Awards Granted in Prior Fiscal Years for Which Applicable Vesting Conditions Were Satisfied <sup>(f)</sup>	G	(Minus) Fair Value as of Prior Fiscal Year-End of Equity Awards Franted in Prior Fiscal Years that Failed to leet Applicable Vesting Conditions During Fiscal Year <sup>(9)</sup>	<i>Equals</i> ompensation Actually Paid
2023	\$	7,492,326	\$	_	\$	_	\$	17,698,563	\$	_	\$ _	\$	_	\$ 25,190,889
2022	\$	20,941,190	\$	(15,413,418)	\$	_	\$	1,753,453	\$	_	\$ _	\$	_	\$ 7,281,225
2021	\$	5,189,781	\$	_	\$	_	\$	9,468,646	\$	_	\$ _	\$	_	\$ 14,658,427
2020	\$	23,548,966	\$	(13,648,652)	\$	20,028,958	\$	_	\$	_	\$ (2,231,346)	\$	_	\$ 27,697,926
Average of Non-PEO NEOs														
2023	\$	5,561,313	\$	(3,487,979)	\$	5,820,343	\$	250,219	\$	_	\$ 12,764	\$	_	\$ 8,156,660
2022	\$	3,241,675	\$	(1,061,221)	\$	936,463	\$	(3,328,690)	\$	_	\$ 34,160	\$	_	\$ (177,613)
2021	\$	2,584,898	\$	(905,304)	\$	686,113	\$	1,276,882	\$	66,472	\$ 76,179	\$	(795,964)	\$ 2,989,277
2020	\$	7,542,123	\$	(4,714,638)	\$	4,823,418	\$	193,059	\$	_	\$ (602,821)	\$	_	\$ 7,241,141

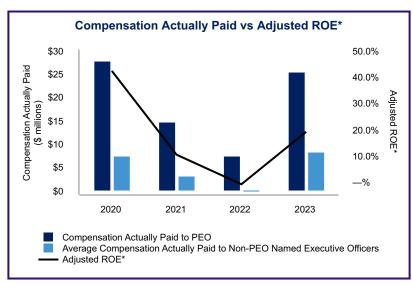
- (a) Represents Total Compensation as reported in the Summary Compensation Table for the indicated fiscal year. With respect to the Average of Non-PEO NEOs, amounts shown represent averages for the named executive officers for the indicated fiscal year. See footnote 1 to the "Pay Versus Performance" table for a list of the named executive officers included in the average for each indicated fiscal year.
- (b) Represents the grant date fair value of the equity awards granted during the indicated fiscal year, computed in accordance with the methodology used for financial reporting purposes.
- (c) Represents the fair value as of the indicated fiscal year-end of the outstanding and unvested equity awards granted during such fiscal year, computed in accordance with the methodology used for financial reporting purposes.
- (d) Represents the change in fair value during the indicated fiscal year of the outstanding and unvested equity awards held by the applicable named executive officer as of the last day of the indicated fiscal year, computed in accordance with the methodology used for financial reporting purposes and, for awards subject to performance-based vesting conditions, based on the probable outcome of such performance-based vesting conditions as of the last day of the fiscal year.
- (e) Represents the fair value at vesting of the equity awards that were granted and vested during the indicated fiscal year, computed in accordance with the methodology used for financial reporting purposes.
- (f) Represents the change in fair value, measured from the prior fiscal year-end to the vesting date, of each equity award that was granted in a prior fiscal year and which vested during the indicated fiscal year, computed in accordance with the methodology used for financial reporting purposes.
- (g) Represents the fair value as of the last day of the prior fiscal year of the equity awards that were granted in a prior fiscal year and which failed to meet the applicable vesting conditions in the indicated fiscal year, computed in accordance with the methodology used for financial reporting purposes.

#### Relationship Between CAP and Performance

Below is a description of the relationships between CAP to the PEO and the average of CAP to the Non-PEO NEOs, and (i) cumulative total shareholder return; (ii) net earnings (loss); and (iii) Adjusted ROE. Refer to Appendix A for reconciliation of Adjusted ROE to the applicable GAAP financial measure.







#### Performance Measures Used to Link Company Performance and CAP

The following is a list of financial performance measures, which in our assessment represent the most important financial performance measures used by us to link our performance to CAP to our named executive officers for 2023. The measures in this table are not ranked:

Measure	Explanation							
Adjusted Return on Equity (Adjusted ROE)	Non-GAAP financial measure calculated by dividing adjusted operating income (lo attributable to Enstar ordinary shareholders by adjusted opening Enstar ordin shareholders' equity.							
Fully Diluted Book Value per Ordinary Share (FDBVPS)	Non-GAAP financial measure calculated by dividing Enstar ordinary shareholders' equity, adjusted to add the proceeds from the assumed exercise of warrants, by the number of ordinary shares outstanding, adjusted for the exercise of warrants and equity awards granted and not yet vested.							
ESGR Stock Price	The price of our ordinary shares that are traded on the NASDAQ Global Select Market under the ticker symbol "ESGR".							
Return on Equity (ROE)	GAAP-based financial measure calculated by dividing net earnings (loss) attributable to Enstar ordinary shareholders by opening Enstar ordinary shareholders' equity.							
Book Value per Ordinary Share (BVPS)	GAAP financial measure calculated by dividing Enstar ordinary shareholders' equity by the number of ordinary shares outstanding.							

#### **CEO PAY RATIO**

SEC rules require the Company to determine the annual total compensation of our median-compensated employee for 2023 and present a comparison of that person's compensation to the annual total compensation of our CEO, Dominic Silvester. Our pay ratio was calculated using the ratio of Mr. Silvester's annual total compensation (as reported in the Summary Compensation Table) to the annual total compensation of our median employee (calculated in accordance with the Summary Compensation Table rules), for fiscal year 2023. Mr. Silvester's 2023 annual total reported compensation was \$7,492,326. The 2023 annual total compensation of our median compensated employee was \$121,735. Accordingly, our pay ratio for 2023 was 62 to 1.

To calculate our CEO pay ratio, we identified a median-compensated employee for whom 2023 annual total compensation could be determined. We determined the median-compensated employee by collecting compensation data for all of our full- and part-time staff employed by us across all jurisdictions on October 1, 2023, excluding Mr. Silvester. We excluded from this population all personnel classified as independent contractors whose compensation is determined by third parties. This process resulted in the use of a different person as the median-compensated employee than the prior year.

To identify the median-compensated employee, we used total cash compensation as our compensation measure, which included (i) base salary or wages, including overtime, and (ii) annual incentive payments made during the one-year period ended September 30, 2023. Equity compensation, including any equity awards settled in cash, was not included in total cash compensation. We did not make any cost-of-living or other adjustments, assumptions or estimates. Total cash compensation paid in a foreign currency was converted to U.S. Dollars at prevailing exchange rates as of September 30, 2023.

## Audit Matters

Proposal No. 3 – Ratification of Appointment of Independent Registered Public Accounting Firm	94
Report of the Audit Committee	95
Change of Independent Registered Public Accounting Firm	95
Audit and Non-Audit Fees	96

Proxy Statement Corporate Executive Audit Matters
Summary Governance Compensation C

#### **Proposal 3:**

# Ratification of PricewaterhouseCoopers LLP as Independent Registered Public Accounting Firm

#### WHAT AM I VOTING ON?

The Audit Committee of our Board has appointed and is requesting ratification by shareholders of the committee's appointment of PricewaterhouseCoopers LLP ("PwC") as the independent registered public accounting firm to audit our consolidated financial statements for the year ending December 31, 2024, and to authorize our Board, acting through the Audit Committee, to approve the fees for PwC.

#### RECOMMENDATION



The Board recommends a vote FOR the ratification of the appointment of PwC as our independent registered public accounting firm for 2024, and the authorization of our Board, acting through the Audit Committee, to approve the fees for PwC.

#### **ADDITIONAL INFORMATION**

The Audit Committee of our Board has appointed PricewaterhouseCoopers LLP ("PwC"), as our independent registered public accounting firm for the year ending December 31, 2024. At the Annual General Meeting, shareholders will be asked to ratify this appointment and to authorize our Board, acting through the Audit Committee, to approve the fees for PwC. PwC has served as our independent registered public accounting firm since March 2022. A representative of PwC is expected to be present at the virtual meeting. The representative will have the opportunity to make a statement if the representative desires to do so and is expected to be available to respond to appropriate questions.

#### REPORT OF THE AUDIT COMMITTEE

The primary purpose of the Audit Committee is to assist the Board of Directors in its oversight of the integrity of the Company's financial statements, the Company's compliance with legal and regulatory requirements, the independent registered public accounting firm's qualifications, independence and performance, and the performance of the Company's internal audit function. The Audit Committee is solely responsible for the appointment, retention, and compensation of the Company's independent registered public accounting firm. It is not the responsibility of the Audit Committee to plan or conduct audits or to determine that the Company's financial statements are complete and accurate or are in accordance with generally accepted accounting principles and applicable rules and regulations. This is the responsibility of management and the independent registered public accounting firm, as appropriate.

In performing its duties, the Audit Committee:

- has reviewed the Company's audited financial statements for the year ended December 31, 2023 and had discussions with management regarding the audited financial statements;
- has discussed with representatives of the independent registered public accounting firm the matters required to be discussed by the applicable requirements of the Public Company Accounting Oversight Board ("PCAOB") and the Commission;
- has received the written disclosures and the letter from the independent registered public accounting firm required by applicable requirements of the PCAOB regarding the independent registered public accounting firm's communication with the Audit Committee concerning independence; and
- has discussed with representatives of the independent registered public accounting firm their independence, the audited financial statements and other matters the Audit Committee deemed relevant and appropriate.

Based on these reviews and discussions, the Audit Committee recommended to the Board of Directors that the audited financial statements as of and for the year ended December 31, 2023 be included in the Company's Annual Report on Form 10-K for that year.

#### **AUDIT COMMITTEE**



Robert J. Campbell (Chair)



B. Frederick Becker



Susan L. Cross



Hitesh R. Patel

#### CHANGE OF INDEPENDENT REGISTERED PUBLIC ACCOUNTING FIRM

On March 15, 2022, the Audit Committee dismissed KPMG Audit Limited ("KPMG") as the Company's independent registered public accounting firm for the Company's 2022 fiscal year. KPMG served as our independent registered public accounting firm for 2021.

KPMG's audit reports on the Company's consolidated financial statements as of, and for the year ended, December 31, 2021, which are included in our 2022 Annual Report on Form 10-K, did not contain an adverse opinion or a disclaimer of opinion, nor were they qualified or modified as to uncertainty, audit scope, or accounting principles, except to make reference to the Company's change in accounting policy relating to deferred charge assets as described in Notes 2(b) and 9 to the consolidated financial statements as of, and for the year ended, December 31, 2021.

During the year ended December 31, 2021 and the subsequent interim period through the date of the Audit Committee's decision not to reappoint KPMG, there were no disagreements within the meaning of Item 304(a)(1)(iv) of Regulation S-K between the Company and KPMG on any matter of accounting principles or practices, financial statement disclosures, or auditing scope or procedure that, if not resolved to KPMG's satisfaction, would have caused KPMG to make reference to the subject matter thereof in connection with its report on the Company's consolidated financial statements for either year, and there were no "reportable events" within the meaning of Item 304(a)(1)(v) of Regulation S-K.

The Company provided KPMG with a copy of the foregoing disclosure in paragraphs 2 and 3 of this subsection "Change of Independent Registered Public Accounting Firm" and KPMG has stated in response that it agrees with such disclosure in all respects.

#### **AUDIT AND NON-AUDIT FEES**

Aggregate fees for professional services rendered to us by PricewaterhouseCoopers Ltd. ("PwC") and PwC member firms for 2023 and 2022 are set forth below.

	In thousands of U.S. Dollars				
	2023		2022		
Audit Fees	\$ 9,150	\$	8,528		
Audit-Related Fees	675		368		
Tax Fees	132		296		
All Other Fees	13		17		
Total	\$ 9,970	\$	9,209		

Audit Fees for 2023 and 2022 were for professional services rendered for the audit of our annual consolidated financial statements, for the review of our quarterly consolidated financial statements, as well as for statutory audits for insurance regulatory purposes in the various jurisdictions directly related to the performance of the consolidated audits. Total out-of-pocket expenses for 2023 and 2022 were \$200 thousand and \$193 thousand, respectively.

Audit-Related Fees for 2023 and 2022 consisted of professional services rendered for assurance and related services that are traditionally performed by independent accountants, including: audit and pre- and post-implementation reviews of systems, processes and controls, accounting changes related to subsequent years, statutory audits not directly related to the consolidated financial statement audit and financial accounting and reporting consultations.

Tax Fees for 2023 and 2022 were for professional services rendered for tax compliance, transaction-based tax reviews, review of tax accounting matters and other tax planning consultations.

All Other Fees for 2023 and 2022 were for professional services rendered for information based subscriptions and surveys.

#### **Consideration of Auditor Independence**

The Audit Committee has concluded that the provision of the non-audit services by PwC is compatible with maintaining their independence.

#### **Procedures for Pre-Approval of Audit and Non-Audit Services**

Our Audit Committee has adopted a policy to pre-approve all audit and permissible non-audit services provided by our independent registered public accounting firm. Any engagements falling within these pre-approved outlines can be entered into, with our independent registered public accounting firm and management reporting the details of any such pre-approved engagements to the Audit Committee at its next meeting. The Audit Committee will review the scope of the pre-approved services at each meeting. In the event it becomes necessary to engage the independent registered public accounting firm for additional services not contemplated in the original listing of pre-approved services at a time that does not correspond to a committee meeting, the Audit Committee has delegated authority to

Proxy Statement Corporate Executive Summary Governance Compensation Audit Matters Certain Relationships and Related Party Transactions Other Matters

review and approve such services to the Audit Committee Chairman, who would report any such approvals to the full committee at its next meeting.

The Audit Committee approved all 2023 and 2022 audit and non-audit services by our independent registered public accounting firm either on an individual basis as the need arose or by way of the pre-approval process described above.

# Certain Relationships and Related-Party Transactions

Beneficial Ownership of Certain Holders
Certain Relationships and Related Transactions

99

101

#### **BENEFICIAL OWNERSHIP OF CERTAIN HOLDERS**

The table below sets forth information as of April 8, 2024 (unless otherwise indicated) regarding beneficial ownership of our voting ordinary shares by each of the following, in each case based on information provided to us by these individuals:

- each person or group known to us to be the beneficial owner of more than 5% of our ordinary shares;
- each of our current directors and director nominees;
- each of the individuals named in the Summary Compensation Table; and
- all of our current directors and executive officers as a group.

The table describes the ownership of our voting ordinary shares (including restricted voting ordinary shares), which are the only shares entitled to vote at the Annual General Meeting. Percentages are based on 15,221,164 ordinary shares outstanding as of April 8, 2024.

Unless otherwise indicated, each person has sole voting and dispositive power with respect to all shares shown as beneficially owned by them.

Name of Beneficial Owner	Number of Shares	Percent of Class
Stone Point Capital LLC <sup>(1)</sup>	1,451,196	9.5%
The Vanguard Group <sup>(2)</sup>	1,287,296	8.5%
BlackRock, Inc. (3)	950,827	6.2%
Dominic Silvester <sup>(4)</sup>	658,372	4.3%
Paul J. O'Shea <sup>(5)</sup>	246,803	1.6%
Robert J. Campbell <sup>(6)</sup>	187,495	1.2%
Orla Gregory <sup>(7)</sup>	54,519	*
Hans-Peter Gerhardt <sup>(8)</sup>	15,230	*
Paul Brockman <sup>(9)</sup>	13,222	*
James D. Carey <sup>(10)</sup>	9,493	*
Hitesh Patel <sup>(11)</sup>	6,698	*
Nazar Alobaidat <sup>(12)</sup>	6,889	*
B. Frederick Becker <sup>(13)</sup>	6,078	*
Myron Hendry <sup>(14)</sup>	2,193	*
Matthew Kirk <sup>(15)</sup>	2,144	*
Susan L. Cross <sup>(16)</sup>	1,929	*
David Ni <sup>(17)</sup>	1,610	*
Sharon A. Beesley <sup>(18)</sup>	1,427	*
Poul A. Winslow <sup>(19)</sup>	809	*
All Current Executive Officers and Directors as a group (19 persons) <sup>(20)</sup>	1,224,462	8.0%

<sup>\*</sup> Less than 1%

<sup>(1)</sup> Based on information known to the Company and information provided in a Schedule 13D/A filed jointly on May 13, 2022 by Trident V, L.P. ("Trident V"), Trident Capital V, L.P. ("Trident V GP"), Trident V Parallel Fund, L.P. ("Trident V Parallel"), Trident Capital V-PF, L.P. ("Trident V Parallel GP"), Trident V Professionals Fund, L.P. ("Trident V Professionals" and, together with Trident V and Trident V Parallel, the "Trident V Funds"), Stone Point GP Ltd. ("Trident V Professionals GP" and, together with Trident V GP and Trident V Parallel GP, the "Trident V GPs") (collectively, the "Stone Point Partnerships"), Stone Point Capital LLC ("Stone Point"), Trident Public Equity LP ("TPE LP") and Trident Public Equity GP LLC ("TPE GP"). Each of the following persons may be deemed to beneficially own an aggregate of the 1,451,196 Ordinary Shares held by or held for TPE LP: (i) each of the Trident V Funds, which has shared voting and dispositive power with respect to such shares; (ii) Trident V GP, in its capacity as sole general partner of Trident V Parallel GP, in its capacity as sole general partner of Trident V Professionals; (v) Stone Point, in its capacity as the manager of each of the Trident V Funds; and (vi) TPE GP, in its capacity as sole general partner of TPE LP. James Carey, a member of our Board, is a member and Managing Director of Stone Point, an owner of one of four general partners of each of Trident V GP and Trident V Parallel GP, and a shareholder and director of Trident V Professionals GP. See footnote 10 with respect to 9,493 ordinary shares issuable to Mr. Carey pursuant to the Deferred Compensation Plan and not included in Stone Point's total reported holdings of 1,451,196 shares. Although these share units accrue to Mr. Carey personally, he holds these share units solely for the benefit of Stone

Point, which may be deemed an indirect beneficial owner. The principal address for each Stone Point entity is c/o Stone Point at its principal address, which is 20 Horseneck Lane, Greenwich, CT 06830.

- (2) Based on information provided in a Schedule 13G/A filed on February 13, 2024 by The Vanguard Group ("Vanguard"). Vanguard has shared voting power over 11,296 shares, sole dispositive power over 1,263,080 shares and shared dispositive power over 24,216 shares. The principal address for Vanguard is 100 Vanguard Blvd., Malvern, PA 19355.
- (3) Based on information provided in a Schedule 13G filed on February 2, 2024 by BlackRock, Inc. ("BlackRock"). BlackRock has sole voting power over 923,872 shares and sole dispositive power over 950,827 shares. The principal address for BlackRock is 50 Hudson Yards, New York, NY 10001.
- (4) Consists of (a) 149,204 ordinary shares held directly by Mr. Silvester and (b) 509,168 shares held indirectly by Rock Pigeon Limited, a Guernsey company wholly owned by Mr. Silvester. Does not include Mr. Silvester's Joint Share Ownership Interest in 565,630 ordinary shares relating to an award granted to Mr. Silvester under our Joint Share Ownership Plan, a sub-plan of our Amended and Restated 2016 Equity Incentive Plan. Under the terms of a joint share ownership agreement between Enstar, Mr. Silvester and the trustee of the Enstar Group Limited Employee Benefit Trust, as amended, Mr. Silvester holds a shared ownership interest with the Trustee in the ordinary shares underlying the award, subject to certain vesting and other conditions. The Trustee holds the legal title of all the ordinary shares underlying the award, and all voting rights in respect of the shares underlying the award have been waived.
- (5) Consists of (a) 98,565 ordinary shares held directly by Mr. O'Shea, (b) 407 restricted ordinary shares held directly by Mr. O'Shea scheduled to vest on April 1, 2025, and (c) 147,831 ordinary shares held by the Elbow Trust (of which Mr. O'Shea and his immediate family are the sole beneficiaries). The trustee of the Elbow Trust is R&H Trust Co. (BVI) Ltd. 12,500 ordinary shares held directly by Mr. O'Shea and 44,470 ordinary shares held by the Elbow Trust are held in margin accounts. As of April 8, 2024, the aggregate margin balance on such accounts was \$6.2 million.
- (6) Consists of (a) 42,556 ordinary shares held directly by Mr. Campbell, (b) 42,500 ordinary shares held by a self-directed pension plan, (c) 32,300 ordinary shares owned by Mr. Campbell's spouse, (d) 25,050 ordinary shares owned by Osprey Partners, (e) 12,400 ordinary shares owned by Mr. Campbell's children, (f) 3,000 ordinary shares owned by the Robert J. Campbell Family Trust, (g) 2,500 ordinary shares owned by the F.W. Spellissy Trust, (h) 500 ordinary shares owned by the Amy S. Campbell Family Trust, (i) 500 ordinary shares owned by the Fulk Trust and (j) 26,189 ordinary shares issuable pursuant to the Enstar Group Limited Deferred Compensation and Ordinary Share Plan for Non-Employee Directors.
- (7) Consists of 54,519 ordinary shares held directly by Ms. Gregory.
- (8) Consists of 14,823 ordinary shares held directly by Mr. Gerhardt and 407 restricted ordinary shares held directly by Mr. Gerhardt scheduled to vest on April 1, 2025.
- (9) Consists of 13,222 ordinary shares held directly by Mr. Brockman.
- (10) Consists of 9,493 ordinary shares issuable pursuant to the Enstar Group Limited Deferred Compensation Plan held by Mr. Carey solely for the benefit of Stone Point, of which Mr. Carey is a Managing Director. Mr. Carey disclaims beneficial ownership of these share units, except to the extent of his pecuniary interest therein, if any. Stone Point may be deemed an indirect beneficial owner of these ordinary shares. Does not include the ordinary shares held by the Trident V Funds described in footnote 1. Mr. Carey is a member of the investment committee and owner of one of the four general partners of both of Trident V GP (the general partner of Trident V) and Trident V Parallel GP (the general partner of Trident V Parallel). Mr. Carey is also a member and President of Stone Point and a shareholder and director of Trident V Professionals GP, which is the general partner of Trident V Professionals. Mr. Carey disclaims beneficial ownership of the shares held of record or beneficially by Stone Point, except to the extent of any pecuniary interest therein.
- (11) Consists of 484 ordinary shares held directly by Mr. Patel and 6,214 ordinary shares issuable to Mr. Patel pursuant to the Enstar Group Limited Deferred Compensation Plan.
- (12) Consists of 6,889 ordinary shares held directly by Mr. Alobaidat.
- (13) Consists of (a) 1,871 ordinary shares held directly by Mr. Becker, (b) 407 restricted ordinary shares held directly by Mr. Becker scheduled to vest on April 1, 2025 and (c) 3,800 ordinary shares issuable to Mr. Becker pursuant the Enstar Group Limited Deferred Compensation Plan. Mr. Becker also holds 1,000 Depositary Shares, each representing a 1/1000th interest in a 7% Perpetual Non-Cumulative Series E Preferred Share issued by the Company not reflected in the table above.
- (14) Consists of 2,193 ordinary shares issuable to Mr. Hendry pursuant the Enstar Group Limited Deferred Compensation Plan.
- (15) Consists of 2,144 ordinary shares held directly by Mr. Kirk.
- (16) Consists of 1,522 ordinary shares held directly by Ms. Cross and 407 restricted ordinary shares held directly by Ms. Cross scheduled to vest on April 1, 2025.
- (17) Consists of 1,610 ordinary shares held directly by Mr. Ni.
- (18) Consists of 1,020 ordinary shares held directly by Ms. Beesley and 407 restricted ordinary shares held directly by Ms. Beesley scheduled to vest on April 1, 2025.
- (19) Consists of 379 ordinary shares held directly by Mr. Winslow and 430 ordinary shares issuable pursuant to the Enstar Group Limited Deferred Compensation Plan.
- (20) See footnotes 4 through 19.

#### CERTAIN RELATIONSHIPS AND RELATED TRANSACTIONS

#### **Related Person Transaction Procedures**

From time to time, we have participated in transactions in which one or more of our directors, executive officers or large shareholders has an interest. These transactions, called related-party transactions, are described below. All related-party transactions require the approval of our Audit Committee (comprised entirely of independent directors), which reviews each transaction for fairness, business purpose, and reasonableness. Each transaction involving the Company and an affiliate entered into between January 1, 2023 and the date of this proxy statement was approved by our Audit Committee. Investment transactions with related parties are also subject to the review and approval of our Investment Committee.

In addition, our Board has adopted a Code of Conduct, which states that our directors, officers and employees must avoid engaging in any activity that might create a conflict of interest or a perception of a conflict of interest. The Code of Conduct requires these individuals to raise any proposed or actual transaction that they believe may create a conflict of interest for Audit Committee consideration and review. In any situation where an Audit Committee member could be perceived as having a potential conflict of interest, that member is expected to recuse himself or herself from the matter, and the non-interested members of the Audit Committee review the transaction. Our directors and executive officers are required to declare any interests or potential conflicts of interest annually, and update these declarations on an ongoing basis. Certain of our directors and executive officers have made personal commitments and investments in certain funds and entities in which we invest that are not related parties. In addition, such personal investments have been made in entities that are affiliates of, or otherwise related to, funds managed by or companies affiliated with Stone Point Capital LLC ("Stone Point"), including some of the those reflected in the disclosure below. A summary of all declared interests is provided to the Board regularly.

On an annual basis, each director and executive officer completes a Directors' and Officers' Questionnaire that requires disclosure of any transactions with the Company in which he or she, or any member of his or her immediate family, has a direct or indirect material interest. A summary of responses from the questionnaires is reported to the Audit Committee.

#### **Transactions Involving Related Persons**

#### **Stone Point and its Affiliates**

Investment funds managed by Stone Point own an aggregate of 1,451,196 of our Voting Ordinary Shares (which constitutes approximately 9.5% of our outstanding voting ordinary shares). James D. Carey, one of our directors, is the sole member of an entity that is one of four general partners of the entities serving as general partners for the Trident funds, is a member of the investment committees of such general partners, and is a member and Managing Director of Stone Point.

#### Investments

We have made various investments in funds and separate accounts managed by Stone Point or affiliates of Stone Point, and we have also made direct investments in entities affiliated with Stone Point. The table below summarizes our investments related to Stone Point and the fees we have paid to Stone Point and its affiliates in connection with such investments. Regarding these investments:

- Where we have made an investment in a fund, the manager of such fund generally charges certain fees to the fund, which are deducted from the net asset value.
- The aggregate fee amounts in respect of fund investments included in the table below are estimated using the fee provisions applicable to each fund pursuant to the relevant subscription documents. No cash payments were made in respect of these fee amounts.
- We are treated no less favorably than similarly situated investors in these funds, and fees charged pursuant to investments affiliated with Stone Point were on an arm's-length basis.

Investment	Carrying Va December	31, 2023	in mi	2023 Aggregate Fees Ilions of U.S. dolla	Outstanding Commitments as of December 31, 2023
Investments in Funds and Separate Accounts managed by Stone Point and its affiliates <sup>(1)</sup>	\$	1,033	\$	12	\$ 155
Direct Investment in Stone Point Credit Corporation <sup>(2)</sup>	\$	45	\$	1	\$ 12
Direct Investment in Mitchell TopCo Holdings <sup>(3)</sup>	\$	28		N/A	\$ _
Direct Investment in Evergreen Parent L.P. (4)	\$	181		N/A	\$ <u> </u>

- (1) Includes investments managed by Stone Point or one of the following entities in which funds managed by Stone Point have ownership interests: Eagle Point Credit Management LLC, SKY Harbor Capital Management, LLC, PRIMA Capital Advisors, LLC, Henderson Park Capital, and Marble Point Investments LP. Mr. Carey is a member of the board of managers of Eagle Point Credit Management LLC. Also includes investments managed by Sound Point Capital Management, L.P., in which Mr. Carey has an indirect minority ownership and for which he serves as a member of its board of managers.
- (2) Investment in Stone Point Credit Corporation, a business development company and affiliate of Stone Point.
- (3) Co-investment alongside an affiliate of Stone Point in Mitchell TopCo Holdings, the indirect parent company of Mitchell International ("Mitchell") and Genex Services ("Genex"). Also includes co-investment alongside an affiliate of Stone Point in Emperion Partners Holdings GP, LLC and Emperion Partners Holdings LP (together, "Emperion"), which together act as the holding company for the assets formerly associated with Mitchell's and Genex's independent medical examination businesses, effective as of March 31, 2024.
- (4) Direct investment alongside an affiliate of Stone Point in Evergreen Parent L.P., the parent company of AmTrust Financial Services, Inc.

In addition, on June 21, 2023, we agreed to invest \$50 million into SPC Opportunities Parallel Fund II, L.P., an entity which is managed by Stone Point.

#### **Third Party Administrators**

Funds managed by Stone Point hold the controlling interest in Mitchell and Genex, with certain co-investors, including the Company, holding minority interests in the entities. During 2023 and through February 23, 2024, we were invoiced an aggregate of \$2.3 million for services provided by Mitchell and Genex for medical treatment utilization review, medical bill review, durable medical equipment coverage and pharmacy benefit management services pursuant to third party administrator arrangements for primarily workers' compensation portfolios in run-off that we manage. \$1.5 million of this amount arises from pharmacy benefit management services provided by Mitchell, and the vast majority of amounts invoiced by Mitchell for these services represent the cost of providing prescription medication to our policyholders that we would otherwise pay directly. These invoices are processed for settlement by our third party administrators, whose periodic reporting to us reflects payments actually approved and processed through claims files as loss adjustment expenses. Stone Point has no influence over our dealings with these third party administrators and these arrangements are on an arms' length basis.

#### **StarStone**

On December 20, 2023, Kenmare Holdings Ltd. ("Kenmare"), our wholly owned subsidiary, entered into a purchase agreement with Trident V, L.P., Trident V Parallel Fund, L.P. and Trident V Professionals Fund, L.P., (the "Trident V Funds"), funds managed by Stone Point, and Dowling Capital Partners I, L.P. and Capital City Partners, LLC (collectively, the "Dowling Funds"), pursuant to which Kenmare agreed to acquire all of the remaining common shares of StarStone Specialty Holdings Limited, the holding company of the StarStone group of companies ("StarStone") that were not already owned by Kenmare.

In the transaction, Kenmare acquired the 41% interest in StarStone previously held by the Trident V Funds and the Dowling Funds, resulting in whole ownership of StarStone. Total consideration paid by Kenmare in the transaction was \$182.3 million, which pursuant to the agreement comprised a cash payment of \$119 million and Kenmare's 13.5% interest in Northshore Holdings Limited, the parent company of Atrium Underwriting Group Limited and its subsidiaries (collectively, "Northshore"). The cash payment made by Kenmare reflected the offset of certain amounts owed to it by the Trident V Funds and the Dowling Funds as set forth in the Agreement. Following the completion of the transaction, the Company no longer has a direct or indirect ownership interest in Northshore.

Proxy Statement Corporate Executive Audit Matters Summary Governance Compensation Audit Matters Relationships and Related Party Transactions Other Matters

#### **Monument Re**

As of December 31, 2023, we own 20.0% of the common shares of Monument Re and 13.7% of its preferred shares. As of December 31, 2023, a fund managed by Stone Point owns 11.2% of Monument Re's preferred shares.

In November 2022, we closed a transaction with Monument Re to novate our reinsurance closed block of life annuity policies written by Enhanzed Re. We settled the life liabilities and the related assets at carrying value in return for cash consideration as of the closing date. A portion of the net gain on novation, equal to \$49 million, was subject to deferral to account for our existing ownership interest in Monument Re. The final impact of the novation was reflected in our first quarter 2023 results, as we report the results of Enhanzed Re on a one quarter reporting lag. We have accounted for our investment in the common and preferred shares of Monument Re as an equity method investment.

#### **Share Repurchases**

In March 2023, we repurchased 1,597,712 of our non-voting ordinary shares held by Canada Pension Plan Investment Board, a Canadian federal Crown corporation ("CPP Investments") for an aggregate of \$341 million, representing a price per share of \$213.13 and a 5% discount to the trailing 10-day volume weighted average price of our voting ordinary shares as of the close of business on March 22, 2023. The repurchased shares comprised all of our outstanding Series C and Series E non-voting ordinary shares.

On November 7, 2023, we entered into a purchase agreement with CPP Investments and Canada Epsilon Ontario Limited Partnership, an Ontario limited Partnership ("CPPIB LP"), pursuant to which the Company agreed to repurchase 50,000 voting ordinary shares from CPP Investments and 741,735 voting ordinary shares from CPPIB LP for an aggregate price of \$179.9 million. The transaction was priced at \$227.18 per share, representing a 5% discount to the 10-day volume weighted average price of our voting ordinary shares on the NASDAQ stock market as of November 3, 2023. We funded the repurchase using cash on hand. Following the share repurchase, CPP Investments held a 4.3% interest in the Company. In addition, CPP Investments had a contractual right to appoint a director representative to our Board, which right was extinguished following the completion of its sale of voting ordinary shares back to us and its sale of additional voting ordinary shares to certain third parties.

Additionally, on November 7, 2023, we entered into a purchase agreement with Trident Public Equity LP ("Trident Public Equity"), an affiliate of Stone Point, pursuant to which we agreed to repurchase 50,000 voting ordinary shares held by Trident Public Equity for a price of \$11.4 million. The transaction was priced at \$227.18 per share, representing a 5% discount to the 10-day volume weighted average price of our voting ordinary shares on the NASDAQ stock market as of November 3, 2023. We funded the repurchase using cash on hand.

#### **Other Investment Management Fees**

The Vanguard Group ("Vanguard") and BlackRock, Inc. ("BlackRock"), together with each of their affiliates, collectively owned 8.5% and 6.3% of our voting ordinary shares as of December 31, 2023, respectively. We have made investments in exchange traded funds ("ETFs") managed by Vanguard and BlackRock. As of December 31, 2023, the market value of our investments in ETFs managed by Vanguard and BlackRock was \$2.5 million and \$41.4 million, respectively. Our investments in the Vanguard and BlackRock ETFs are each subject to an expense ratio of 0.1%. Expenses accrued pursuant to the expense ratio are deducted from the net asset value of our investments in the ETFs. The expense ratios we pay on the Vanguard and BlackRock ETFs are standard competitive rates. We are treated no more or less favorably than similarly situated investors in these ETFs, and fees charged pursuant to investments affiliated with Vanguard and BlackRock were on an arm's-length basis.

Wellington Management Group LLP and certain of its affiliates ("Wellington") collectively owned 3.1% of our voting ordinary shares as of December 31, 2023. However, during a portion of 2023, Wellington held greater than 5% of our voting ordinary shares outstanding. As of December 31, 2023, the market value of our investments in a separate account managed by Wellington was \$3.1 billion, and we incurred fees of \$1.6 million in respect of such investments during the year ended December 31, 2023.

Proxy Statement Corporate Executive Audit Matters Summary Governance Compensation Audit Matters Relationships and Related Party Transactions Other Matters

#### **Saracens Group**

An entity controlled by Dominic Silvester owns a controlling stake in Saracens Limited, a U.K. professional sports organization for rugby and netball ("Saracens"). Paul O'Shea is a minority shareholder in the entity, and both serve as non-employee directors of Saracens. In March 2022, we entered into a three-year sponsorship agreement with Saracens Women's (rugby) and Saracens Mavericks (woman's netball), to sponsor and promote women's sports, gender equality and community outreach as a part of our ESG program. We committed to pay Saracens up to £115,000 per year (approximately \$156,400) plus VAT, and in return we receive certain marketing and other rights and will support them in their community outreach efforts. The sponsorship opportunity was entered into on an arms-length basis. In addition to our three-year sponsorship, in May 2023 we purchased six corporate hospitality tickets from Saracens for the cost of £78,000 (approximately \$106,800) plus VAT, for the purpose of corporate entertaining. The tickets were purchased at prices available to the public at agreed rates.

#### Family Relationships

Alex O'Shea, the son of Paul O'Shea, is employed by Enstar as VP, Mergers & Acquisitions. Alex O'Shea's aggregate compensation in 2023 (including salary, bonus, and long term incentive awards at grant date fair value) was \$279,911. Compensation for Alex O'Shea was established in accordance with Enstar's employment and compensation practices applicable to employees with equivalent qualifications, experience and responsibilities. He is also eligible to participate in Enstar's employee benefit programs on the same basis as other eligible employees. Paul O'Shea has been recused from all related compensation decisions.

On December 21, 2023, our subsidiary Cavello Bay Reinsurance Limited renewed its \$25 million investment into a reinsurance sidecar, Outrigger Re Ltd., which is sponsored by Ark Insurance Holdings ("Ark"). Chris Silvester, the brother of Dominic Silvester, is employed by Ark as Head of Global Property and is a member of the Property Casualty Underwriting Leadership team.

#### Indemnification of Directors and Officers; Director Indemnity Agreements

We have Indemnification Agreements with each of our directors. Each Indemnification Agreement provides, among other things, that we will, to the extent permitted by applicable law, indemnify and hold harmless each indemnitee if, by reason of such indemnitee's status as a director or officer of the Company, such indemnitee was, is or is threatened to be made a party or participant in any threatened, pending or completed proceeding, whether of a civil, criminal, administrative, regulatory or investigative nature, against all judgments, fines, penalties, excise taxes, interest and amounts paid in settlement and incurred by such indemnitee in connection with such proceeding. In addition, each of the Indemnification Agreements provides for the advancement of expenses incurred by the indemnitee in connection with any proceeding covered by the agreement, subject to certain exceptions. None of the Indemnification Agreements precludes any other rights to indemnification or advancement of expenses to which the indemnitee may be entitled, including but not limited to, any rights arising under our governing documents, or any other agreement, any vote of our shareholders or any applicable law.

Our executive officers' employment agreements provide them with indemnification protection to the fullest extent permitted by applicable law in the jurisdictions in which they are employed.

Proxy Statement Corporate Executive Audit Matters Certain Relationships and Related Party Transactions Other Matters

## Other Matters

Questions and Answers 106

Proxy Statement Corporate Executive Summary Governance Compensation Audit Matters Certain Relationships and Related Party Transactions Other Matters

#### **QUESTIONS AND ANSWERS**

#### 1. Why am I receiving these proxy materials?

We have made these proxy materials available to you on the internet or, in some cases, have delivered printed copies of these proxy materials to you by mail in connection with the solicitation of proxies by the Board of Directors (the "Board") of Enstar Group Limited (the "Company") for use at the 2024 Annual General Meeting of Shareholders of the Company to be held on Thursday, June 6, 2024 at 9:00 a.m. Atlantic time. This year's Annual General Meeting will again be held via the internet and will be a completely virtual meeting hosted by members of our management team in Bermuda. These proxy materials are first being sent or given to shareholders on April 26, 2024. You are invited to attend the virtual Annual General Meeting and are requested to vote on the proposals described in this proxy statement.

## 2. Why did I receive a one-page notice in the mail regarding the internet availability of proxy materials instead of a full set of proxy materials?

Pursuant to rules adopted by the Securities and Exchange Commission (the "SEC"), we have elected to provide access to our proxy materials via the internet. Accordingly, we are sending a Notice of Internet Availability of Proxy Materials (the "Notice") to our shareholders. All shareholders will have the ability to access the proxy materials on the website referred to in the Notice or request to receive a printed set of the proxy materials. Instructions on how to access the proxy materials over the internet or to request a printed copy are included in the Notice. In addition, shareholders may request proxy materials in printed form by mail or electronically by email on an ongoing basis.

We believe that providing access to our proxy materials via the internet will expedite shareholders' receipt of materials, while lowering costs and reducing the environmental impact of our Annual General Meeting because we will print and mail fewer full sets of materials.

#### 3. What is included in these proxy materials?

These "proxy materials" include this proxy statement, our Annual Report to Shareholders for the year ended December 31, 2023 and, if you received printed copies of the proxy materials by mail, the proxy card. We have included the Annual Report for informational purposes and not as a means of soliciting your proxy.

#### 4. What is "householding"?

Some banks, brokers and other nominee record holders may be participating in the practice of "householding" proxy statements and annual reports. This means that only one copy of the Notice and, if applicable, the proxy materials may have been sent to multiple shareholders in your household. We will promptly deliver a separate copy of the Notice and, if applicable, the proxy materials to you if you request them by calling or writing to Investor Relations at Enstar Group Limited, P.O. Box HM 2267, A.S. Cooper Building, 4th Floor, 26 Reid Street, Hamilton, HM 11, Bermuda (Telephone: (441) 292-3645). If you want to receive separate copies of the Notice and, if applicable, the proxy materials in the future, or if you are receiving multiple copies and would like to receive only one copy for your household, you should contact your bank, broker or other nominee record holder, or you may contact the Company at the above address or phone number.

## 5. What matters are being voted on at the Annual General Meeting and what are the Board's voting recommendations?

Shareholders will vote on the following proposals at the Annual General Meeting:

Proposal		Board of Directors' Vote Recommendation	Page References
1	Election of twelve directors nominated by our Board to hold office until 2025	FOR each director nominee	Further information beginning on page 2
2	Advisory vote to approve executive compensation	FOR the proposal	Further information beginning on page <u>42</u>
3	Ratification of the appointment of PricewaterhouseCoopers LLP as our independent registered public accounting firm for 2024 and authorization for the Board, acting through the Audit Committee, to approve the fees for the independent registered public accounting firm	FOR the proposal	Further information beginning on page 94

#### 6. What happens if additional matters are presented at the Annual General Meeting?

We know of no specific matter to be brought before the meeting that is not referred to in this proxy statement. If any other matter properly comes before the meeting, including any shareholder proposal properly made, the proxy holders will vote the proxies in accordance with their best judgment on such matter.

#### 7. How can I get electronic access to the proxy materials?

The Notice includes instructions regarding how to (i) view on the internet our proxy materials for the Annual General Meeting and (ii) instruct us to send future proxy materials to you by email. Our proxy materials are also available on our website under "Annual General Meeting Materials" at <a href="https://investor.enstargroup.com/annual-reports">https://investor.enstargroup.com/annual-reports</a>.

Choosing to receive future proxy materials by email will save us the cost of printing and mailing documents to you. If you choose to receive future proxy materials by email, you will receive an email message next year with instructions containing a link to those materials and a link to the proxy voting website. Your election to receive proxy materials by email will remain in effect until you terminate it.

#### 8. Who may vote at the Annual General Meeting?

Only holders of record of our voting ordinary shares as of the close of business on April 8, 2024 (the "record date") are entitled to notice of and to attend and vote at the Annual General Meeting. As of the record date, there were 15,221,164 ordinary shares issued and outstanding and entitled to vote at the Annual General Meeting, which number includes 2,035 unvested restricted shares. Except as set forth in our bye-laws, each ordinary share entitles the holder thereof to one vote.

## 9. What is the difference between a shareholder of record and a beneficial owner of shares held in street name?

Shareholder of Record: If your shares are represented by certificates or book entries in your name so that you appear as a shareholder on the records of American Stock Transfer & Trust Company, our stock transfer agent, you are considered the shareholder of record with respect to those shares, and the Notice or, in some cases, the proxy

materials, were sent directly to you. If you request printed copies of the proxy materials, you will also receive a proxy card.

Beneficial Owner of Shares Held in Street Name: If your shares are held in an account at a brokerage firm, bank, broker-dealer or other similar institution, then you are the beneficial owner of shares held in street name and the Notice was forwarded to you by that institution. The institution holding your account is considered the shareholder of record for purposes of voting at the Annual General Meeting. As a beneficial owner, you have the right to instruct that institution on how to vote the shares held in your account.

#### 10. What do I do if I received more than one Notice or proxy card?

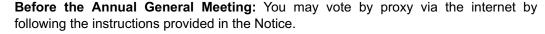
If you receive more than one Notice or proxy card because you have multiple accounts, you should provide voting instructions for all accounts referenced to be sure all of your shares are voted.

#### 11. How do I vote?

We hope that you will be able to attend the virtual Annual General Meeting. Whether or not you expect to attend the Annual General Meeting, we urge you to vote your shares at your earliest convenience by one of the methods described below, so that your shares will be represented.

Shareholders of record can vote any one of these ways:

**VIA THE INTERNET** 





At the Annual General Meeting: You may vote your shares electronically during the meeting by visiting <a href="https://www.virtualshareholdermeeting.com/ESGR2024">www.virtualshareholdermeeting.com/ESGR2024</a>. To enter the meeting, holders will need the control number that is printed in the box marked by the arrow on the Notice. We recommend logging in at least 15 minutes before the meeting to ensure you are logged in when the meeting starts.

**BY MAIL** 



If you received printed copies of the proxy materials, you may vote by proxy by filling out the proxy card and sending it back in the envelope provided.

BY TELEPHONE



You may vote by proxy by calling the telephone number found on the internet voting site or on the proxy card, if you received a printed copy of the proxy materials.

If you own shares in street name, you will receive instructions from the holder of record that you must follow in order for your shares to be voted. Internet and/or telephone voting also will be offered to shareholders owning shares through most banks and brokers. If you own shares in street name and you wish to attend and/or vote your shares at the virtual Annual General Meeting, you must (i) obtain a legal proxy from the institution that holds your shares, (ii) obtain your control number so that you may access the webcast and (iii) attend the Annual General Meeting, or permit a personal representative with the legal proxy, to vote at the virtual Annual General Meeting. You should contact your bank or brokerage account representative to learn how to obtain a legal proxy.

#### 12. What is the voting deadline if voting by internet or telephone?

If you vote by internet (before the Annual General Meeting) or by telephone, you must transmit your vote by 11:59 p.m. Eastern time on June 5, 2024.

#### 13. Why a virtual meeting?

Hosting a virtual meeting enables increased shareholder attendance and participation since shareholders can participate from any location around the world. The virtual meeting will provide shareholders with the same rights as a physical meeting.

#### 14. How can I attend and participate in the virtual Annual General Meeting?

You may attend the virtual Annual General Meeting if you were an Enstar shareholder of record as of the close of business on April 8, 2024 or you hold a valid proxy for the Annual General Meeting. You may attend the meeting by accessing the webcast of the Annual General Meeting, where you will be able to listen to the meeting live, submit questions, and vote online. To do so, you will need to visit <a href="https://www.virtualshareholdermeeting.com/ESGR2024">www.virtualshareholdermeeting.com/ESGR2024</a> and use your control number provided in the proxy materials to gain access to the website. If your shares are held in street name, you should follow the directions set forth above in the "How do I vote?" section. If you do not have your control number, you will not be able to join the Annual General Meeting, vote at the Annual General Meeting, or ask questions or access the list of shareholders as of the record date at the Annual General Meeting. If you attend the virtual Annual General Meeting by participating in the webcast, you will also be able to cast your vote, or revoke a previous vote, during the Annual General Meeting. The meeting webcast will begin promptly at 9:00 a.m. Atlantic time (8:00 a.m. Eastern time). We encourage you to access the meeting prior to the start time. Online check-in will begin at 8:45 a.m. Atlantic time (7:45 a.m. Eastern time), and you should allow ample time for the check-in procedures.

#### 15. Can I ask questions at the Annual General Meeting?

Yes, shareholders of record as of the record date will be able to ask questions by joining the virtual Annual General Meeting and typing their question in the box in the Annual General Meeting portal. To help ensure that we have a productive and efficient meeting, and in fairness to all those in attendance, shareholders will also find posted our rules of conduct for the Annual General Meeting when logging in prior to the start of the meeting. In accordance with the rules of conduct, we ask that shareholders limit their remarks to one brief question or comment that is relevant to the Annual General Meeting or our business and that such remarks are respectful of fellow shareholders and meeting participants. Questions may be grouped by topic by management with a representative question read aloud and answered. In addition, questions may be deemed to be out of order if they are, among other things, irrelevant to our business, repetitious of statements already made, or in furtherance of the speaker's own personal, political or business interests. Questions will be addressed in the Q&A portion of the Annual General Meeting.

## 16. What if I need technical assistance accessing or participating in the Annual General Meeting?

If you encounter any difficulties accessing the Annual General Meeting during the check-in or meeting time, please call the technical support number that will be posted on the Annual General Meeting login page.

#### 17. What is the quorum requirement for the Annual General Meeting?

Two or more shareholders present in person or by proxy and entitled to vote at least a majority of the shares entitled to vote at the meeting constitute a quorum for the transaction of business at the meeting. Abstentions and broker non-votes will be included in determining the presence of a quorum at the meeting. A broker non-vote occurs when a broker, bank or other nominee does not have discretionary voting power for a particular proposal and has not received voting instructions from the beneficial owner for that proposal and, as a result, the institution that holds the shares is prohibited from voting those shares. Shares that are properly voted on the internet or by telephone or for which proxy cards are properly executed and returned, but lacking voting directions, will be counted toward the presence of a quorum. Virtual attendance at the Annual General Meeting also constitutes presence in person for purposes of a quorum.

#### 18. How are proxies voted?

Shares that are properly voted on the internet or by telephone or for which proxy cards are properly executed and returned will be voted at the Annual General Meeting in accordance with the directions given or, in the absence of

directions, in accordance with the Board's recommendations as set forth in "What are the Board's voting recommendations?" above. If any other business is brought before the meeting, proxies will be voted, to the extent permitted by applicable law, in accordance with the judgment of the persons voting the proxies.

The manner in which your shares may be voted depends on how your shares are held. If you own shares of record, you may vote by proxy, meaning you authorize individuals named on the proxy to vote your shares. If you do not vote by proxy or in person at the Annual General Meeting, your shares will not be voted. If you own shares in street name, you may instruct the institution holding your shares on how to vote your shares. If you do not provide voting instructions, the institution may nevertheless vote your shares on your behalf with respect to the ratification of the appointment of PricewaterhouseCoopers LLP as the Company's independent registered public accounting firm for 2024, but not on any other matters being considered at the meeting.

#### 19. What are the voting requirements to approve each of the proposals?

	Proposal	Voting Requirements	Effect of Abstentions	Broker Discretionary Voting Allowed?	Effect of Broker Non-Votes
1	Election of twelve directors nominated by our Board to hold office until 2025	Affirmative Vote of Majority of Votes Cast	No effect on outcome	No	No effect on outcome
2	Advisory vote to approve executive compensation	Affirmative Vote of Majority of Votes Cast (to be approved on an advisory basis)	No effect on outcome	No	No effect on outcome
3	Ratification of the appointment of PricewaterhouseCoopers LLP as our independent registered public accounting firm for 2024 and authorization for the Board, acting through the Audit Committee, to approve the fees for the independent registered public accounting firm	Affirmative Vote of Majority of Votes Cast	No effect on outcome	Yes	Not applicable

Each of the proposals to be voted on at the meeting is adopted by a majority of votes cast (as indicated in the table above), which means that a proposal must receive more votes "for" than votes "against" to be adopted. For the director election in Proposal 1, each nominee must receive more votes "for" than votes "against" to have a seat on the Board. Abstentions and broker non-votes are not considered votes for the purposes of any of the above listed proposals, and therefore have no effect on the election of the director nominees or the adoption of any of the other proposals.

#### 20. Can I change my vote after I have voted?

You may revoke your proxy and change your vote at any time before the final vote at the Annual General Meeting. You may vote again on a later date (before the Annual General Meeting) via the internet or by telephone (in which case only your latest internet or telephone proxy submitted prior to 11:59 p.m. Eastern time on June 5, 2024 will be counted), by filling out and returning a new proxy card bearing a later date, or by attending the Annual General Meeting and voting during the webcast. However, your attendance at the Annual General Meeting will not automatically revoke your proxy unless you vote again at the Annual General Meeting or specifically request that your prior proxy be revoked by delivering a written notice of revocation prior to the Annual General Meeting to our Corporate Secretary at the mailing address of our principal executive office: Enstar Group Limited, P.O. Box HM 2267, A.S. Cooper Building, 4th Floor, 26 Reid Street, Hamilton, HM 11, Bermuda.

#### 21. Who is paying for the cost of this proxy solicitation?

We will bear the cost of preparing and soliciting proxies, including the reasonable charges and expenses of brokerage firms or other nominees for forwarding proxy materials to the beneficial owners of our ordinary shares. In

Proxy Statement Corporate Executive Audit Matters Certain Relationships and Related Party Transactions

addition to solicitation by mail, certain of our directors, officers and employees may solicit proxies personally or by telephone or other electronic means without extra compensation, other than reimbursement for actual expenses incurred in connection with the solicitation.

#### 22. Where can I receive more information about the Company?

We file reports and other information with the SEC. This information is available on the Company's website at <a href="https://www.sec.gov">https://www.sec.gov</a>. You may also contact the SEC at 1-800-SEC-0330. The charters of our Audit; Human Resources and Compensation; Nominating and Governance; Risk; Investment; and Executive Committees, as well as the Company's Corporate Governance Guidelines, Code of Conduct, Insider Trading Policy, Share Ownership Guidelines, and Board of Directors Diversity Policy are available on the corporate governance page of our website at <a href="https://www.enstargroup.com/corporate-governance">https://www.enstargroup.com/corporate-governance</a>.

We will furnish, without charge to any shareholder, a copy of any exhibit to our Annual Report on Form 10-K for the year ended December 31, 2023 upon written request to Investor Relations, c/o Enstar Group Limited, P.O. Box HM 2267, A.S. Cooper Building, 4th Floor, 26 Reid Street, Hamilton, HM 11, Bermuda.

#### 23. How do I submit a shareholder proposal for the 2025 Annual General Meeting?

Shareholder proposals intended for inclusion in the proxy statement for the 2025 annual general meeting of shareholders pursuant to Rule 14a-8 under the Exchange Act should be sent to our Corporate Secretary at Enstar Group Limited, P.O. Box HM 2267, A.S. Cooper Building, 4th Floor, 26 Reid Street, Hamilton, HM 11, Bermuda and must be received by December 27, 2024 and otherwise comply with the requirements of Rule 14a-8 in order to be considered for inclusion in the 2025 proxy materials. If the date of next year's annual general meeting is moved more than 30 days before or after the anniversary date of this year's annual general meeting, the deadline for inclusion of proposals in our proxy materials is instead a reasonable time before we begin to print and mail our proxy materials. If the December 27, 2024 deadline is missed, a shareholder proposal may still be submitted for consideration at the 2025 annual general meeting of shareholders if it is received no later than March 12, 2025, although it will not be included in the proxy statement. If a shareholder's proposal is not timely received, then the proxies designated by our Board for the 2025 annual general meeting of shareholders may vote in their discretion on any such proposal the ordinary shares for which they have been appointed proxies without mention of such matter in the proxy materials for such meeting.

In addition to satisfying the foregoing requirements, to comply with the universal proxy rules, shareholders who intend to solicit proxies in support of director nominees other than the Company's director nominees must provide notice that sets forth the information required by Rule 14a-19 under the Exchange Act no later than April 7, 2025.

**Other Matters** 

#### Appendix A

#### **Non-GAAP Financial Measures**

In addition to our key financial measures presented in accordance with GAAP, we present other non-GAAP financial measures that we use to manage our business, compare our performance against prior periods and against our peers, and as performance measures in our incentive compensation program.

These non-GAAP financial measures provide an additional view of our operational performance over the long-term and provide the opportunity to analyze our results in a way that is more aligned with the manner in which our management measures our underlying performance.

The presentation of these non-GAAP financial measures, which may be defined and calculated differently by other companies, is used to enhance the understanding of certain aspects of our financial performance. It is not meant to be considered in isolation, superior to, or as a substitute for the directly comparable financial measures prepared in accordance with GAAP.

Some of the adjustments reflected in our non-GAAP measures are recurring items, such as the exclusion of adjustments to net realized and unrealized (gains)/losses on fixed maturities recognized in our statements of operations, the fair value of certain of our loss reserve liabilities for which we have elected the fair value option, and the amortization of fair value adjustments.

Management makes these adjustments in assessing our performance so that the changes in fair value due to interest rate movements, which are applied to some but not all of our assets and liabilities as a result of preexisting accounting elections, do not impair comparability across reporting periods.

It is important for the readers of our periodic filings to understand that these items will recur from period to period.

However, we exclude these items for the purpose of presenting a comparable view across reporting periods of the impact of our underlying claims management and investments without the effect of interest rate fluctuations on assets that we anticipate to hold to maturity and non-cash changes to the fair value of our reserves.

Similarly, our non-GAAP measures reflect the exclusion of certain items that we deem to be nonrecurring, unusual or infrequent when the nature of the charge or gain is such that it is not reasonably likely that such item may recur within two years, nor was there a similar charge or gain in the preceding two years. This includes adjustments related to bargain purchase gains on acquisitions of businesses, net gains or losses on sales of subsidiaries, net assets of held for sale or disposed subsidiaries classified as discontinued operations, and other items that we separately disclose.

The following table presents more information on each non-GAAP measure. The results and GAAP reconciliations for these measures are set forth further below.

Non-GAAP Measure	Definition	Purpose of Non-GAAP Measure over GAAP Measure
Fully diluted book value per ordinary share	Total Enstar ordinary shareholders' equity  Divided by  Number of ordinary shares outstanding, adjusted for: -the ultimate effect of any dilutive securities on the number of ordinary shares outstanding	Increases the number of ordinary shares to reflect the exercise of equity awards granted but not yet vested as, over the long term, this presents both management and investors with a more economically accurate measure of the realizable value of shareholder returns by factoring in the impact of share dilution.  We use this non-GAAP measure in our incentive compensation program.
Adjusted return on equity (%)	Adjusted operating income (loss) attributable to Enstar ordinary shareholders divided by adjusted opening Enstar ordinary shareholders' equity	Calculating the operating income (loss) as a percentage of our adjusted opening Enstar ordinary shareholders' equity provides a more consistent measure of the performance of our business by enabling comparison between the financial periods presented.  We eliminate the impact of net realized and unrealized (gains) losses on fixed maturities and funds-held directly managed and the change in fair value of insurance contracts for which we have elected the fair value option, as:
Adjusted operating income (loss) attributable to Enstar ordinary shareholders (numerator)	Net income (loss) attributable to Enstar ordinary shareholders, adjusted for: -net realized and unrealized (gains) losses on fixed maturities and funds held-directly managed, -change in fair value of insurance contracts for which we have elected the fair value option (1), -amortization of fair value adjustments, -net gain/loss on purchase and sales of subsidiaries (if any), -net income from discontinued operations (if any), -tax effects of adjustments, and -adjustments attributable to noncontrolling interests	<ul> <li>we typically hold most of our fixed maturities until the earlier of maturity or the time that they are used to fund any settlement of related liabilities which are generally recorded at cost; and</li> <li>removing the fair value option improves comparability since there are limited acquisition years for which we elected the fair value option.</li> <li>Therefore, we believe that excluding their impact on our earnings improves comparability of our core operational performance across periods.</li> <li>We include fair value adjustments as non-GAAP adjustments to the adjusted operating income (loss) attributable to Enstar ordinary shareholders as they are</li> </ul>
Adjusted opening Enstar ordinary shareholders' equity (denominator)	Opening Enstar ordinary shareholders' equity, less: -net unrealized gains (losses) on fixed maturities and funds held-directly managed, -fair value of insurance contracts for which we have elected the fair value option <sup>(1)</sup> , -fair value adjustments, and -net assets of held for sale or disposed subsidiaries classified as discontinued operations (if any)	non-cash charges that are not reflective of the impact of our claims management strategies on our loss portfolios.  We eliminate the net gain (loss) on the purchase and sales of subsidiaries and net income from discontinued operations, as these items are not indicative of our ongoing operations.  We use this non-GAAP measure in our incentive compensation program.

<sup>(1)</sup> Comprises the discount rate and risk margin components.

#### **Reconciliation of GAAP to Non-GAAP Measures**

The table below presents a reconciliation of BVPS to FDBVPS\* as of December 31, 2023, 2022 and 2021:

	2023			2022			2021		
	Equity (1)	Ordinary Shares	Per Share Amount	Equity	Ordinary Shares	Per Share Amount	Equity (1)	Ordinary Shares	Per Share Amount
		(in millions of U.S. dollars, except share and per sh						ita)	
Book value per ordinary share	\$ 5,025	14,631,055	\$ 343.45	\$ 4,464	17,022,420	\$ 262.24	\$ 5,813	17,657,944	\$ 329.20
Non-GAAP adjustment:									
Share-based compensation plans		292,190			218,171			315,205	
Fully diluted book value per ordinary share*	\$ 5,025	14,923,245	\$ 336.72	\$ 4,464	17,240,591	\$ 258.92	\$ 5,813	17,973,149	\$ 323.43

<sup>(1)</sup> Equity comprises Enstar ordinary shareholders' equity, which is calculated as Enstar shareholders' equity less preferred shares (\$510 million), prior to any non-GAAP adjustments.

The table below presents a reconciliation of ROE to Adjusted ROE\* for the years ended December 31, 2023, 2022 and 2021:

	2023			2022			2021		
	Net income (loss) <sup>(1)</sup>	Opening equity	(Adj) ROE	Net (loss) income	Opening equity <sup>(1)</sup>	(Adj) ROE	Net income (loss) <sup>(1)</sup>	Opening equity <sup>(1)</sup>	(Adj) ROE
				(in millio	ns of U.S. d	lollars)			
Net income (loss)/Opening equity/ROE	\$ 1,082	\$ 4,464	24.2 %	\$ (906)	\$ 5,813	(15.6)%	\$ 502	\$ 6,326	7.9 %
Non-GAAP adjustments for loss (gains):									
Net realized losses (gains) on fixed maturities, AFS (3) / Net unrealized losses (gains) on fixed maturities, AFS (4)	65	647		111	36		4	(82)	
Net unrealized (gains) losses on fixed maturities, trading <sup>(3)</sup> / Net unrealized losses (gains) on fixed maturities, trading <sup>(4)</sup>	(84)	400		503	(134)		144	(384)	
Net unrealized (gains) losses on funds held - directly managed <sup>(3)</sup> / Net unrealized losses (gains) on funds held - directly managed <sup>(4)</sup>	(47)	780		567	9		62	(94)	
Change in fair value of insurance contracts for which we have elected the fair value option / Fair value of insurance contracts for which we have elected the fair value option (5)	78	(294)		(200)	(107)		(75)	(33)	
Amortization of fair value adjustments / Fair value adjustments	17	(124)		(18)	(106)		16	(128)	
Net gain on purchase and sales of subsidiaries	_	_		_	_		(73)	_	
Tax effects of adjustments (6)	(7)	_		(7)	_		(21)	_	
Adjustments attributable to noncontrolling interests (7)	(2)			(111)			6		
Adjusted net income (loss)/Adjusted opening equity/Adjusted ROE*	\$ 1,102	\$ 5,873	18.8 %	\$ (61)	\$ 5,511	(1.1)%	\$ 565	\$ 5,605	10.1 %

<sup>(1)</sup> Net income (loss) comprises net income (loss) attributable to Enstar ordinary shareholders, prior to any non-GAAP adjustments. Opening equity comprises Enstar ordinary shareholders' equity, which is calculated as opening Enstar shareholders' equity less preferred shares (\$510 million), prior to any non-GAAP adjustments.

<sup>(2)</sup> Enstar ordinary shareholders' equity as of December 31, 2022 has been retrospectively adjusted by \$273 million for the impact of adopting ASU 2018-12.

<sup>\*</sup>Non-GAAP measure.

<sup>(2)</sup> Enstar ordinary shareholders' equity as of December 31, 2022 has been retrospectively adjusted by \$273 million for the impact of adopting ASU 2018-12.

<sup>(3)</sup> Net realized gains (losses) on fixed maturities, AFS and funds held - directly managed are included in net realized gains (losses) in our consolidated statements of operations. Net unrealized gains (losses) on fixed maturities, trading and funds held - directly managed are included in net unrealized gains (losses) in our consolidated statements of operations.

The table below shows the impact of certain modifications made by Enstar's Human Resources and Compensation Committee to the reported Adjusted ROE\* in assessing the achievement of the Adjusted ROE\* performance metric for the year ended December 31, 2023:

	2023				
	Net income (loss)	Opening equity	(Adj) ROE		
	(in	millions of U.S. dollars	s)		
Adjusted net income (loss)/Adjusted opening equity/Adjusted ROE*	\$ 1,102	\$ 5,873	18.8 %		
Adjustment for share repurchases		(283)			
Adjustment for impact of adoption of Bermuda Economic Transition Adjustment	(205)				
Adjusted net income (loss)/Adjusted opening equity/Adjusted ROE* for Assessing Financial Performance Levels	\$ 897	\$ 5,590	16.0 <u>%</u>		

<sup>(1)</sup> Net income (loss) comprises net income (loss) attributable to Enstar ordinary shareholders, prior to any non-GAAP adjustments. Opening equity comprises Enstar ordinary shareholders' equity, which is calculated as opening Enstar shareholders' equity less preferred shares (\$510 million), prior to any non-GAAP adjustments.

<sup>(4)</sup> Our fixed maturities are held directly on our balance sheet and also within the "Funds held" balance.

<sup>(5)</sup> Comprises the discount rate and risk margin components.

<sup>(6)</sup> Represents an aggregation of the tax expense or benefit associated with the specific country to which the pre-tax adjustment relates, calculated at the applicable jurisdictional tax rate.

<sup>(7)</sup> Represents the impact of the adjustments on the net income (loss) attributable to noncontrolling interest associated with the specific subsidiaries to which the adjustments relate.

<sup>\*</sup>Non-GAAP measure.

<sup>\*</sup>Non-GAAP measure.



